



aerospace
climate control
electromechanical
filtration
fluid & gas handling
hydraulics
pneumatics
process control
sealing & shielding





Air FiltrationProducts and Custom Solutions





Table of Contents

ECO® Series	3-12
Ember Separator	13
Pamic Series	14-17
Dynacell® Series	18-20
AFSF Series	21
AFCS Series	22
AFAP Series	23
AFHP Series	24
AFUP Series	25
EA Series Replacement Filters	26
EACP Series	27
EAVLR Series	28-29
EAF Series	30-31
Marine Air Filter/Silencers	32
Air Filter Replacements	33
Air Filter Cleaning Kit	33
Cabin Air Filters	34
Air Inlet Fittings and Clamps	34
Filter Service Indicator	34
TireSaver	35











The ECO-SE is designed for small engine applications. It also has two unique features. First, it has a urethane outlet tube which allows the filter to be mounted directly to a metal tube or turbo without an additional rubber connection. Second, the standard unit is a straightthrough air filter, air goes in one end and out the other. Intake adapters are available if you would like to remotely locate the intake. The side inlet version offers additional mounting flexibility.

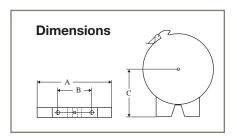
ECO-SE (Small Engine Applications)



Specifications

					Dimen	sions					Air F	low	Wei	ight
Part No.	V	neter) A		ngth) 3		tlet)	(In	let))	E		cfm	m³/min	lbs	kg
	in.	cm	in.	cm	in.	cm	in.	cm	in.	cm				
ECO-SE Straight-	Through													
114500001	6.8	17.3	14.2	36.1	3.0	7.6	-	-	-	-	240-340	6.8-9.6	5.0	2.3
114500002	7.8	19.8	17.2	43.7	4.0	10.2	-	-	-	-	355-510	10.1-14.4	6.5	2.9
114500003	9.7	24.6	18.9	48.0	5.0	12.7	-	-	-	-	610-890	17.3-25.2	7.9	3.6
117122000	11.0	27.9	24.0	61.0	7.0	17.8	-	-	-	-	780-1180	22.1-33.4	12.9	5.9
ECO-SE Side Inlet														
114880003	9.7	24.6	19.4	49.3	5.5	14.0	6.0	15.2	4.0	10.2	600-900	17.0-25.5	9.0	4.1
114880005	7.8	19.8	17.2	43.7	4.5	11.4	6.0	15.2	5.5	14.0	420-800	11.9-22.7	7.0	3.2
400292000	11.0	27.9	15.3	38.9	7.0	17.8	6.0	15.2	18.0	45.7	840-1050	23.8-29.7	13.0	5.9

			Dimer	nsions				
Part No.	A	4	ı	3	С			
	in.	cm	in.	cm	in.	cm		
099049001	6.9	17.5	3.5	8.9	5.1	13.0		
099049002	7.9	20.1	3.5	8.9	5.6	14.2		
099049003	9.8	24.9	4.5	4.5 11.2		16.8		



ECO Series Spin-On Disposable Air Cleaners

With its revolutionary spin-on design, the completely disposable ECO Series offers faster, safer, more trouble-free service than any other air cleaner today. Built for rugged use, it combines maximum engine protection with fuel-efficient performance and long service life.

The ECO Series provides two significant improvements in engine protection. When the filter loads with dirt and replacement is required, collected dust and debris stay safely contained inside the disposable housing, eliminating the chance of contaminating the air intake system during air filter service. Since the ECO Series uses no clean air gaskets, you never have to worry about gasket leak age. The outlet simply hooks up to the intake with a rubber connection and clamp, creating a leak-tight seal.

ECO II

Paper pleats are permanently locked in place for reliable performance.



Requires no additional room to service filter.

Air flow distribution and dust loading are uniform throughout the high-performance filter cone pack, resulting in increased capacity and lower pressure differential for improved horsepower and fuel economy.

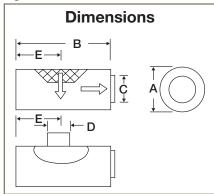
- Beaded outlet.

The first cone-type filter that is both tapered and offset.

Water-resistant media provides three-to five-times longer filter life than conventional designs.

More usable media area than conventional filters.

Media is SAE- rated to provide average efficiency of 99.9% (SAE J726C), with no seals or gaskets to replace.

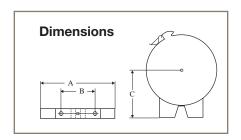


Specifications

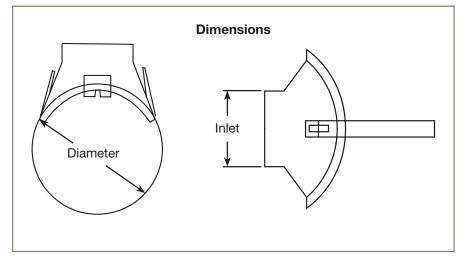
					Dimer	nsions					Air Flo	ow .	Wei	ght
Part No.	(Diam		(Len	• ,		tlet)		et)*)		E	cfm*	m³/min*	lbs*	kg*
	in.	cm	in.	cm	in.	cm	in.	cm	in.	cm	-	,		9
071338001	10.0	25.4	24.0	61.0	6.0	15.2	6.0	15.2	9.0	22.9	820-1220	23.2-34.5	15.5	7.1
071338002	11.0	27.9	24.0	61.0	7.0	17.8	7.0	17.8	9.0	22.9	1200-1700	34.0-48.1	19.2	8.8
071338003	13.5	34.3	24.0	61.0	7.0	17.8	7.0	17.8	9.0	22.9	1370-1950	38.8-55.2	22.0	10.0
071338004	13.5	34.3	18.0	45.7	7.0	17.8	7.0	17.8	9.0	22.9	1350-1800	38.2-51.0	19.9	9.1
071338005	13.5	34.3	15.0	38.1	7.0	17.8	7.0	17.8	7.5	19.1	1350-1800	38.2-51.0	17.0	7.7
071338007	11.0	27.9	24.0	61.0	7.0	17.8	7.0	17.8	11.5	29.2	1200-1700	34.0-48.1	17.5	7.9
071338008	9.75	24.8	18.0	45.7	6.0	15.2	6.0	15.2	9.0	22.9	920-1190	26.1-33.7	12.1	5.5
071338009	13.5	34.3	24.0	61.0	7.0	17.8	7.0	17.8	9.0	22.9	1210-1910	34.3-54.1	9.0	5.5

^{*}With inlet transition mount installed.

		Dimensions												
Part No.	A	4	E	3	С									
	in.	cm	in.	cm	in.	cm								
071921001	9.8	24.9	4.5	11.2	5.5	14.0								
071921002	11.0	27.9	5.0	12.7	6.1	15.5								
071921003	13.5	34.3	6.0	15.2	7.4	18.0								



ECO II Inlet Transition Mounting Adapter Inlet Transition Installed on ECO-II



ECO II Inlet Transition

The ECO II was designed to provide lower replacement filter cost on an under hood truck application due to the 2-piece design. The Inlet Transition adapter is a separate piece that stays on the truck and is purchased separately.

The ECO II used without the Inlet Transition has become the standard in the Generator Set market. Air Flow is outside-in with water drain holes around the perimeter.



ECO II Inlet Transition With Water Separator

- No Service
- Up to 80% water separation
- Must be installed horizontally
- Drain tube installed

Specifications	Dian	neter	In	let
Specifications	in.	cm	in.	cm
073367000	9.8	24.9	6.0	15.2
071656001	11.0	27.9	6.0	15.2
071656002	11.0	27.9	7.0	17.8
072994000	13.5	34.3	7.0	17.8
072995002 ¹	13.5	34.3	7.0	17.8
073086002 ¹	13.5	34.3	7.0	17.8

¹ Transition mount includes a water separator, for horizontal installations.



Dimensions Dimensions C A Drain Holes

ECO-SM (Scheduled Maintenance)

- Choice of three inlet locations to match new or retrofit applications.
- The ECO-SM can be mounted in any orientation or angle.
- Economical scheduled maintenance design.
- · Beaded outlet.
- Fast and easy to service with no housing to clean or gaskets to service.
- Easy upgrade for existing air cleaners with separate filters.
- · Drain holes for water removal.

The ECO-SM was designed to give additional mounting flexibility to the OEM customer, while offering a greater value to the fleet that changes filters based on a scheduled maintenance program. Due to the various inlet tube locations, the ECO-SM is ideal for retrofit applications.

It is for outside-in air flow only

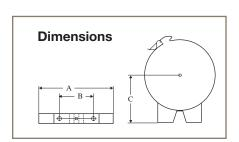
It is for outside-in air flow only and has drain holes around the perimeter.



Specifications

					Dime	ensions					Air Flow (CFM)	Weight	
Part No.	(Diam	neter)	(Len	• ,	,	tlet)		(Inlet) D E						
	in.	cm	in.	cm	in.	cm	in.	cm	in.	cm	cfm	m³/min	lbs	kg
099842002	11.0	27.9	24.0	61.0	7.0	17.8	7.0	17.8	12.0	30.5	980-1430	27.8-40.5	19.0	8.6
099842004									5.5	14.0	1100-1670	31.1-47.3	27.0	12.2
099842005	13.5	34.3	24.0	61.0	7.0	17.8	7.0	17.8	12.0	30.5	1130-1500	32.0-42.5	27.0	12.2
099842006									18.5	47.0	1030-1500	29.2-42.5	27.0	12.2
099842007	13.5	34.3	18.0	45.7	7.0	17.8	7.0	17.8	5.5	14.0	1120-1630	31.7-46.2	24.0	10.9
099842008	13.3	34.3	10.0	45.7	7.0	17.0	7.0	17.0	12.5	31.8	1060-1550	30.0-43.9	24.0	10.9
099842009	13.5	2/12	15.0	20 1	7.0	17 Ω	7.0	17.8	5.5	14.0	1070-1550	30.3-43.9	22.5	10.2
099842010	13.5	34.3 15.0 38.1	30.1	7.0 17.8		7.0	17.0	9.5	24.1	1060-1530	30.0-43.3	22.5	10.2	

		Dimensions												
Part No.		4	i	3	С									
	in.	cm	in.	cm	in.	cm								
071921002	11.0	27.9	5.0	12.7	6.1	15.5								
071921003	13.5	34.3	6.0	15.2	7.4	18.0								

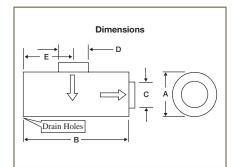


ECO-LL (Long Life)

The ECO-LL is similar to the ECO-SM, but is for applications where the customer wants to get the longest life from his air filter. There are also more sizes available.

There are also more sizes availble. It is aso for outside-on air flow only and has drain holes around the perimeter.

- Beaded outlet.
- Long life and disposable.
- Use when extended maintenance intervals, or severe service.
- More media surface area than scheduled maintenance style.
- · Choice of inlet locations.
- Drain holes for water removal.

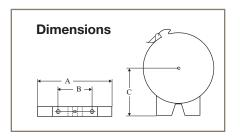




Specifications

					Dime	nsions					Air F	ow	Wei	ight
Part No.		neter) A	•	igth) 3	V	tlet)	· ·	let) D	ı	=	cfm	m³/min	lbs	kg
	in.	cm	in.	cm	in.	cm	in.	cm	in.	cm				
400820001									5.5	14.0	985-1475	27.9-41.8	19.0	8.6
400820002	11.0	27.9	24.0	61.0	7.0	17.8	7.0	17.8	12.0	30.5	905-1340	25.6-37.9	19.0	8.6
400820003									18.5	47.0	645-950	18.3-26.9	19.0	8.6
400820004									5.5	14.0	1295-1910	36.7-54.1	21.5	9.8
400820005	13.5	34.3	24.0	61.0	7.0	17.8	7.0	17.8	12.0	30.5	1170-1735	33.1-49.1	21.5	9.8
400820006									18.5	47.0	845-1250	23.9-35.4	21.5	9.8
400820007	13.5	34.3	18.0	45.7	7.0	17.8	7.0	17.8	5.5	14.0	1115-1590	31.6-54.0	17.0	7.7
400820008	13.5	34.3	18.0	45.7	7.0	17.8	7.0	17.8	12.5	31.8	1100-1545	31.1-43.7	17.0	7.7
400820009	10.5	04.0	15.0	00.1	7.0	17.0	7.0	17.0	5.5	14.0	1055-1560	29.9-44.2	15.1	6.8
400820010	13.5	34.3	15.0	38.1	7.0	17.8	7.0	17.8	9.5	24.1	1135-1690	32.1-47.9	15.1	6.8
400820012	9.8	24.9	24.0	61.0	6.0	15.2	6.0	15.2	12.0	30.5	820-1215	23.2-34.4	13.1	5.9
400820014	11.0	27.9	18.0	45.7	7.0	17.8	7.0	17.8	5.5	14.0	970-1455	27.5-41.2	13.5	6.1
400820015	11.0	27.9	16.0	45.7	7.0	17.0	7.0	17.0	12.5	31.8	715-1075	20.2-30.4	13.5	6.1
400820019	11.0	27.9	13.0	33.0	7.0	17.8	7.0	17.8	7.5	19.1	710-1100	20.1-31.1	10.2	4.6
400820020	11.0	27.9	15.0	38.1	7.0	17.8	7.0	17.8	7.5	19.1	820-1230	23.2-34.8	11.5	5.2
400820021	11.0	27.9	15.0	36.1	7.0	17.8	7.0	17.8	7.5	19.1	740-1100	21.0-31.1	11.5	5.2
400820022	11.0	27.9	18.0	45.7	6.0	15.2	7.0	17.8	12.5	31.8	650-960	18.4-27.2	12.8	5.8
400820023	11.0	27.9	13.0	33.0	6.0	15.2	7.0	17.8	7.5	19.1	720-1060	20.4-30.0	10.2	4.6

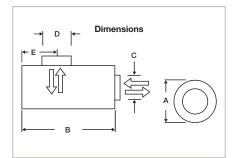
		Dimensions													
	I	4	E	3	С										
Part No.	in.	cm	in.	cm	in.	cm									
071921001	9.8	24.9	4.5	11.4	5.5	14.0									
071921002	11.0	27.9	5.0	12.7	6.1	15.5									
071921003	13.5	34.3	6.0	15.2	7.4	18.8									
071921006	15.0	38.1	6.0	15.2	8.2	20.8									





ECOLITE

- Beaded inlet/outlet.
- Tapered offset cone design assures uniform air distribution, minimizes air restriction and maximizes filter service life.
- The only air filter available with choice of flow directions in a single part number.
- Positive barrier, pleated paper media is set in a superior quality adhesive for a permanent seal.
- Airflow may enter or exit end opening.



The original ECO Series product, the ECOLITE is still the only air filter in the industry that you can flow air in either direction. This allows a variety of installation options with the same part number replacement filter.

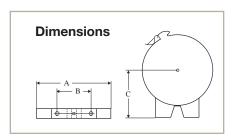
The ECOLITE can be mounted in any orientation or convenient location; under the hood or outside, direct or remote.



Specifications

					Dimer	nsions					Air Fl	ow	Weight	
Part No.	`	neter) A	(Len	• ,	,	utlet) C	,	nlet) D	E	=	cfm	m³/min	lbs	kg
	in.	cm	in.	cm	in.	cm	in.	cm	in.	cm				
062891001	9.8	24.9	24.0	61.0	6.0	15.2	6.0	15.2	5.5	14.0	820-1200	23.2-34.0	16.0	7.3
062891002	11.0	27.9	24.0	61.0	7.0	17.8	7.0	17.8	5.5	14.0	1100-1650	31.1-46.7	19.0	8.6
062891003	13.5	34.3	24.0	61.0	7.0	17.8	7.0	17.8	5.5	14.0	1375-1900	38.9-53.8	27.0	12.2
062891004	13.5	34.3	18.0	45.7	7.0	17.8	7.0	17.8	5.5	14.0	1070-1590	30.3-45.0	16.3	7.4
062891007	9.8	24.9	24.0	61.0	6.0	15.2	6.0	15.2	12.0	30.5	820-1200	23.2-34.0	16.0	7.3
062891010	13.5	34.3	15.0	38.1	7.0	17.8	7.0	17.8	5.5	14.0	1025-1540	29.0-43.6	15.3	6.9
124923000	11.0	27.9	24.0	61.0	7.0	17.8	7.0	17.8	18.5	47.0	860-940	24.4-26.6	19.0	8.6

			Dimer	nsions			
	A	4	ı	3	С		
Part No.	in.	cm	in.	cm	in.	cm	
071921001	9.8	24.9	4.5	11.4	5.5	14.0	
071921002	11.0	27.9	5.0	12.7	6.1	15.5	
071921003	13.5	34.3	6.0	15.2	7.4	18.8	

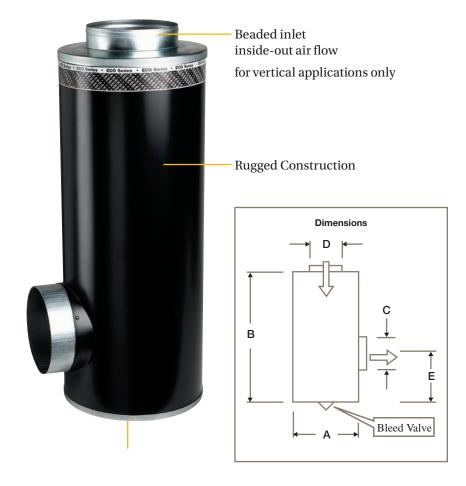


ECO-BC (Behind the Cab)

Designed for behind the truck cab installations, the ECO-BC must be mounted vertically with an inside-out air flow. The ECO-BC air filter can be used for under the hood applications also, and the rubber drain valve in the bottom base allows for water and dirt to easily drain out.

This disposable air cleaner features a slimline vertical design for tight or limited space installations.

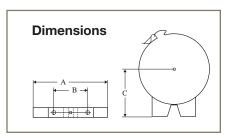




Specifications

					Dimen	sions					Air F	low	Wei	ight
Part No.	(Diameter)		(Length) B		(Outlet) O.D.		(Inlet) D		E					
	in.	cm	in.	cm	in.	cm	in.	cm	in.	cm	cfm	m³/min	lbs	kg
094973001	11.0	27.9	24.0	61.0	7.0	17.8	7.0	17.8	5.5	14.0	1120-1600	31.7-45.3	19.0	8.6
094973002	13.5	34.3	24.0	61.0	7.0	17.8	7.0	17.8	5.5	14.0	1450-1750	41.1-49.6	27.0	12.2
094973003	9.8	24.9	24.0	61.0	6.0	15.2	6.0	15.2	5.5	14.0	875-1250	24.8-35.4	16.0	7.3
094973004	9.8	24.9	18.0	45.7	6.0	15.2	6.0	15.2	9.0	22.9	720-1060	20.4-30.0	10.4	4.7
094973005	13.5	34.3	15.0	38.1	7.0	17.8	7.0	17.8	9.5	24.1	980-1470	27.8-41.6	15.3	6.9
094973006	11.0	27.9	18.0	45.7	7.0	17.8	6.0	15.2	5.5	14.0	810-1200	22.9-34.0	12.6	5.7
094973007	11.0	27.9	18.0	45.7	7.0	17.8	7.0	17.8	5.5	14.0	1010-1490	28.6-42.2	12.5	5.7

	Dimensions										
	A	4	E	3	С						
Part No.	in.	in. cm		cm	in.	cm					
071921001	9.8	24.9	4.5	11.4	5.5	14.0					
071921002	11.0	27.9	5.0	12.7	6.1	15.5					
071921003	13.5	34.3	6.0	15.2	7.4	18.8					



ECO-CM (Cowl Mount)

For Cowl-Mount Installation on Conventional Style Truck Cabs.

Air inlet/rain cap is standard

Replaceable filter includes inlet nozzle and water drain valve

U.S. flag logo embossed -Made in USA



Easy Installation



Polished stainless steel cover

No bolts or filter gaskets needed to seal housing

Fits most existing mounting hole configurations

Right and left-hand versions



Specifications



1. Just unclip.



2. Slide in new filter.

3. Installation complete.

Part No.	Description	Filter D	iameter	Replacement Filter
T dit itoi	2000.194011	in.	cm	riopiacomone i inci
400460001	CM-102 KW Racor Logo RH*	13.5	34.3	78897001
400460002	CM-102 KW Racor Logo LH*	13.5	34.3	78897001
400462001	CM-104 PB Racor Logo RH	13.5	34.3	78897001
400462002	CM-104 PB Racor Logo LH	13.5	34.3	78897001
400458001	CM-101 PRE 1987 PB Racor Logo RH	13.5	34.3	78897001
400458002	CM-101 PRE 1987 PB Racor Logo LH	13.5	34.3	78897001

^{*} For pre-1981 Kenworth use P/N 093759000 Adapter Bracket for each side.

Cowl Mount Replacement Parts


Part No.	Description	Filter D	iameter
Part No.	Description	in.	cm
400461001	CM-102 KW Racor Logo RH Stainless Cover	13.5	34.3
400461002	CM-102 KW Racor Logo LH Stainless Cover	13.5	34.3
400463001	CM-104 & CM-101 PB Racor Logo RH Stainless Cover	13.5	34.3
400463002	CM-104 & CM-101 PB Racor Logo LH Stainless Cover	13.5	34.3
400431000	Air Intake/Rain Cap	13.5	34.3
078950000	Clamping Channel Replacement Kit	13.5/15.0	34.3/38.1
500157001	CM-106 PB Racor Logo RH Stainless Cover	15.0	38.1
500157002	CM-106 PB Racor Logo LH Stainless Cover	15.0	38.1
500158001	CM-107 KW Racor Logo RH Stainless Cover	15.0	38.1
500158002	CM-107 KW Racor Logo LH Stainless Cover	15.0	38.1
400135000	Air Intake/Rain Cap	15.0	38.1

ECO III

Parker Racor Engineering Has Raised The Bar on Air Filtration Media Technology

The ECO III housing is the tangential orientation of the 7" inlet, which directs air flow evenly around the filter, thus expanding filter life and saving you money.

A CCV port enables a closed crankcase ventilation system exhaust line to easily be connected, creating a environmentally sound system.



Two molded handles on an extended edge lip, lets your hands grasp firmly to easily remove the filter. Metal clasps provide an air-tight seal without using tools.

The housing can be rotated 180° and securely locked into place. The 6" outlet port is field reversible, and orientation of the 7" inlet port is adjustable within 20° increments.

- Proprietary treated moisturebloc media is water resistant.
 When moisture-bloc is combined with Racor waterseparating intake scoops, you have an exceptional, fastdraining air filtration system.
- This new ECO III filter is computer design optimized to provide maximum efficiency at lowest possible long term cost per mile.
- In severe duty, or when an extra measure of protection is desired, Racor provides a secondary, or safety filter. Its inverted cone design adds surface area helping to reduce pressure drop significantly without affecting flow. In
- addition to adding insurance in the unlikely event of a primary filter failure, the safety filter remains in place during primary filter service, further reducing the opportunity for contaminants to reach the turbocharger and engine components.
- With a full 2" pleat depth, total capacity is approximately 100 square feet of media providing a flow range of up to 900 CFM.
- Proven Racor pleat separation technology system supports the pleats in and outside for overall strength and durability. There are no metal components that can cause wear damage.

Easiest Air Filter to Service, Ever

- Easiest to Specify
- Easiest to Install

With ECO III, Racor engineers have not only revolutionized the performance of air filtration, but also how the unit is installed and serviced.

It's a mounting system invented for flexibility and convenience. The reversible base mounting bracket and included hardware mounts quickly, in any direction to frame rail or firewall. This complete mounting system eliminates the need for custom made, field-engineered and installed brackets a significant savings of time and money.



- There is no metal in either the primary or safety (secondary) filters – they are completely incinerable.
- ECO III media is sealed with adhesive urethane to the end cap which eliminates the chance of contaminants leaking during operation or service.
- Systems where the contaminated airflow enters the unit at a right angle can experience dust loading on the filter intake. Because the ECO III housing disperses contaminated airflow around the filter, dust loading is uniform across the entire area of the filter resulting in a longer change-out interval.

ECO III is a Quantum Leap in Air Filtration System Design

ECO III is the result of a focused, collaborative effort between Racor engineering and our customers. Onhighway, real-world testing and laboratory certification has resulted in the advanced ECO III product line. State-of-the-art materials and design features result in installation flexibility, superior performance, ease of service, and unmatched customer satisfaction.

Smaller and Better

ECO III is designed for 250-400 horsepower engines for over-the-road vehicles, including buses and specialty applications. Because ECO III delivers high efficiency in a small overall package design, the air filtration system can be located closer to turbochargers for increased performance. Furthermore, the smaller unit size frees valuable space in the engine compartment.

ECO III

4 Levels of Protection Means ECO III is Sealed for Maximum Engine Protection

Introduction to contamination during operation and at service time is a significant maintenance issue. The ECO-III assures a clean service and safely keeps the dirt out.

- 1. A sealing surface allows removal of safety filter which wipes and captures dirt on the surface as it is removed.
- 2. An external radial seal rings the outlet of the filter housing to prevent contamination from escaping into the engine.

 A continuous ring seal (only if safety filter is employed) is provided at the interface between the primary and safety filter.



4. Interior seal adds a second level of protection.









Specification	ECO III LH	ECO III	ECO III XL13	ECO III XL15	
Mounting Clamps	N/A	N/A	071921010 (2 required)	071921009 (2 required)	
Assembly Number: With Safety Filter Without Safety Filter	N/A 500235002	500250012 500251012	ECO-III-XL 13S ECO-III-XL 13	ECO-III-XL15S ECO-III-XL15	
Primary Filter	500293112	500247012	500454000	500375000	
Safety Filter	N/A	500233000	500455000	500443000	
Diameter	12.3 in. (31.2 cm)	13.0 in. (33.0 cm)	13.0 in. (33.0 cm)	15.0 in. (38.1 cm)	
Width	14.1 in. (35.8 cm)	20.5 in. (52.1 cm)	22.0 in. (55.9 cm)	24.0 in. (61.0 cm)	
Air Flow	700 CFM (19.8 m ³ /min)	900 CFM (25.5 m³/min)	800 CFM (22.7 m³/min)	1,000 CFM (28.3 m ³ /min)	
Inlet	5.0 in. (12.7 cm)	7.0 in. (17.8 cm)	6.0 in. (15.2 cm)	7.0 in. (17.8 cm)	
Outlet	5.0 in. (12.7 cm)	6.0 in. (15.2 cm)	6.0 in. (15.2 cm)	6.0 in. (15.2 cm)	

Ember Separator/ Moister Separator



Part No.	Width	Height	Area (Sq. In.)
123970001	20.0 in. (50.8 cm)	8.0 in. (20.3 cm)	160
123970002	8.6 in. (21.8 cm)	7.9 in. (20.1 cm)	69
123970003	20.0 in. (50.8 cm)	5.5 in. (14.0 cm)	110
123970004	9.0 in. (22.9 cm)	20.8 in. (52.8 cm)	187
123970005	12.0 in. (30.1 cm)	9.5 in. (24.1 cm)	114
123970006	10.8 in. (27.4 cm)	9.3 in. (23.6 cm)	99.4
123970007	20.8 in. (52.8 cm)	11.3 in. (28.7 cm)	233.4
123970008	15.0 in. (38.1 cm)	4.0 in. (10.2 cm)	60
123970009	7.8 in. (19.8 cm)	7.8 in. (19.8 cm)	60
123970010	5.9 in. (15.0 cm)	20.6 in. (52.3 cm)	121.3
123970011	8.0 in. (20.3 cm)	9.0 in. (22.9 cm)	72
123970012	5.5 in. (14.0 cm)	16.3 in. (41.4 cm)	89.4
123970013	25.0 in. (63.5 cm)	3.5 in. (8.9 cm)	87.5
123970014	3.5 in. (88.9 cm)	12.0 in. (30.5 cm)	42
123970015	15.5 in. (39.4 cm)	8.0 in. (20.3 cm)	124
123970016	8.8 in. (22.4 cm)	23.0 in. (58.4 cm)	201.3
123970017	12.8 in. (32.5 cm)	5.3 in. (13.5 cm)	68
123970018	9.5 in. (24.1 cm)	5.3 in. (13.5 cm)	50.8
123970019	7.0 in. (17.8 cm)	16.0 in. (40.6 cm)	112
123970020	6.8 in. (17.3 cm)	11.9 in. (30.2 cm)	81.8
123970021	17.1 in. (43.4 cm)	11.4 in. (29.0 cm)	194
123970022	16.3 in. (41.4 cm)	5.5 in. (14.0 cm)	89.4
123970023	5.5 in. (14.0 cm)	10.0 in. (25.4 cm)	55
123970024	22.0 in. (55.9 cm)	4.0 in. (10.2 cm)	88
123970025	19.0 in. (48.3 cm)	16.0 in. (40.6 cm)	304
123970026	25.2 in. (64.0 cm)	4.4 in. (11.2 cm)	111.06
123970027	11.1 in. (28.2 cm)	5.31 in. (13.5 cm)	58.73
123970028	11.9 in. (30.2 cm)	3.0 in. (7.6 cm)	35.82

All Racor Ember Separators have a depth of 1".

* Optional faceplate can be provided.



Ember protection is extremely important in order to protect fire suppression equipment as well as human life. The Racor Moisture Ember Separator (MES) protects the downstream air filter from embers using a combination of unique flat and crimped metal screens constructed into a galvanized steel frame. This multi layered screen design traps embers and allows them to burn out before passing through the pack, while creating only minimal air flow restriction through the system.

In the event of fire hot embers may burn holes in the air filter, allowing dirt, sand, smoke and other particles to contaminate and shut down the engine, often beyond repair. Even worse, a burning air filter may lead to a major vehicle fire. Also, large amounts of free water in the cylinders can result in broken pistons or bent rods. The Racor Moisture & Ember Separator is specifically designed to help separate hot embers from entering the engine intake. Meets NFPA guidelines.

Note: Periodic cleaning or replacement of the screen is all that's required after installation.

Features:

- Removes embers from air flow.
- One inch thick.
- Can be used as a moisture separator.

UniPamic® Light & Medium Service Air Cleaners

UniPamic Series Air Cleaners provide unmatched engine protection for a wide range of equipment, from on-highway trucks to compressors, stationary engines to marine engines.

Greatest Protection

The Pamic filter has an average efficiency rating of 99.9% (SAE J726). It begins at a high level and continues to increase throughout the life of the filter.

Extended Service Life

The unique construction of the Pamic filter with its exclusive mechanical pleat separation, provides more usable filter area than any competitive air cleaner, thus offering longer filter life. UniPamic models feature an efficient moisture separator panel which removes over 90% of the water that may enter the face of the air cleaner. AutoPamic® models can be upgraded to include a gravity-discharged dust precleaner. RotoPamic® models are upgradeable to either a compressed air or exhaustaspirated pre-cleaner.

An optional, easy-to-use service indicator tells when to change the filter assuring maximum usage and lowest operating filter costs.

Increased Horsepower, Reduced Fuel Consumption


With low intake air restriction and greater effective media area than other dry-type air cleaners, the Pamic Series offers improved fuel economy, and that lowers per hour operating costs.

Easy To Service

No special tools or techniques required, dirt is held inside the pleated filter tubes. The filter is replaced from the dirty side of the air cleaner, reducing the danger of engine contamination.

Pamic[®] Series





UniPamic (Single Stage)

Basic Unipamic Kits

	Part No.		No	o. of Tub	es		Appli	cation		Dime	ensions	
Kit Number*	Moisture Separator	Filter Number				Recom- mended Outlet Nozzle	Flow Rate Range			x. Ship ight	Height	Width
Number	Separator	Number	Total	Wide	High	O.D. (In.)	(CFM)	Hp Range	(lbs)	(Kg)	(ln.)	(ln.)
062701003	056519010	012233003	9	3	3	3.0	100 - 250	50 - 125	25	11	8.59	8.59
062701004	056519011	012233004	12	3	4	3.0	250 - 300	125 - 150	30	14	8.59	10.91
062701010	056519016	012233007	24	4	6	4.0	350 - 600	175 - 300	44	20	10.91	15.53
062701012	056519002	012233008	32	4	8	5.0	500 - 800	250 - 400	55	25	10.91	20.16
062701013	056519003	012233009	40	5	8	5.0	600 - 1,000	300 - 500	62	28	13.22	20.16
062701014	056519004	012233010	48	6	8	6.0	700 - 1,200	350 - 600	69	31	15.53	20.16
062701015	056519005	012233011	64	8	8	6.0	1,000 - 1,600	500 - 800	79	36	20.16	20.16
059709000	056519003 x2	012233009 x2	80†	8	10	5.5 x2	1,200 - 2,000	600 - 1,000	119	54	27.81	20.16
059711000	056519004 x2	012233010 x2	96†	8	12	6.0 x2	1,400 - 2,400	700 - 1,200	132	60	32.44	20.16
059713000	065619005 x2	012233011 x2	128†	8	16	6.0 x2	2,000 - 3,200	1,000 - 1,600	155	70	41.69	20.16

^{*} Nozzle or outlet not included. Must be ordered separately.

Air Inlet/Outlet Sleeves/Nozzles

Part No.	Dian	neter	Sleeves	Len	gth	Weight		
rait No.	in.	cm	Siecves	in.	cm	lbs	kg	
015382200*	2.0	5.1		4.0	10.2	1.0	0.5	
015382204*	2.3	5.8		4.0	10.2	1.0	0.5	
015382208*	2.5	6.4		4.0	10.2	1.0	0.5	
015382210*	2.6	6.6		4.0	10.2	1.0	0.5	
015382300*	3.0	7.6		4.0	10.2	1.0	0.5	
015382308*	3.5	8.9		4.0	10.2	1.0	0.5	
015382400	4.0	10.2		4.0	10.2	1.5	0.7	
015382408*	4.5	11.4		4.0	10.2	1.5	0.7	
015382500	5.0	12.7		4.0	10.2	1.5	0.7	
015382508	5.5	14.0		4.0	10.2	2.0	0.9	
015382600	6.0	15.2		4.0	10.2	2.0	0.9	
015382700*	7.0	17.8		4.0	10.2	2.0	0.9	
			Nozzles					
041199001	3.0	7.6		1.5	3.8	0.7	0.3	
041199002*	3.5	8.9		1.5	3.8	0.8	0.4	
041199003	4.0	10.2		1.6	4.1	1.0	0.5	
041199004	5.0	12.7		1.9	4.8	1.2	0.5	
041199005	5.5	14.0		2.1	5.3	1.4	0.6	
041199006	6.0	15.2		2.1	5.3	1.6	0.7	
041199007	7.0	17.8		2.1	5.3	2.5	1.1	
*Ear appoint arder	ooll Doo							

^{*}For special order call Racor.

Replacement Filters

Part No.	Tubes	Arrangement*
012233001	2	1 x 2
012233002	4	2 x 2
012233012	6	2 x 3
012233003	9	3 X 3
012233004	12	3 X 4
012233014	12	2 X 6
012233005	16	4 X 4
012233018	16	2 X 8
012233017	18	3 X 6
012233006	20	4 X 5
012233007	24	4 X 6
012233019	24	3 X 8
012233015	30	5 X 6
012233008	32	4 X 8
012233020	36	6 X 6
012233009	40	5 X 8
012233010	48	6 X 8
012233011	64	8 X 8

^{*} Pamic air filters will fit either vertical or horizontal housings.

[†] Double side-by-side housing. Two air outlet nozzles required. There are no integral flanges on double housing. All Units are right-hand bleed. Left-hand bleed can be custom ordered.

^{*} Four tube model is special order only.

[†] Indicates two moisture separator panels and two filters in a single housing.

^{*} Airflow capacities beyond maximum recommendations will result in higher resistance and reduced filter life.

AutoPamic Air Cleaners For Medium and Heavy Service

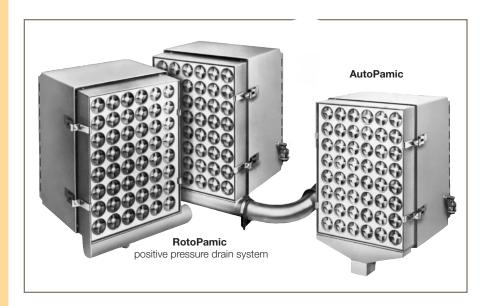
Medium service includes most on- and off-highway uses such as gravel and ready-mix trucks, outdoor generator sets, garbage trucks, fire trucks, air compressors, and pumps.

This AutoPamic air cleaner model with a gravity discharge pre-cleaner is the easiest to install. It may be used on all types of engines.

Note: While total system efficiency is 99.9%, this precleaner is 86% efficient (per SAE J726).



Two Stage Medium to Extra Heavy Service Air Cleaners





AutoPamic and RotoPamic Sizing

The chart below shows the number of filter tubes needed to meet engine air flow requirements. Match the CFM of your engine to the type of service the air cleaner will experience. Recommended air cleaner size, for type of service shown, has been calculated for an optimum range of engine intake restriction, dirt-holding capacity, and filter service life.

Basic AutoPamic Gravity Discharge Kits

Pa	art No.	N	lo. of Tube	es .		Applicat	ion		Dim	ensions	
Kit Number*	Filter Number	Total	Wide	High	Recommended Outlet Nozzle	Flow Rate Range	HP Range	Approx. Ship Weight		Height	Width
					O.D. (In.)	(CFM)		(lbs)	(Kg)	(ln.)	(ln.)
062705001	012233003	9	3	3	3.0	150 - 200	75 - 100	32	15	8.59	8.59
062705002	012233004	12	3	4	3.0	175 - 250	80 - 125	37	17	8.59	10.91
062705008	012233007	24	4	6	4.0	350 - 450	175 - 225	62	28	10.91	15.53
062705010	012233008	32	4	8	5.0	450 - 650	225 - 325	71	32	10.91	20.16
062705011	012233009	40	5	8	5.0	600 - 800	300 - 400	84	38	13.22	20.16
062705012	012233010	48	6	8	6.0	700 - 950	350 - 475	93	42	15.53	20.16
062705013	012233011	64	8	8	6.0	950 - 1,280	475 - 640	111	50	20.16	20.16
059714000	012233009 x2	80†	8	10	5.5 x2	1,200 - 1,600	600 - 800	160	73	27.81	20.16
059716000	012233010 x2	96†	8	12	6.0 x2	1,400 - 1,900	700 - 950	175	80	32.44	20.16
059718000	012233011 x2	128†	8	16	6.0 x2	1,900 - 2,560	950 - 1,280	217	99	41.69	20.16

^{*} Nozzle or outlet not included. Must be ordered separately.

[†] Double side-by-side housing. Two air outlet nozzles required. There are no integral flanges on double housing. All Units are right-hand bleed. Left-hand bleed can be custom ordered.

RotoPamic Air Cleaners

Heavy Service Applications

Heavy service includes off-highway trucks, motor graders, crawler tractors, scrapers, cranes and shovels.

shovels, rock drilling and quarrying compressors, and full-tracked low-speed tractors.

Extra-heavy service includes such equipment as large scrapers, rock drills, rough terrain cranes, and

These pre-cleaners provide maximum service life of the disposable Pamic filter.

Positive Pressure Bleed System

Positive pressure bleed systems can be used on all turbocharged engines and two-cycle Detroit Diesel turbocharged or naturally aspirated engines. They can also be used wherever a continuous source of compressed air (4 PSIG or greater) is

available, such as the receiver tank on an air compressor.

Note: While total system efficiency is 99.9%, these pre-cleaners are 94% efficient (per SAE J726) for extended filter life.



Basic two stage kits include:

- AutoPamic Pre-Cleaner
- RotoPamic Pre-Cleaner
- Pamic Filter
- Air Cleaner Housing
- Service Indicator
- Gravity Discharge

Positive Pressure

- Pamic Filter
- Air Cleaner Housing
- Service Indicator

Note: Outlet nozzle must be ordered separately.

Positive Pressure Drain System Plumbing Kit

Part No.	Application	Components Included*
061999000	All engines (except Detroit Diesel 2-cycle) where connection is taken from side of turbocharger.	Check Valve for pre-cleaner dust pin. Turbocharger hose fitting. Hose clamps.
For special order call Racor.	For Detroit Diesel 2-cycle engines only, where connection is made to air box. Specify engine model & rpm.	Air box fitting. Special air box cover (when required). Hose clamps.

^{*} Order 3/4" (19.1mm) high-temperature silicone hose separately.

Note: For positive pressure plumbing kit for double housings, see your Racor representative.

Part No.		No. of Tubes				Applio	cation		Dime	nsions	
Kit Filter		Total	Wide	High	Recommended Outlet Nozzle	Flow Rate Range	HP Range	Approx. Ship Weight		Height (In.)	Width (In.)
Number	Number* Number				O.D. (In.)	(CFM)		(lbs)	(Kg)	(111.)	(111.)
062713003	012233007	24	4	6	4.0	200 - 400	100 - 200	59	27	10.91	15.53
062713007	012233008	32	4	8	5.0	400 - 550	200 - 275	70	32	10.91	20.16
062713009	012233009	40	5	8	5.0	550 - 675	275 - 325	82	37	13.22	20.16
062713011	012233010	48	6	8	6.0	670 - 800	325 - 400	92	42	15.53	20.16
062713013	012233011	64	8	8	6.0	800 - 1000	400 - 500	111	50	20.16	20.16
067872000	012233009 x2	80†	8	10	5.5 x2	1000 - 1300	500 - 650	148	67	27.81	20.16
067874000	012233010 x2	96†	8	12	6.0 x2	1300 - 1600	650 - 800	168	76	32.44	20.16
067876000	012233011 x2	128†	8	16	6.0 x2	1600 - 2200	800 - 1100	209	95	41.69	20.16

^{*} Nozzle or outlet not included. Must be ordered separately.

Note: All units must be custom ordered. Please call for options and quote.

[†] Double side-by-side housing. Two air outlet nozzles required. There are no integral flanges on double housing.

Features

Easy to Install

Available in three sizes, for either horizontal or vertical mounting. The integral mounting flange meets the needs of most "bolt-on" applications. A wide selection of flexible fittings, clamps and couplings to connect the air cleaner to the engine intake is also available.

Maintenance is Simple

No special skills or tools are required to change the filter. Servicing is quick and clean. The long, effective life of the DynaCell reduces maintenance, a special advantage in remote installations.

SuperClone Pre-Cleaner

For heavy and extra-heavy duty service, the SuperClone Pre-Cleaner is recommended. SuperClone removes most of the airborne dust prior to it reaching the DynaCell filter, extending the systems useful service life.



Three models available:

- 1. Gravity discharge (for heavy service)
- 2. Exhaust aspirated
- 3. Positive pressure aspirated

For applications requiring heavy service, exhaust aspirated or positive pressure aspirated versions are recommended.

DynaCell[®] Series

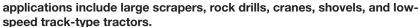
Single Stage Air Cleaner

- Designed originally as a lowprofile under-hood engine air cleaner for frontal air intake systems on highway trucks, the DynaCell is now used in a variety of applications where a low-profile and high-efficiency are required.
- Applications include off-highway and logging trucks, agricultural tractors and motor graders, construction, and mining equipment. Severe service

couplings to connect the air

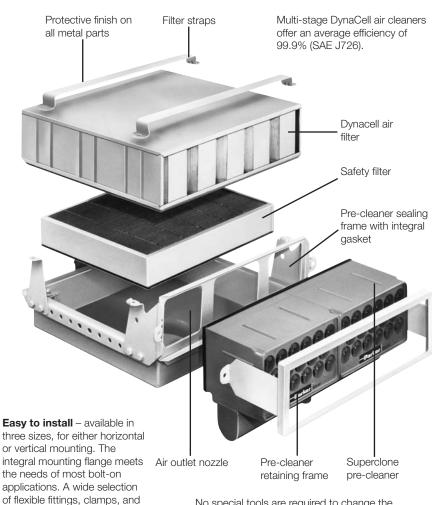
also available.

cleaner to the engine intake are





Your choice of two-stage or three-stage primary DynaCell filters,
 SuperClone Precleaners, and a third-stage safety filter is also available.
 The pleated paper safety filter is housed in a deeper plenum pan than the two-stage model and provides the ultimate protection.



No special tools are required to change the filter. Servicing is quick and clean.

Positive Pressure Drain Systems

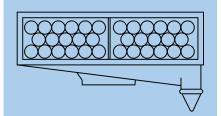




Plumbing Kit for Turbocharged 4-Cycle Engines (Included with Positive Pressure SuperClones)

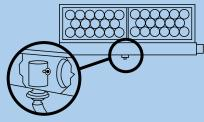
Part No.	Application	Parts included			
061999000 for T-512 & T-519	All engines where connection is taken from pressure side of	Plumbing fittings, clamps and			
062215000 for T-528*	turbocharger.	check valve. 3/4" high-temp silicone hose is not included.			





Heavy Service Gravity Discharge

The gravity discharge SuperClone is the easiest to install. No additional ducting or pressure lines are required. It removes up to 86% (SAE J726) of the intake air dust load.



Extra-Heavy Service Positive Pressure Aspirated

The positive pressure SuperClone is designed for the heaviest dirt concentrations. Aspirator uses compressed air from engine air intake manifold, air box, or air compressor receiver tank. Air pressures from 4-100 psig are suitable for aspirator and removes up to 94% (SAE J726) of the dirt entering the air cleaner.

Dynacell Overview (continued on next page)

Part No.	Туре	Orientation	Primary Filter	Safety Filter	Outlet Size (In.)	Max Flow (CFM)	Width (In.)	Height (In.)
058447000		Horizontal		-		600	11.69	8.10
060039000	T-512	Horizontai	049261000	060236000	5.00	550	11.69	9.48
058447000	Series	\/ \		-	5.00	600	8.10	11.69
060039000*		Vertical		060236000		550	9.48	11.69

^{*}For special order call Racor.

Dynacell Overview (continued)

-					Outlet Size	May Flour				
Part No.	Туре	Orientation	Primary Filter	Safety Filter	(In.)	(CFM)	Width (In.)	Height (In.)	Weight (lbs.)	
			St	andard Dynacell						
060144000				-		1,1	00	19.19	8.64	
060040000	T-519	Horizontal		060237000		1,0	50	19.19	11.04	
060144000	Series	.,	045800000	-	6.00	1,1	00	8.64	19.19	
060040000		Vertical		060237000		1,0	50	11.04	19.19	
060146000				-		1,6	00	28.69	8.64	
060147000	T-528	Horizontal		060238000		1,5	00	28.69	11.04	
060146000	Series		051800000	-	7.00	1,6	00	8.64	28.69	
060147000		Vertical		060238000		1,5	00	11.04	28.69	
Gravity Discharge Dynacell										
066386002				-		42	5	11.69	11.28	
066386003	T-512	Horizontal		060236000		42	5	11.69	11.28	
066401002*	Series		049261000	-	5.00	42	5	11.28	11.69	
066401003*		Vertical		060236000		42	5	11.28	11.69	
066386005		Horizontal		-		85	0	19.19	11.17	
066386006	T-519	Honzontal	045800000	060237000	6.00	85	0	19.19	11.17	
066401005	Series	Vertical		-	0.00	85	0	11.17	19.19	
066401006		70, 1104.		060237000		85	0	11.17	19.19	
066386008	T. 500	Horizontal		-		1,2	75	28.69	11.17	
066386009	T-528 Series		051800000	060238000	7.00	1,2	75	28.69	11.17	
066430008		Vertical		060238000		1,2	75	11.17	28.69	
			Positive Pre	essure Discharge D	nacell					
066417002		Horizontal		-		64	.0	11.69	8.10	
066417003	T-512	Honzontal	049261000	060236000	5.00	64	.0	11.69	9.69	
066430002	Series	Vertical	049201000	-	3.00	64	.0	8.10	11.69	
066430003		vertical		060236000		64	.0	9.48	11.69	
066417005		Horizontal		-		98	0	19.19	8.64	
066417006	T-519	TIONZONIA	045800000	060237000	6.00	98	0	19.19	11.04	
066430005	Series	Vertical	04300000	-	0.00	98	0	8.64	19.19	
066430006		vertical		060237000		98	0	11.04	19.19	
066417008		Horizontal		-		1,470		28.69	8.64	
066417009	T-528 Series	Horizontal	051800000	060238000	7.00	1,4	70	28.69	11.04	
066430009		Vertical		060238000		1,4	70	11.04	28.69	

^{*}For special order call Racor.

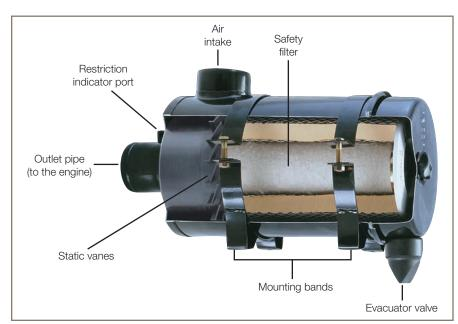
AFSF Series

Heavy-Duty Standard Air Filters

For On-Highway and Stationary Applications







Applications

Racor Standard Air Filters are designed to be connected to the air intake of the gasoline or diesel engine.

Applications include:

- Agricultural machinery
- Earth-moving equipment
- Stationary engines and generator sets
- Trucks, buses and recreational vehicles
- Material handling equipment
- Snow removal equipment
- Street sweepers

How they work

Air flows through static vanes (plastic or metal) which causes the air to spin. Centrifugal force separates the heaviest impurities (dust, dirt, insects and other debris) from the air stream. These contaminants are discharged automatically through an integral evacuator valve. Only purified air flows to the air filters (primary and safety stages of filtration).

Model	Airflow Range	Horsepower Range	Weight (with filters)	Length	Diameter	Inlet Size	Outlet Size	Primary Filter	Safety Filter
AFSF4	53 to 159 cfm (1.5 to 4.5 m³/min)	30 to 80 HP (22 to 60 KW)	8.4 lbs (3.8 kg)	15.2 in. (38.6 cm)	6.6 in. (16.8 cm)	2.5 in. (6.4 cm)	2.5 in. (6.4 cm)	AR6060	AS6121
AFSF6	159 to 212 cfm (4.5 to 6.0 m³/min)	80 to 90 HP (60 to 67 KW)	10.8 lbs (4.9 kg)	16.7 in. (42.4 cm)	7.8 in. (19.8 cm)	3.0 in. (7.6 cm)	2.8 in. (7.1 cm)	AR6122	AS6123
AFSF8	212 to 282 cfm (6.0 to 8.0 m³/min)	90 to 120 HP (67 to 90 KW)	11.7 lbs (5.3 kg)	17.5 in. (44.5 cm)	8.5 in. (21.6 cm)	3.0 in. (7.6 cm)	3.0 in. (7.6 cm)	AR6144	AS6180
AFSF12	282 to 423 cfm (8.0 to 12.0 m³/min)	120 to 160 HP (90 to 119 KW)	16.5 lbs (7.5 kg)	18.8 in. (47.8 cm)	10.0 in. (25.4 cm)	4.0 in. (10.2 cm)	4.0 in. (10.2 cm)	AR6067	AS6159
AFSF15	423 to 529 cfm (12.0 to 15.0 m³/min)	160 to 180 HP (119 to 134 KW)	21.9 lbs (9.9 kg)	19.3 in. (49.0 cm)	10.5 in. (26.7 cm)	4.0 in. (10.2 cm)	4.0 in. (10.2 cm)	AR234401	AS6182
AFSF18	529 to 635 cfm (15.0 to 18.0 m³/min)	180 to 210 HP (134 to 157 KW)	27.6 lbs (12.5 kg)	22.0 in. (55.9 cm)	11.4 in. (29.0 cm)	4.5 in. (11.4 cm)	4.0 in. (10.2 cm)	AR6321	AS6320
AFSF20	635 to 706 cfm (18.0 to 20.0 m³/min)	210 to 250 HP (157 to 186 KW)	31.1 lbs (14.1 kg)	21.3 in. (54.1 cm)	12.6 in. (32.0 cm)	5.3 in. (13.5 cm)	5.3 in. (13.5 cm)	AR6277	AS6316
AFSF21	706 to 741 cfm (20.0 to 21.0 m³/min)	240 to 280 HP (179 to 209 KW)	33.9 lbs (15.4 kg)	24.1 in. (61.2 cm)	12.6 in. (32.0 cm)	5.3 in. (13.5 cm)	5.1 in. (13.0 cm)	AR246501	AS6220
AFSF310	741 to 988 cfm (21.0 to 28.0 m³/min)	280 to 320 HP (209 to 239 KW)	40.0 lbs (18.1 kg)	23.5 in. (59.7 cm)	15.4 in. (39.1 cm)	6.0 in. (15.2 cm)	6.0 in. (15.2 cm)	AR6154	AS6221
AFSF430	988 to 1517 cfm (28.0 to 43.0 m³/min)	320 to 450 HP (329 to 336 KW)	78.7 lbs (35.7 kg)	28.9 in. (73.4 cm)	18.0 in. (45.7 cm)	6.0 in. (15.2 cm)	6.0 in. (15.2 cm)	AR6324	AS6323

Applications

Combination Dynamic Pre-Cleaner/Air Filters are specifically designed to be connected to the air intake of gasoline and diesel engines. The advantages of the systems include their compact size and ease of installation.

Applications include:

- Agricultural machinery
- Earth moving, construction, and mining equipment
- Stationary engines, generator sets
- Trucks, off-road pick-ups
- Material handling equipment
- Snow removal equipment
- Street sweepers

Features and Benefits


- Pre-Cleaners remove up to 90% of impurities
- Reduces down time
- Prolongs engine, filter, and turbocharger life
- Saves on fuel costs
- Safety filter is standard in most models

AFCS Series

Heavy-Duty Combination Pre-Cleaners







Model	Airflow Range	Horsepower Range	Weight (with filters)	Length	Diameter	Outlet Size	Primary Filter	Safety Filter
AFCS051	53 to 124 cfm (1.5 to 3.5 m³/min)	30 to 70 HP (22 to 52 KW)	8.6 lbs (3.9 kg)	15.0 in. (38.1 cm)	7.4 in. (18.8 cm)	2.5 in. (6.4 cm)	AR6322	N/A
AFCS071	124 to 159 cfm (3.5 to 4.5 m³/min)	50 to 70 HP (37 to 52 KW)	10.4 lbs (4.7 kg)	19.3 in. (49.0 cm)	7.4 in. (18.8 cm)	2.5 in. (6.4 cm)	AR6060	AS6121
AFCS081	159 to 212 cfm (4.5 to 6.0 m³/min)	70 to 80 HP (52 to 60 KW)	12.7 lbs (5.8 kg)	20.5 in. (52.1 cm)	8.0 in. (20.3 cm)	2.8 in. (7.1 cm)	AR6122	AS6123
AFCS121	212 to 282 cfm (6.0 to 8.0 m³/min)	80 to 110 HP (60 to 82 KW)	16.5 lbs (7.5 kg)	22.2 in. (56.4 cm)	9.1 in. (23.1 cm)	3.0 in. (7.6 cm)	AR6144	AS6180
AFCS181	282 to 423 cfm (8.0 to 12.0 m³/min)	110 to 150 HP (82 to 112 KW)	20.3 lbs (9.2 kg)	24.3 in. (61.7 cm)	10.0 in. (25.4 cm)	4.0 in. (10.2 cm)	AR6067	AS6159
AFCS221	423 to 529 cfm (12.0 to 15.0 m³/min)	150 to 180 HP (112 to 135 KW)	24.2 lbs (11.0 kg)	25.5 in. (64.8 cm)	11.3 in. (28.7 cm)	4.0 in. (10.2 cm)	AR234401	AS6182
AFCS251	529 to 706 cfm (15.0 to 20.0 m³/min)	180 to 240 HP (135 to 179 KW)	30.0 lbs (13.6 kg)	28.1 in. (71.4 cm)	13.3 in. (33.8 cm)	5.3 in. (13.5 cm)	AR6277	AS6316
AFCS261	706 to 741 cfm (20.0 to 21.0 m³/min)	200 to 260 HP (149 to 194 KW)	31.9 lbs (14.5 kg)	30.7 in. (78.0 cm)	13.3 in. (33.8 cm)	5.1 in. (13.0 cm)	AR246501	AS6220
AFCS311	741 to 988 cfm (21.0 to 28.0 m³/min)	260 to 320 HP (194 to 239 KW)	36.8 lbs (16.7 kg)	30.6 in. (77.7 cm)	14.5 in. (36.8 cm)	6.0 in. (15.2 cm)	AR6154	AS6221
AFCS351	988 to 1235 cfm (28.0 to 35.0 m³/min)	320 to 380 HP (239 to 283 KW)	49.3 lbs (22.4 kg)	30.6 in. (77.7 cm)	16.1 in. (40.9 cm)	6.0 in. (15.2 cm)	AR2201	AS2207
AFCS431	1235 to 1517 cfm (35.0 to 43.0 m³/min)	450 HP (336 KW)	65.2 lbs (29.6 kg)	37.3 in. (94.7 cm)	18.4 in. (46.7 cm)	6.0 in. (15.2 cm)	AR6324	AS6323
AFCS021	53 to 88 cfm (1.5 to 2.5 m³/min)	50 HP (37 KW)	5.7 lbs (2.6 kg)	13.2 in. (33.5 cm)	6.2 in. (15.7 cm)	1.6 in. (4.1 cm)	E0	28
AFCS031	88 to 124 cfm (2.5 to 3.5 m³/min)	70 HP (52 KW)	7.3 lbs (3.3 kg)	14.6 in. (37.1 cm)	6.7 in. (17.0 cm)	2.3 (5.8 cm)	AR6322	N/A

AFAP Series

Heavy-Duty Off-Highway Air Pre-Cleaners For Agriculture, Construction and Stationary Applications







How they work

Engine Air Pre-Cleaners are usually installed in place of the rain cap, dust bowl, or aspirated pre-cleaner (exhaust system). In some applications, they can be mounted directly to the air cleaner.

Air enters the system through a prescreen that removes large debris. It then flows through static vanes causing the air to spin. As the air spins, centrifugal force separates dust, dirt, insects, rain, and snow from the air stream. The swirling air drives a high velocity rotor that acts as a blower evacuating contaminants through special discharge ports at the bottom or in the side of the unit. Only purified air flows to the air filters.

Applications include:

- Earth moving, construction, and mining equipment
- Pumping plants
- Generator sets
- Snow removal equipment
- Street sweepers

Model	Flow Rate	Horsepower Range	Weight (with filters)	Height	Diameter	Outlet Size
AFAP083	53 to 124 cfm (1.5 to 3.5 m³/min)	30 to 60 HP (22 to 45 KW)	3.40 lbs (1.6 kg)	7.7 in. (19.6 cm)	7.4 in. (18.8 cm)	3.0"-2.8"-2.5" (7.6-7.1-6.3 cm)
AFAP414	124 to 247 cfm (3.5 to 7.0 m³/min)	60 to 120 HP (45 to 89 KW)	5.80 lbs (2.7 kg)	12.8 in. (32.5 cm)	8.7 in. (22.1 cm)	3.3"-3.0"-2.8"-2.5" (8.4-7.6-7.1-6.3 cm)
AFAP415	124 to 247 cfm (3.5 to 7.0 m³/min)	60 to 120 HP (45 to 89 KW)	6.30 lbs (2.9 kg)	13.7 in. (34.8 cm)	8.7 in. (22.1 cm)	4.0"-3.8"-3.5"-3.3" (10.2-9.7-8.9-8.4 cm)
AFAP818	247 to 388 cfm (7.0 to 11.0 m³/min)	120 to 160 HP (89 to 119 KW)	7.70 lbs (3.5 kg)	13.5 in. (34.3 cm)	10.8 in. (27.4 cm)	3.3"-3.0"-2.8"-2.5" (8.4-7.6-7.1-6.3 cm)
AFAP819	247 to 388 cfm (7.0 to 11.0 m ³ /min)	120 to 160 HP (89 to 119 KW)	7.80 lbs (3.6 kg)	14.0 in. (35.6 cm)	10.8 in. (27.4 cm)	4.0"-3.8"-3.5"-3.3" (10.2-9.7-8.9-8.4 cm)
AFAP820	247 to 388 cfm (7.0 to 11.0 m³/min)	120 to 160 HP (89 to 119 KW)	8.15 lbs (3.7 kg)	13.9 in. (35.3 cm)	10.8 in. (271 cm)	4.5"-4.3"-4.0"-3.8" (11.4-10.9-10.2-9.5 cm)
AFAP919	388 to 530 cfm (11.0 to 15.0 m³/min)	160 to 220 HP (119 to 164 KW)	9.70 lbs (4.4 kg)	14.0 in. (35.6 cm)	12.4 in. (316 cm)	4.5"-4.3"-4.0"-3.8" (11.4-10.9-10.2-9.5 cm)
AFAP920	388 to 530 cfm (11.0 to 15.0 m³/min)	160 to 220 HP (119 to 164 KW)	10.10 lbs (4.6 kg)	14.6 in. (37.1 cm)	12.4 in. (31.5 cm)	5.3"-5.0"-4.8"-4.5" (13.5-12.7-12.2-11.4 cm)
AFAP183	530 to 776 cfm (15.0 to 22.0 m³/min)	220 to 300 HP (164 to 225 KW)	12.7 lbs (5.8 kg)	16.1 in. (40.9 cm)	13.9 in. (35.3 cm)	5.3"-5.0"-4.8"-4.5" (13.5-12.7-12.2-11.4 cm)
AFAP184	530 to 776 cfm (15.0 to 22.0 m³/min)	220 to 300 HP (165 to 224 KW)	12.8 lbs (5.8 kg)	16.1 in. (40.9 cm)	13.9 in. (35.3 cm)	6.0"-5.5"-5.3"-5.0" (15.2-14.0-13.5-12.7 cm)
AFAP400	776 to 1059 cfm (22.0 to 30.0 m³/min)	300 to 400 HP (224 to 298 KW)	16.5 lbs (7.5 kg)	18.1 in. (46.0 cm)	16.7 in. (42.4 cm)	6.0"-5.5"-5.3"-5.0" (15.2-14.0-13.5-12.7 cm)
AFAP401	776 to 1059 cfm (22.0 to 30.0 m³/min)	300 to 400 HP (224 to 298 KW)	16.1 lbs (7.3 kg)	18.1 in. (46.0 cm)	16.7 in. (42.4 cm)	7.0"-6.8"-6.5-6.3" (17.8-17.3-16.5-16.0 cm)
AFAP500	1059 to 1411 cfm (30.0 to 40.0 m³/min)	400 to 550 HP (298 to 410 KW)	20.9 lbs (9.5 kg)	18.5 in. (47.0 cm)	18.9 in. (48.0 cm)	7.0"-6.8"-6.5-6.3" (17.8-17.3-16.5-16.0 cm)

Applications:

Racor Engine Air Pre-Cleaners are designed to be mounted on or connected to the air filter intake of a gasoline or diesel engine air cleaner.

Applications include:

 All fast-moving mobile equipment such as trucks, buses, and recreational vehicles.


Features and Benefits

- Removes up to 80% of impurities from intake air before the air enters the filters.
- The bottom-intake air entry design eliminates the opportunity for water intrusion during highspeed and stationary operation.
- Easy to install. Three plastic outlet reduction sleeves are provided with each assembly.

AFHP Series

Heavy-Duty On-Highway Pre-Cleaners For Mobile Equipment Applications






Model	Airflow Range	Horsepower Range	Weight (with filters)	Height	Diameter	Outlet Size	Outlet Reducer Size
AFHP21	53 cfm (1.5 m ³ /min)	30 HP (22 KW)	1.3 lbs (0.6 kg)	4.0 in. (10.2 cm)	5.2 in. (3.2 cm)	2.0 in. (5.1 cm)	2.0" (5.1 cm)
AFHP31	53 to 124 cfm	30 to 60 HP	2.4 lbs	6.1 in.	7.0 in.	3.0 in.	2.8"-2.5"
	(1.5 to 3.5 m³/min)	(22 to 45 KW)	(1.1 kg)	(15.5 cm)	(17.8 cm)	(7.6 cm)	(7.1-6.4 cm)
AFHP41	124 to 247 cfm	60 to 120 HP	3.4 lbs	7.0 in.	7.8 in.	3.0 in.	2.5"-2.8"
	(3.5 to 7.0 m³/min)	(45 to 89 KW)	(1.5 kg)	(17.8 cm)	(19.8 cm)	(7.6 cm)	(6.4 -7.1cm)
AFHP42	124 to 247 cfm	60 to 120 HP	3.5 lbs	7.0 in.	7.8 in.	4.0 in.	3.8"-3.5"-3.3"
	(3.5 to 7.0 m³/min)	(45 to 89 KW)	(1.6 kg)	(17.8 cm)	(19.8 cm)	(10.2 cm)	(9.7-8.9-8.4 cm)
AFHP81	247 to 388 cfm	120 to 160 HP	4.2 lbs	7.8 in.	9.6 in.	3.3 in.	3.0"-2.8"-2.5"
	(7.0 to 11.0 m³/min)	(89 to 119 KW)	(1.9 kg)	(19.8 cm)	(24.4 cm)	(8.4 cm)	(7.6-7.1-6.4 cm)
AFHP82	247 to 388 cfm	120 to 160 HP	4.3 lbs	7.8 in.	9.6 in.	4.0 in.	3.8"-3.5"-3.3"
	(7.0 to 11.0 m³/min)	(89 to 119 KW)	(2.0 kg)	(19.8 cm)	(24.4 cm)	(10.2 cm)	(9.7-8.9-8.4 cm)
AFHP83	247 to 388 cfm	120 to 160 HP	4.4 lbs	7.8 in.	9.6 in.	4.5 in.	4.3"-4.0"-3.8"
	(7.0 to 11.0 m³/min)	(89 to 119 KW)	(2.0 kg)	(19.8 cm)	(24.4 cm)	(11.4 cm)	(10.9-10.2-9.7cm)
AFHP91	388 to 530 cfm	160 to 220 HP	5.2 lbs	8.2 in.	11.0 in.	4.5 in.	4.3"-4.0"-3.8"
	(11.0 to 15.0 m³/min)	(119 to 164 KW)	(2.4 kg)	(20.8 cm)	(27.9 cm)	(11.4 cm)	(1.9-10.2-9.7 cm)
AFHP92	388 to 530 cfm	220 to 300 HP	5.5 lbs	8.2 in.	11.0 in.	5.3 in.	5.0"-4.8"-4.5"
	(11.0 to 15.0 m³/min)	(164 to 224 KW)	(2.5 kg)	(20.8 cm)	(27.9 cm)	(13.5 cm)	(12.7-12.2-11.4 cm)
AFHP111	530 to 776 cfm	220 to 300 HP	6.5 lbs	8.4 in.	12.2 in.	5.3 in.	5.0"-4.8"-4.5"
	(15.0 to 22.0 m³/min)	(164 to 224 KW)	(2.9 kg)	(21.3 cm)	(31.0 cm)	(13.5 cm)	(12.7-12.2-11.4 cm)
AFHP112	530 to 776 cfm	220 to 300 HP	6.6 lbs	8.4 in.	12.2 in.	6.0 in.	5.5"-5.3"-5.0"
	(15.0 to 22.0 m³/min)	(164 to 224 KW)	(3.0 kg)	(21.3 cm)	(31.0 cm)	(15.2 cm)	(14.0-13.5-12.7 cm)
AFHP211	776 to 1059 cfm	300 to 400 HP	8.4 lbs	9.1 in.	14.1 in.	6.0 in.	5.5"-5.3"-5.0"
	(22.0 to 30.0 m³/min)	(224 to 298 KW)	(3.8 kg)	(23.1 cm)	(35.8 cm)	(15.2 cm)	(14.0-13.5-12.7 cm)
AFHP212	776 to 1059 cfm	300 to 400 HP	8.8 lbs	9.1 in.	14.1 in.	7.0 in.	6.8"-6.5"-6.3"
	(22.0 to 30.0 m³/min)	(224 to 298 KW)	(4.0 kg)	(23.1 cm)	(35.8 cm)	(17.8 cm)	(17.3-16.5-16.0 cm)
AFHP411	1059 to 1411 cfm	400 to 550 HP	12.0 lbs	10.4 in.	17.1 in.	7.0 in.	6.8"-6.5"-6.3"
	(30.0 to 40.0 m³/min)	(298 to 410 KW)	(5.4 kg)	(26.4 cm)	(43.4 cm)	(17.8 cm)	(17.3-16.5-16.0 cm)
AFHP412	1059 to 1411 cfm (30.0 to 40.0 m³/min)	400 to 550 HP (298 to 410 KW)	12.4 lbs (5.6 kg)	10.4 in. (26.4 cm)	17.1 in. (43.4 cm)	8.0 in. (20.3 cm)	8.0" (20.3 cm)

AFUP Series

On-Highway/Off-Highway Air Pre-Cleaners For Under-Hood Applications







How they work

Racor Under-Hood Engine Air Pre-Cleaners can be remotemounted or attached directly to the air cleaner eliminating the need for an external air intake.

- No exterior vehicle modification for intake air.
- High air flow, low differential design.







Model	Airflow Range	Horsepower Range	Weight (with filters)	Height	Diameter	Outlet Size
AFUP006 ¹	53 to 141 cfm (1.5 to 4.0 m³/min)	30 to 60 HP (22 to 45 KW)	1.8 lbs (0.8 kg)	4.6 in. (11.7 cm)	5.6 in. (14.2 cm)	2.5" O.D. (6.4 cm)
AFUP007	141 to 176 cfm (4.0 to 5.0 m³/min)	60 to 70 HP (45 to 52 KW)	2.9 lbs (1.3 kg)	6.6 in. (15.7 cm)	7.1 in. (18.0 cm)	3.0"-2.8"-2.5" (I.D.) (7.6-7.1-6.4 cm)
AFUP021	176 to 282 cfm (5.0 to 8.0 m³/min)	70 to 100 HP (52 to 75 KW)	3.5 lbs (1.6 kg)	5.8 in. (14.7 cm)	7.9 in. (20.1 cm)	3.3"-3.0"-2.8"-2.5" (8.4-7.6-7.1-6.4 cm)
AFUP041	282 to 423 cfm (8.0 to 12.0 m³/min)	100 to 140 HP (75 to 104 KW)	4.3 lbs (2.0 kg)	7.1 in. (18.0 cm)	8.9 in. (22.6 cm)	4.0"-3.8"-3.5"-3.3" (10.2-9.7-8.9-8.4 cm)
AFUP061	423 to 635 cfm (12.0 to 18.0 m³/min)	140 to 200 HP (104 to 149 KW)	5.0 lbs (2.3 kg)	7.6 in. (19.3 cm)	9.4 in. (23.9 cm)	5.3"-5.0"-4.8"-4.5"-(I.D.) (13.5-12.7-12.2-11.4 cm)
AFUP091	635 to 741 cfm (18.0 to 21.0 m³/min)	200 to 300 HP (149 to 224 KW)	6.6 lbs (3.0 kg)	8.4 in. (21.3 cm)	11.0 in. (27.9 cm)	5.3"-5.0"-4.8"-4.5" I.D. (13.5-12.7-12.2-11.4 cm)
AFUP131	741 to 988 cfm (21.0 to 28.0 m³/min)	300 to 350 HP (224 to 261 KW)	8.7 lbs (3.9 kg)	9.6 in. (24.4 cm)	13.0 in. (33.0 cm)	6.0"-5.5"-5.3"-5.0" I.D. (15.2-14.0-13.5-12.7 cm)

¹Does not include outlet reducing sleeves or rings.



EA Series Replacement Filters

The most important components of any heavy duty air cleaner are the primary and secondary filter. Without a high quality replacement filter, the air cleaner cannot perform the job it is designed to do. Racor replacement filters for the EA and EAVLR air cleaners are designed and manufactured with the highest quality materials, including high efficiency, high capacity filter media, and reliable, durable urethane end caps.

Features:

- High Efficiency media
- Industry standard radial seal design
- Urethane encapsulation
- · High dust holding capacity

EA Series Air Filters

Replacement Filters



Product Information and Specifications

Racor introduces a line of replacement air filters for its EA and EAVLR series air cleaners. These primary and safety filters are high efficiency urethane radial seal filters designed to perform at the highest level to protect your investment. They are also direct replacements for common air cleaner designs from other filter manufacturers.

Part	No.	Engi	naire	Dona	ldson	Balo	lwin	Fleet	guard	Lube	erfiner
Primary	Safety	Primary	Safety	Primary	Safety	Primary	Safety	Primary	Safety	Primary	Safety
EAPE68300	EASE68340	2s-E1	2s-E2	P822686	P535396	RS3715	RS3930	AF25538	N/A	LAF8388	LAF22056
EAPE00300	EASE00340	68300	68340	P622000	P333390	H53/15	H53930	AF20006	N/A	LAF0300	LAI 22000
EAPE68310	EASE68350	2-E1	2-E2	P772578	P775298	RS3546	RS3547	AF25539	AF25434	LAF8147	LAF5844
EAPEOOSIU	EASE0033U	68310	68350	P112516	P775296	H53546	R53547	AF20009	AF20404	LAF014/	LAF3644
EAPE68315	EASE68355	2.5-E1	2.5-E2	P822768	P822769	RS3702	RS3703	AF25436	AF25497	I AF8143	I AF8114
EAPE08315	EASE08355	68315	68355	P822768	F022709	RS3702	H53703	AF25436	AF25497	LAF8143	LAF8114
FARECOOR	EASE68360	3-E1	3-E2	D770570	D775000	D00540	D00540	A F05 500	A FOF 404	I AF8148	I A F0000
EAPE68320		68320	68360	P772579	P775300	RS3542	RS3543	AF25526	AF25484	LAF8148	LAF9332
EAPE68330	EASE68370	3.75-E1	3.75-E2	P772580	D775000	RS3544	D00545	AF25352	AF25485	LAF4544	LAF4545
EAPE08330	EASE083/U	68330	68370	P772580	72580 P775302	133344	4 RS3545	AF25352	AF25485	LAF4544	LAF4545
EAPE68332	EASE68372	4.5-E1	4.5-E2	P777588	P777639	N/A	RS3885	AF25504	AF25491	N/A	LAF5932
EAPE00332	EASE003/2	68332	68372	P777300	P777039	IN/A	H03000	AF20004	AF25491	N/A	LAF5932
FADEcocco	FACEGOGO4	6-E1	6-E2	NI/A	NI/A	NI/A	N/A	N/A	N/A	N/A	N1/A
EAPE68630	EASE68631	68630	68631	N/A	N/A	N/A	N/A	N/A	N/A	N/A	N/A
EADECOCAS	FACECOCCO	7-E1	7-E2	N1/A	N1/A	N1/0	N1/0		NI/A	N1/A	N1/A
EAPE68645	EASE68638	68645	68638	N/A	N/A	N/A	N/A	N/A	N/A	N/A	N/A

EACP Series

Composite Dynamic Air Precleaners



Product Information and Specifications

Racor composite dynamic air precleaners separate solid dust and debris from the air stream before they reach the main air cleaner. They are installed in place of the rain cap, dust bowl, or aspirated precleaner (exhaust system). In some applications, they can be mounted directly to the air cleaner. Air enters through static vanes at the bottom periphery of the precleaner causing the air to spin and drive a high velocity rotor, which in turn acts as a blower that centrifugally forces dust, dirt, insects, water, and snow through a discharge port. Pre-cleaned air then flows through the outlet to the main air cleaner system.

Racor composite precleaners extend the life of the primary air filter from 5 to over 12 times, greatly increasing the air cleaner service interval, reducing operating cost, and increasing equipment uptime.

Racor Composite Precleaners range in size to fit intakes from 1 1/2" to 6" diameter to handle air flows from 3 to 900 CFM. They have been independently tested and proven superior. Racor Composite Precleaners are constructed with specially formulated materials to withstand heat, cold, vibration, UV Radiation, and impact.

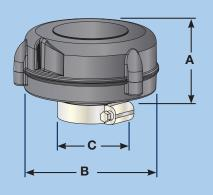
EACP Series

Equipment operated in dusty environments require more periodic maintenance and experience more down time. The filter in the air cleaner requires more frequent replacement as the level of dust increases. A plugged filter reduces power, fuel economy, and engine component life. Racor composite dynamic air precleaners dramatically increase the life of the air filter, reduce overall intake system restriction, increase equipment productivity, reduce downtime, and save money.

Features

- High efficiency
- Light weight
- Durable
- Rust/corrosion resistant
- UV Resistant
- Sealed bearings
- No maintenance
- Limited Lifetime Warranty

Dimensions



	Air Int	ake ID		Airflow				Dimer	nsions		Weight	
Part No.	(3	cf	m	m³/	min	iı	n.	CI	m		
	in.	cm	Min	Max	Min	Max	Α	В	Α	В	lbs	kg
EACP61508	1.5	3.8	3	20	0.08	0.6	2.3	3.6	5.8	9.1	0.42	0.19
EACP61511	2.0	5.1	20	100	0.57	4.3	3.0	4.8	7.6	12.2	0.55	0.25
EACP61513	3.0	7.6	75	250	2.1	7.1	4.0	6.9	10.1	17.5	1.5	0.68
EACP61515	4.0	10.1	150	465	4.3	13.2	5.3	9.4	13.5	23.9	2.83	1.28
EACP61521	4.5	11.4	250	600	7.1	17.0	7.0	10.8	17.8	27.4	3.7	1.68
EACP61523	5.0	12.7	250	600	7.1	17.0	7.0	10.8	17.8	27.4	3.7	1.68
EACP61519	6.0	15.2	250	600	7.1	17.0	7.0	10.8	17.8	27.4	3.7	1.68
EACP61517	6.0	15.2	350	1100	9.9	31.1	6.6	12.0	16.8	30.5	5.67	2.57

EAVLR Series

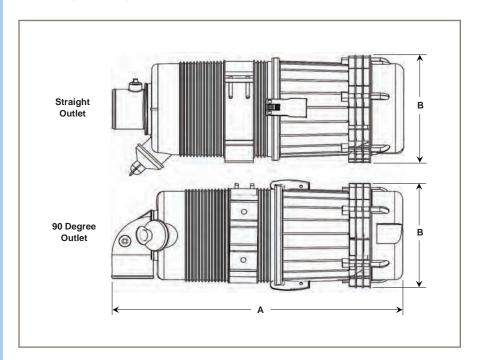
The VLR incorporates a proven dynamic precleaner and additional static precleaning action into a dual filter canister. They are available with straight or 90 degree outlet, a primary filter only, or with primary and safety filter. They can be mounted horizontally or vertically and rotated in any direction, as long as the dust evacuator valve is pointed downward.

Features

- High efficiency and dust holding capacity
- Durable high strength polymer composite construction
- Rust and corrosion resistant
- UV resistant
- Industry standard radial seal filter
- Intake flow rates from 50 to 700 cfm

EAVLR Series

Composite Very Low Restriction Heavy Duty Air Cleaners



					Initial R	estriction			0 11				В	
Part No.	Outlet Type	Safety Element	6 in	. H ₂ O	8 in.	H ₂ O	10 in	. H ₂ 0	Outle	t OD	Α	L	!	3
	.,,,,,		cfm	m³/min	cfm	m³/min	cfm	m³/min	in.	cm	in.	cm	in.	cm
EAVLR68193S	Straight	No	85	2.4	102	2.9	119	3.4	1.8	4.6	13.3	33.8	5.4	13.7
EAVLR68193S2	Straight	Yes	66	1.9	78	2.2	88	2.5	1.8	4.6	13.3	33.8	5.4	13.7
EAVLR68193	90°	No	74	2.1	88	2.5	98	2.8	1.8	4.6	12.6	32.0	5.4	13.7
EAVLR68193-2	90°	Yes	58	1.6	68	1.9	88	2.5	1.8	4.6	12.6	32.0	5.4	13.7
EAVLR68194	Straight	No	100	2.8	115	3.3	132	3.7	2.0	5.1	19.8	50.3	6.3	16.0
EAVLR68199S	Straight	Yes	85	2.4	100	2.8	114	3.2	2.0	5.1	19.8	50.3	6.3	16.0
EAVLR68190	90°	No	82	2.3	95	2.7	105	3.0	2.0	5.1	18.5	47.0	6.3	16.0
EAVLR68199	90°	Yes	75	2.1	88	2.5	97	2.7	2.0	5.1	18.5	47.0	6.3	16.0
EAVLR68197S	Straight	No	178	5.0	200	5.7	230	6.5	2.5	6.4	21.0	53.3	6.3	16.0
EAVLR68197S2	Straight	Yes	162	4.6	188	5.3	212	6.0	2.5	6.4	21.0	53.3	6.3	16.0
EAVLR68197	90°	No	145	4.1	170	4.8	188	5.3	2.5	6.4	20.6	52.3	6.3	16.0
EAVLR68197-2	90°	Yes	138	3.9	161	4.6	181	5.1	2.5	6.4	20.6	52.3	6.3	16.0
EAVLR68195S1	Straight	No	182	5.2	214	6.1	238	6.7	3.0	7.6	20.4	51.8	8.2	20.8
EAVLR68195S	Straight	Yes	166	4.7	194	5.5	222	6.3	3.0	7.6	20.4	51.8	8.2	20.8
EAVLR68195-1	90°	No	160	4.5	185	5.2	209	5.9	3.0	7.6	21.0	53.3	8.2	20.8
EAVLR68195	90°	Yes	150	4.2	177	5.0	194	5.5	3.0	7.6	21.0	53.3	8.2	20.8
EAVLR68191	Straight	No	310	8.8	360	10.2	410	11.6	4.0	10.2	17.8	45.2	10.0	25.4
EAVLR68198-1	Straight	No	510	14.4	580	16.4	670	19.0	5.0	12.7	32.0	81.3	14.3	36.3
EAVLR68189-2	Straight	Yes	475	13.5	550	15.6	625	17.7	5.0	12.7	32.0	81.3	14.3	36.3
EAVLR68198	Straight	No	520	14.7	650	18.4	730	20.7	6.0	15.2	32.0	81.3	14.3	36.3
EAVLR68196-3	Straight	Yes	510	14.4	600	17.0	675	19.1	6.0	15.2	32.0	81.3	14.3	36.3

EAVLR Replacement Filters

Composite Very Low Restriction Heavy Duty Air Cleaners



Part No.	Primary	Safety
EAVLR68193S	EAPE68300	N/A
EAVLR68193S2	EAPE68300	EASE68340
EAVLR68193	EAPE68300	N/A
EAVLR68193-2	EAPE68300	EASE68340
EAVLR68194	EAPE68310	N/A
EAVLR68199S	EAPE68310	EASE68350
EAVLR68190	EAPE68310	N/A
EAVLR68199	EAPE68310	EASE68350
EAVLR68197S	EAPE68320	N/A
EAVLR68197S2	EAPE68320	EASE68360
EAVLR68197	EAPE68320	N/A
EAVLR68197-2	EAPE68320	EASE68360
EAVLR68195S1	EAPE68320	EASE68360
EAVLR68195S	EAPE68320	EASE68360
EAVLR68195-1	EAPE68320	N/A
EAVLR68195	EAPE68320	EASE68360
EAVLR68191	EAPE68191*	N/A
EAVLR68198-1	EAPE68410-1*	N/A
EAVLR68189-2	EAPE68410-1*	EASE68410-2*
EAVLR68198	EAPE68410-1*	N/A
EAVLR68196-3	EAPE68410-1*	EASE68410-2*

^{*}For special order call Racor.

EAF Series

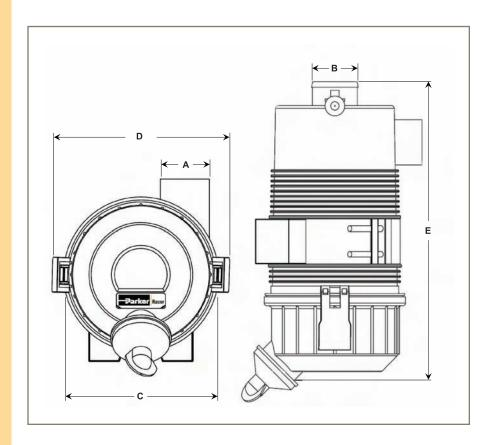
Heavy duty equipment requires heavy duty engine air intake filtration. Heavy duty composite air cleaners are designed and built to meet the requirements for gasoline and diesel powered agricultural, construction, turf care, forestry, and mining equipment. Designed for high dust environments with excessive vibration and extreme temperatures. Composite air cleaners are the economical choice for your heavy duty applications.

Features

- High efficiency dust holding capacity
- UV resistant high-strength polymer composite
- Tool-less service
- Working temperature -40°C to 100°C (-40°F to 212°F)
- Industry standard radial seal filter
- Mounted vertically or horizontally
- Spring loaded mounting bracket
- Dual position restriction indicator port mounting

EAF Series

Composite Heavy Duty Air Cleaners



			Flow R	ate at Ir	nitial Rest	triction		1	4	I	3	(С		D E		
Part No. Safety Element	6 in	H ₂ O	8 in. H ₂ O		10 in. H ₂ 0 O.		O.D.	O.D. Inlet O.D. C		. Outlet							
		cfm	m³/min	cfm	m³/min	cfm	m³/min	in.	cm	in.	cm	in.	cm	in.	cm	in.	cm
EAF68110	No	75	2.1	90	2.5	105	3.0	2.0	5.1	1.8	4.6	4.8	12.2	6.1	15.5	9.0	22.9
EAF68111	Yes	65	1.8	75	2.1	85	2.4	2.0	5.1	1.8	4.6	4.8	12.2	6.1	15.5	9.0	22.9
EAF68120	No	100	2.8	115	3.3	130	3.7	2.0	5.1	2.0	5.1	5.8	14.7	7.1	18.0	13.4	34.0
EAF68130	Yes	90	2.5	105	3.0	115	3.3	2.0	5.1	2.0	5.1	5.8	14.7	7.1	18.0	13.4	34.0
EAF68132	No	150	4.2	175	5.0	195	5.5	2.5	6.4	2.5	6.4	6.9	17.5	8.2	20.8	14.1	35.8
EAF68133	Yes	145	4.1	165	4.7	185	5.2	2.5	6.4	2.5	6.4	6.9	17.5	8.2	20.8	14.1	35.8
EAF68140	No	160	4.5	190	5.4	210	5.9	3.0	7.6	3.0	7.6	7.2	18.3	8.6	21.8	14.6	37.1
EAF68150	Yes	150	4.2	170	4.8	190	5.4	3.0	7.6	3.0	7.6	7.2	18.3	8.6	21.8	14.6	37.1
EAF68160	No	250	7.1	290	8.2	325	9.2	3.8	9.7	3.5	8.9	8.4	21.3	9.7	24.6	15.6	39.6
EAF68170	Yes	225	6.4	260	7.4	280	7.9	3.8	9.7	3.5	8.9	8.4	21.3	9.7	24.6	15.6	39.6
EAF68175	No	375	10.6	425	12.0	475	13.5	4.5	11.4	4.0	10.2	10.6	26.9	11.9	30.2	19.1	48.5
EAF68175-1	Yes	325	9.2	375	10.6	425	12.0	4.5	11.4	4.0	10.2	10.6	26.9	11.9	30.2	19.1	48.5
EAF68178	No	600	17.0	685	19.4	770	21.8	6.0	15.2	5.0	12.7	12.2	31.0	13.5	34.3	22.0	55.9
EAF68179	Yes	500	14.2	565	16.0	630	17.8	6.0	15.2	5.0	12.7	12.2	31.0	13.5	34.3	22.0	55.9
EAF68182	No	800	22.7	910	25.8	1060	30.0	7.0	17.8	6.0	15.2	15.5	39.4	16.8	42.7	21.5	54.6
EAF68185	Yes	710	20.1	830	23.5	960	27.2	7.0	17.8	6.0	15.2	15.5	39.4	16.8	42.7	21.5	54.6

EAF Series Air Cleaner

Replacement Filter Guide



Part No.	Primary	Safety
EAF68110	EAPE68300	N/A
EAF68111	EAPE68300	EASE68340
EAF68120	EAPE68310	N/A
EAF68130	EAPE68310	EASE68350
EAF68132	EAPE68315	N/A
EAF68133	EAPE68315	EASE68355
EAF68140	EAPE68320	N/A
EAF68150	EAPE68320	EASE68360
EAF68160	EAPE68330	N/A
EAF68170	EAPE68330	EASE68370
EAF68175	EAPE68332	N/A
EAF68175-1	EAPE68332	EASE68372
EAF68178	EAPE68630	N/A
EAF68179	EAPE68630	EASE68631
EAF68182	EAPE68645	N/A
EAF68185	EAPE68645	EASE68638

The CCV outlet is connected to the engine's combustion air inlet via an air intake connector where filtered blowby gas is recycled through the combustion process. Oil collected in the CCV sump is returned to the crankcase through a hose and a drain check valve.

The Racor marine air filter/silencer removes contaminants introduced into the air from both outside and inside the vessel. Sand, salt, carpet fibers and other contaminants are trapped in the oil-impregnated filter media. Turbo noise is reduced by the unique design of the air filter/silencer housing.

Marine Air Filter	CCV Model		
AF M408512	CCV4500		
AF M501012	CCV6000		
AF M601212	CCV8000		
AF M701212	CCV12000		



Marine Air Filter/Silencers

- Reduces noise up to 10 db
- Can integrate Racor CCV systems
- Corrosion resistant
- Cleanable air filter
- No tools needed for servicing
- Compact design



Marine Air Filter Assembly

In order to determine the correct marine air filter application, you will need to know the marine air filter rating (AFR). You will need to provide the hose connection to turbo. Verify that the marine air filter dimensions will fit into your engine room.

In addition, note the dimensions of the marine air filter outlets and the Racor CCV connector barb outside diameter from the chart in the Marine Air Filter Kit installation Section to ensure the correct installation for your engine. However, the marine air filters typically correspond with the following CCV Models (see chart on right).

4-cycle engines: AFR = HP x 2.0 2-cycle engines: AFR = HP x 2.5

Example

- DDC 12V92TA DDEC
 (2-cycle twin turbo):
 826 hp x 2.5 = 1032.5 AFR
 (1) AF M501012 per turbo
- 1110 hp x 2.5 = 1387.5 AFR per turbo = AF M601212
- CAT 3196 (4-cycle twin turbo): 660 hp x 2.0 = 1320.0 AFR = (1) AF M601212

Note: If AFR is close to maximum capacity of the marine air filter as listed below, use the next size larger.









Specification	AF M408512	AF M501012	AF M601212	AF M701212		
Max. Air Flow*	800 cfm / 377.6 lps	1200 cfm / 566.3 lps	1600 cfm / 755.1 lps	2000 cfm /944 lps		
Outlet Diameter	4.0 in. (10.2 cm)	5.0 in. (12.7 cm)	6.0 in. (15.2 cm)	7.0 in. (17.8 cm)		
Filter	AF M8040	AF M8050	AF M8060	AF M8070		
Length	12.5 in. (31.8 cm)	12.5 in. (31.8 cm)	12.5 in. (31.8 cm)	12.5 in. (31.8 cm)		
Depth	9.6 in. (24.4 cm)	11.1 in. (28.2 cm)	13.5 in. (34.3 cm)	13.5 in. (34.3 cm)		
Hose Barb Size	1.0 in. (2.5 cm)	1.3 in. (3.3 cm)	1.3 in. (3.3 cm)	1.3 in. (3.3 cm)		
Weight	4.2 lbs (1.9 kgs)	5.0 lbs (2.3 kgs)	8.0 lbs (3.6 kgs)	8.0 lbs (3.6 kgs)		
CCV Hose Barb	1.0 in. (2.5 cm) O.D.	1.3 in. (3.3 cm) O.D.	1.3 in. (3.3 cm) O.D.	1.0 in. (2.5 cm) 1.3 in. (3.3 cm) O.D.		
Operating Temperature	-40°F +240°F / -40°C +116°C					

^{*}Values given are cubic feet per minute (cfm) and liters per second (l/s).

Air Filter Replacements







Part No.	Competitive Part Number	Dimensions (In) (DxHxD)
AF M8145	CD170	10x8x10
AF M8120	CD173	7.5x5x7.5
AF M8121	CD174	7.5x6x7.5
AF M8122	CD175	7.5x7x7.5
AF M8126	CD178	7.5x10x7.5
AF M8010	CD180	3" Air Separator Filter
AF M8146	CD181	10x10x10
AF M8153	CD183	12x12x12
AF M8037	CD184	9x14x6.875
AF M8152	CD186	12x7x12
AF M8026	CD190	7.5x10x5.125
AF M8025	CD195	7.5x8x5.125
AF M8034	CD196	9x9x7
AF M8033	CD197	9x12x6.88
AF M8134	CD200	9x9x9
AF M8133	CD201	9x12x9
AF M8141	CD202	10x6x10
AF M8156	CD204	12x8x12



Racor offers direct replacements for the intake air filter operation of competitive air filters/ silencers. Also available is the replacement filter for the vacuum limiter air separator.

The filter media for all replacement filters is an oil-impregnated cotton gauze and is sandwiched between pleated, epoxy-coated aluminum wiremesh polyurethane sealed surfaces. This product is cleanable and must be oiled before using.



Air Filter Cleaning Kit

To be used for washing and reoiling Racor cleanable air filters. Part Number: **AF M82006**



Filter Service Indicator

"Filter Minder" Service
Indicator is a precision
Airflow Restriction
Gauge designed to
take the guesswork
out of air cleaner
filter replacement. Its
operation is simple and
virtually foolproof.

As dirt captured by the filter cartridge gradually builds up, the system pressure drop increases and is indicated by the Filter Minder on an easy-to-read scale.

The indicator locks up at the point of maximum restriction so readings can be taken with or without the engine running. When the desired changeout point is reached, the filter cartridge is easily reset by simply pushing the button at the bottom of the unit.

This indicator works equally well on both gasoline and diesel equipment.

Economical – Saving one filter change-out can more that cover the cost of the Service Indicator. It's a small price for a potentially large gain year after year.

Standard Filter Monitor Part Numbers

Part No.	Range ^c	Description
400033015 ^A	8-15	Direct Mount
400033020 ^A	8-20	Direct Mount
400033025 ^A	8-25	Direct Mount
014440001 ^A	8-25	Direct Mount w/ 90° fitting
072604000 ^B	4-25	Remote Mount
076248001 ^A	8-25	Dash Mount

- A Unit standard with a 1/8"-27 NPT straight fitting.
- ^B Unit standard with a 90° coupling and 10' hose.

Filter Monitor/Single Latching Position

Part No.	Range (In. water vac.)					
500198020	20					
500198025	25					
Accessories						
Part No.	Description					
400034000	90° fitting (Adapts to straight fitting)					

Cabin Air Filters

Presently, 40% of all vehicles in use have a cabin air filter installed. These filters are used to remove dust, pollen, mold spores, engine exhaust and other gases from the cabin air. The filter should be changed out every 15,000 miles. By servicing the filter, the heater and evaporator will be protected from corrosion and the air in the cabin compartment will be more healthy for the occupants.

Ford Applications						
AFC2001	Standard Cabin Air Filter					
AFC2000	Cabin Air Filter + Odor Removal					
GM/Chevy Applications						
AFC1001	Standard Cabin Air Filter					
AFC1000	Cabin Air Filter + Odor Removal					

Low-Resistance Flexible Air Inlet Fitting and Clamps

Rubber elbows, adapters and clamps provide positive sealing, minimal airflow restriction and easy servicing.

Flexible air inlet fittings are made of high-quality EPDM rubber, and provide minimum airflow restriction between the air cleaner and engine air inlet. Their flexibility simplifies both installation and service. Stainless steel adjustable clamps assure a positive seal and ease of service.



Air Inlet Clamps



TireSaver

Nitrogen Tire Inflation Systems



Savings of \$31,250 per year based on a labor rate of \$50 per hour and 250 work days per year, by inflating tires with nitrogen.

Part Number Description		N2 Flow @ 95% purity, 145 psig, scfm	Maintenance Kit		
TS051-00BCB0	Portable w/ Auto Inflator	5.1	MKTS123		
TS076-00BCB0	Portable w/ Auto Inflator	7.6	MKTS123		
TS123-00BCB0	Portable w/ Auto Inflator	12.3	MKTS123		
TS076-0000A0	Tank-mount Unit	7.6	MKTS123		
TS123-0000A0	Tank-mount Unit	12.3	MKTS123		
TS076-000000	Wall-mount Unit	7.6	MKTS123		
TS123-000000	Wall-mount Unit	12.3	MKTS123		
TS20F	Cabinet Unit	19.9	MKTS20F*		
TS34F	Cabinet Unit	34.0	MKTS34F*		
MTS06	Mobile Unit	6.0	MKMTS*		
MTS12	Mobile Unit	12.0	MKMTS*		

^{*}For special order call Racor.

TireSaver Accessories



Separators C02-2367 (1/4") F602-12EJQ/MY (3/4")



Rubber Hoses B04-0400 (12') B04-0401 (24') B04-0407 (35')



Nitrogen Storage Tank TS-30G (30 gal) TS-60G (60 gal) TS-120G (120 gal) TS-240G (240 gal)



Trolley Autoinflator TS89TRL-4



Wall Mount Autoinflator TS89XDB-G



Digital Nitrogen Analyzer TS-02A



Plastic Caps (2000) B04-0190



Chrome Caps (500) TS-CHVC-B



Replacement Chucks (4) B04-0357

Customer Testimonials

- Long Haul Fleet Owner

 "I don't have to waste time during routine maintenance topping off tires, just a quick check does it. It's a real time saver." "As a result of filling tires with nitrogen, we save about one half hour per PM for each truck"
- Auto Transport Fleet Owner

 "With reduced blowouts, I have saved significant costs in fewer damaged custom automobiles and axles, brake systems and tie down rollers on my trucks"
- Small Auto Transport Fleet
 "We reduced blow outs from
 15 per month to just 2 by using
 nitrogen"
- Chief of Police
 "Nitrogen eliminated an
 uneven wear problem we had
 with our vehicles"

The portability of the Racor TireSaver allows truck owners and maintenance personnel to bring the nitrogen straight to any vehicle in a quick and safe manner. Nitrogen will help to extend tire life by reducing premature failure of tires. The causes of premature tire failure which are affected by oxygen include:

- Rubber deterioration by oxidation
- Rim corrosion
- Under-inflation
- Overheating
- Pressure increase due to heat build up
- Uneven wear due to improper inflation

Tires are one of the primary costs of operating a fleet of vehicles. Tire costs include procurement, maintenance and the cost of blowouts.

Parker Hannifin Corporation

Filtration Group

Global Headquarters

6035 Parkland Boulevard Cleveland, OH 44124-4141 T 216 896 3000, F 216 896 4021 www.parker.com

North America

Compressed Air Treatment Filtration & Separation/Balston

242 Neck Road Haverhill, MA 018350723 T 978 858 0505, F 978 858 0625 www.parker.com/balston

Filtration & Separation/Finite

500 Glaspie Street, PO. Box 599 Oxford, MI 483715132 T 248 628 6400, F 248 6281850 www.parker.com/finitefilter

Airtek

4087 Walden Avenue Lancaster, NY 14086 T 716 685 4040, F 716 685 1010 www.airtek.com

domnick hunter NA Sales Co.

5900-B Northwoods Parkway Charlotte, NC 28269 T 704 9219303, F 704 921-1960 www.domnickhunter.com

Engine Filtration & Water Purification

Racor

3400 Finch Road, PO Box 3208 Modesto, CA 95353 T 209 521 7860, F 209 529 3278 www.parker.com/racor

Racor

850 North West St., PO Box 6030 Holly Springs, MS 38635 T 662 252 2656, F 662 274 2118 www.parker.com/racor

Racor

302 Parker Drive Beaufort, SC 29906 T 843 846 3200, F 843 846 3230 www.parker.com/racor

Racor -- Village Marine Tec.

2000 West 135th Street Gardena, CA 90249 T 310 516 9911, F 310 538 3048 www.villagemarine.com

Hydraulic Filtration

Hvdraulic Filter

16810 Fulton County Road #2 Metamora, OH 435409714 T 419 644 4311, F 419 644 6205 www.parker.com/hydraulicfilter

Process Filtration

Process Advanced Filtration

2340 Eastman Avenue
Oxnard, CA 93030
T 805 604 3400, F 805 604 3401
www.parker.com/processfiltration

© 2009 Parker Hannifin Corporation 7539 Rev E (April 2009)

Europe

Compressed Air Treatment

domnick hunter Industrial

Dukesway, Team Valley Trading Estate Gateshead, Tyne & Wear England NE11 OPZ T +44 (0) 191 402 9000, F +44 (0) 191 482 6296 www.domnickhunter.com

Hiross Zander

Padova Business Unit

Strada Zona Industriale 4 35020 S. Angelo di Piove Padova, Italy T +39 049 9712 111, F +39 049 9701 911 www.dh-hiross.com

Hiross Zander Essen Business Unit

Zander Aufbereitungstechnik GmbH Im Teelbruch 118 D-45219 Essen, Germany T +49 2054 9340, F +49 2054 934164 www.zander.de

Parker Gas Separations

Oude Kerkstraat 4 P O Box 258 4870 AG Etten- Leur, Netherlands T +31 76 508 5300, F +31 76 508 5333

Engine Filtration & Water Purification

Racor

Shaw Cross Business Park Churwell Vale Dewsbury, WF12 7RD England T +44 (0) 1924 487000, F +44 (0) 1924 487038 www.parker.com/rfde

Racor Research & Development

Parker Hannifin GmbH & Co KG Inselstrasse 3 – 5 70327 Stuttgart Germany T +49 (0)711 7071 290-0, F +49 (0)711 7071 290 -70 www.parker.com/racor

Hydraulic Filtration

Hydraulic Filter

Stieltjesweg 8, 6827 BV P.O. Box 5008 6802 EA Arnhem, Holland T +31 26 3760376, F +31 26 3643620 www.parker.com/eurofilt

Urjala Operation, Finn Filter

Salmentie 260 31700 Urjala as Finland T +358 20 753 2500, F +358 20 753 2501 www.parker.com/fi

Condition Monitoring Center

Brunel Way Thetford, Norfolk IP 24 1HP England T +44 1842 763299, F +44 1842 756300 www.parker.com/cmc

Process Filtration

domnick hunter Process

Durham Road, Birtley Co. Durham, DH3 2SF England T +44 (0) 191 410 5121, F +44 (0) 191 410 5312 www.domnickhunter.com

Asia Pacific

India

Plot EL 26, MIDC, TTC Industrial Area Mahape, Navi Mumbai 400 709 India T +91 22 5613 7081, 82, 83, 84, 85 F +91 22 2768 6618 6841 www. parker.com/india

Japan

626, Totsuka-cho, Totsuka-ku Yokohama-shi, 244-0003 Japan T +81 45 870 1522, F +81 45 864 5305 www.parker.com/japan

Korea

1-C Block, Industrial Complex of Jangan, 615-1, Geumui-Ri Jangan-Myeon, Hwaseong-City Gyeonggi-Do, Korea T +82 31 359 0771, F +82 31 359 0770 www.parker.com/korea

Malaysia

domnick hunter

Lot 558A, Jalan Subang 3
Off Persiaran Subang
Sungai Penaga Industrial Park
47610 Subang Jaya
Selangor Darul Ehsan, Malaysia
T +60 3 5638 1476, F +60 3 5638 1527
www.parker.com/malaysia

Shanghai

280 YunQiao Road JinQiao Export Processing Zone Shanghai 101206 China T +86 21 5031 2525, F +86 21 5834 3714 www.parker.com/china

Singapore

No. 11 4th Chin Bee Road Jurong Town, Singapore 619702 T +65 6887 6330, F +65 6261 4929 www.parker.com/singapore

Thailand

1023 3rd Floor, TPS Building Pattanakam Road, Suanluang, Bangkok 10250 Thailand T +66 2717 8140, F +66 2717 8148 www.parker.com/thailand

Latin America

Parker Comercio Ltda. Filtration Division

Estrada Municipal Joel de Paula 900 Eugenio de Melo, Sao Jose dos Campos CEP 12225390 SP Brazil T +55 12 4009 3500, F +55 12 4009 3529 www.parker.com/br

Africa

Parker Hannifin Africa Pty Ltd

Parker Place, 10 Berne Avenue, Aeroport Kempton Park, 1620 South Africa T +27 11 9610700, F +27 11 3927213 www.parker.com/eu

