

# Lube Filtration





Overview	66
Diesel Engine Lube Filtration	
Diesel Lube Oil Trends & Changes	
Full Flow, By-pass orTwo-Stage Filtration	
Filter Media	
What's Right For Your Engine?	70
Extended Service Oil and Filters	71
Donaldson Endurance™ PLUS Lube Filters with	
Additive Replenishment Technology	72
Donaldson Endurance™ Lube Filters	
Extended Oil Drain Intervals Oil	73
Oil Analysis	74
Filtration Systems - Standard or Modular Designs	76
By-pass Filtration: 118 mm diameter / Oil Flow Rate: 1.75 gpm / 6.62 lpm	
Full Flow Filtration: 93 mm diameter / Oil Flow Rate: 20 gpm / 76 lpm	78
Full Flow Filtration: 118mm diameter Oil Flow Rate: 45 gpm / 170 lpm	79
Spin-on Lube Filters	80
Cartridge Lube Filters	86
Competitive Filters to Donaldson Endurance™	90



### **Diesel Engine Lube Filtration**

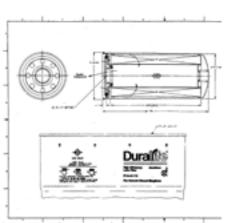
So much of the developed world's infrastructure can be attributed to the application of the diesel engine. The evolution of the diesel engine has been significant since first patented by Rudolph Diesel in

1892, however the working principle remains constant. Much the same can be said of the lube or oil system within the modern diesel engine. The lube system functions as the central circulatory system to these powerhouses in order to keep them running at top performance. While the internal demands continue to evolve, the basic principles remain the same.



Today's diesel engines are tasked with running more efficiently while leaving a smaller impact on the surrounding environment. These demands continue to drive significant changes to engines and the supporting components. Lube filtration engineers continue to introduce technology to keep these lube systems functioning at top performance while helping improve the environment through longer oil drain intervals and the introduction of green materials.

Donaldson introduced three extended life lube filters in the early 1980s for three popular U.S. engine



makes: Detroit
Diesel, Cat,
and Cummins.
Extended
service in 1984
was primarily
focused on a
more robust
filter that would
last through
an extended
mileage interval.

Engineering drawing of our first high efficiency, long life lube spin-on

Emission control technologies such as exhaust gas recirculation (EGR), diesel particulate filtration (DPF), and the introduction of closed crankcase ventilation (CCV) have a direct impact on the lube system. Today's oil is asked to handle more contamination for extended periods of time. A well designed lube filtration system is engineered up front with overall engine strategy in mind to provide maximum protection. The benefits of this up front design have resulted in enhanced filtration medias and inclusion of traditionally separate components into a streamlined system.

Understanding end user needs is a commitment Donaldson takes seriously. It is with this in mind that we strive to offer design flexibility to meet field application needs. Longer life medias, extended oil drain products, and traditional product offerings are combined to provide a solution for every diesel engine application.

## **Diesel Lube Oil Trends & Changes**

#### **Changes in Lube Oil Systems**

- Increased EGR rates, soot & acid
- Crankcase ventilation less oil consumption, thereby less make up oil added and oil has to work harder
- Improved cleanliness for tighter component clearances
- Typical contaminants
- Design strategies (bypass over-pressure valves, cold flow)

#### Changes in end user oils

- CJ-4 vs. Cl-4 Plus
- Increased levels of fuel dilution due to alternate fuels
- New contaminants due to alternate fuels
- Low SAPS oil compatible with emissions aftertreatment systems

#### Filtration requirements evolving as a result

- Trend towards "green" cartridge filter
- System approach, integration of components such as oil coolers
- Enhanced protection while maintaining service intervals (bypass or secondary filters, extending service intervals & durable medias)

# Full Flow, By-pass or Two-Stage Filtration

The difference between the various lube filter configurations can be confusing. There are conflicting views in the industry as to which option is best. There are three common filtration approaches. A brief explanation of each is below.

#### **Full Flow Filtration**

Full flow filters receive near 100% of the regulated flow in an engine lube system. Full flow filters provide essential engine protection for maximum cold flow performance and filter life. Most lube filters available today are full flow.

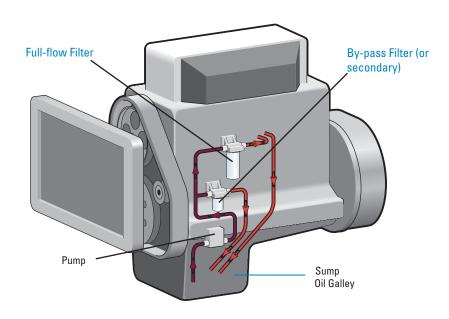
#### **By-pass (secondary) Filtration**

By-pass filtration is when a small portion of the system's oil flow – usually 5-10% – is diverted back to the sump or oil pan before reaching the primary filter. A bypass filter captures smaller particles than the full flow. Because of the increased efficiency of a bypass filter, they are more restrictive. To optimize restriction, a bypass filter should be located in a separate flow path, as illustrated on the right.

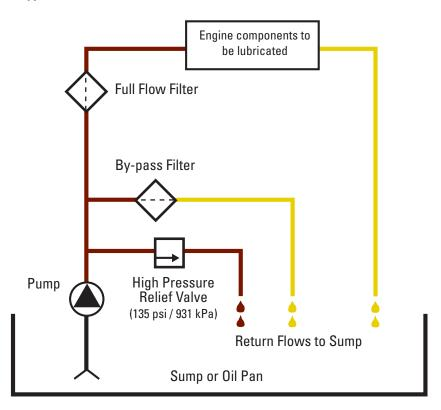
#### **Two-stage Filtration**

A two-stage filter design attempts to combine the features of both a full flow and by-pass filter. The two-in-one design significantly increases restriction, causing shorter filter life and decreased cold flow performance. Poor cold flow performance starves the engine of oil during start up, leaving the engine temporarily unprotected. This will lead to increased engine wear that may result in premature repairs or even engine replacement.

#### **Typical Engine Lube Filtration System**



#### **Typical Lube Circuit**





#### Filter Media


Lube filter medias are available to meet the most stringent of engine lube system design challenges. Donaldson engineers have a history of development and application of media technology that exceeds application cleanliness and service life expectations. In fact, Donaldson was the first company to introduce fully synthetic media's to the engine lube market in the early 1980's. This media is now commonly adopted for extended life or enhanced engine protection needs.

New lube media types are constantly under evaluation in our internal laboratories and in controlled field testing. Please contact Donaldson for additional options that may better suit the needs of your application.

#### **Cellulose (traditional media)**

Engine lube filter media is most commonly a pleated cellulose base material. This media effectively combines an application's efficiency and capacity requirements while maintaining cost effectiveness.

As oil flows through media, large contaminant is captured on the surface (or dirty side) of the filter while smaller contaminant becomes embedded in the underlying media layer. Industry filtration performance standards, i.e., ISO 16889, are used to determine a performance rating. The combination of the size of the particles and number of particles that pass completely through the media are measured as a "beta ratio" function. The filtration performance characteristics of a lube system are typically specified by the engine manufacturer.








#### Synthetic Blend (cellulose & synthetic media)


This media is a blend of cellulose and synthetic media technologies. It utilizes the best attributes of both media fiber types to achieve an improved cost to performance ratio for more demanding applications than a cellulose only media can achieve.

This media provides the consistency of layered fibers to capture coarse contaminant coupled with the affordability of cellulose to deliver an efficient and effective performance alternative to traditional cellulose media.



#### Synteq™ Media (full synthetic media)

This engine lube filter media is constructed of layered, micro-fiberglass synthetic fibers and is trademarked Synteg™. It provides enhanced durability for extended drain intervals while maintaining or improving efficiency and capacity. Donaldson Synteq™ lube media also offers lower restriction. Low restriction allows better flow which ensures component protection over a larger range of engine conditions.





#### **Lube System Profile**

At the end of this publication is a "tear-out" profile form for you to use to convey your system needs to Donaldson engineers.

The system profile has a list of all the design considerations required for proper engineering review to determine which Donaldson lube system would be the optimum solution.

- Lube system characteristics oil flow rate, oil pressure, and temperature
- Filter change interval
- System functions including pressure regulators, bypass valve settings and anti-drain back
- Mechanical performance requirements - pressure, fatigue and vibration
- Filtration performance and test conditions
- Fitting and servicing considerations

As with most manufacturers, custom solutions require minimum annual production volumes and design and development phases.



#### What's Right For Your Engine?


As you develop the future design of your engine or application, it is important to consider the filtration system. Depending on your objectives, it may be beneficial to choose from a catalog offering or partner with Donaldson for a filtration solution tailored to your needs.

#### Reasons to Select a Standard System

- No or low budget for engineering collaboration, development time or cost or component tooling
- Prefer to have parts readily available want to avoid manufacturing lead times (8-12 weeks) and not interested in warehousing service parts
- Have a need mix and match head assemblies with various filter performance choices
- End users would prefer an established brand for filtration

#### Reasons to Consider a Custom, Integrated System

- Engine design team is integrating new components that require a higher degree of filtration
- Looking for a system that does more; may include sensors, pumps, and/or heaters
- Have budget for engineering collaboration, development time/cost
- Interest in component / supplier consolidation – solutions that bridge a wide range of engine/vehicles
- Offering a unique solution with ease of maintenance



**70** • Engine Liquid Filtration





#### **Extended Service Oil and Filters**

Donaldson introduced three extended life lube filters in the early 1980s for three popular U.S. engine makes: Detroit Diesel, Cat and Cummins. Extended service in 1983 was primarily focused on a more robust filter that would last through an extended mileage interval.

Today, extended service filters are expected to last to the next oil change - in some cases this is double or triple traditional spin-on lube filters. Another major appeal with extended service filters is the "green" aspect – the use and disposition of fewer filters.

#### **Extended Service Oil Drains**

The key to any oil drain extension program is doing it safely to ensure not to create any harmful effects. The proper way to implement the change that is through oil analysis. Oil analysis measures critical oil parameters to ensure that the oil quality and is critical to establishing a extended drain.



Donaldson Endurance Kit (EOA7376) is Ideal when looking to extend oil drain intervals

#### **Oil Considerations & Extended Drain Filters**

Today's mineral based oils are completely adequate for most heavy duty driving conditions and user needs. The formulations have evolved to the point that the serious problems of the past (such as viscosity breakdown) are no longer of concern for most applications. Additionally, the ability to readily combine with today's additive packages and significantly lower price has helped mineral based oils remain the clear favorite.

Synthetic oils can perform better than mineral oils in extreme temperatures, both hot and cold. At sub-freezing temperatures, flow properties of synthetics are better. This means faster starts, and faster oil delivery through the engine. The benefit is better lubrication on start up and less work for your starting system. Synthetics are usually SAE 5W-40 / ISO VG 22-150 viscosity grade (mineral oils typically being SAE 15W-40/ISO VG 46-150) and allow a little better fuel economy (1-3%). However, driving habits have the most influence on fuel economy.

At high temperatures, synthetics are more oxidation resistant and less volatile than mineral oils. Less volatility can be a benefit, because less oil will be lost by evaporation, and may reduce the to top-off oil as frequently. High temperature oxidation resistance isn't always a benefit.

Many older diesel engines don't get hot enough to really challenge mineral oils that contain antioxidants. With more sophisticated emission control systems, engines may run hot enough to favor synthetic oil.

While there are clear benefits to synthetic oil, at least two drawbacks have hindered their wide spread adoption. The first issue is that synthetic oil has poor solubility for additives; making it harder to control for soot and Total Base Number (TBN) retention. All the while the base stock synthetic oil may remain useful, soot levels may exceed OEM guidelines or the oil may become too acidic. Secondly the price for synthetic oils is typically 3 – 4 times the cost of a comparable mineral oil. Combine the cost with the unlikely prospect of tripling an oil drain and synthetic oil becomes cost prohibitive.

#### **Extended Service Filters**

Donaldson has two filter types to support customers who are interested in extending oil drains.

The first is Donaldson Endurance™ filters for those who want to maintain oil health over the new drain interval and need a filter than can last as long as the oil.

The second is to to apply a Donaldson Endurance™ PLUS\* filter that will meet an oil change interval and maintain the oil additives. This filter type has Donaldson Additive Replenishment Technology – it is a concentrated additive inside the filter that slowly releases into the oil during the life of the filter.

Our Donaldson Endurance filters use Synteq™ media. Synteq™ is more effective than standard cellulose filter media at removing small contaminants, it improves lubricant flow and offers increased dirt holding capacity for the extended service.

Donaldson Endurance filters are direct replacements to standard filters – no system modifications and no special disposal requirements



# **Donaldson Endurance™ Lube Filters Help You Go the Extra Mile**Delivering Extended Service Intervals

Donaldson Endurance™ lube filters are designed for extended filter maintenance programs for heavy-duty truck and diesel engines. Just a simple cross reference of your current lube filter and you'll reduce oil consumption, increase engine protection and reduce operating costs.

For most lube filters, the secret to balancing efficiency, capacity and restriction is hidden underneath the surface. Donaldson Synteg<sup>™</sup> media technology provides the optimal balance of all three characteristics. Donaldson Endurance lube filters remove more than 90% of contaminants that are 10 microns or larger, compared to 50% or less for typical cellulose filters. At the same time, they deliver nearly double the contaminant carrying capacity of standard cellulose filters. Donaldson's fully synthetic Synteg media also delivers lower restriction to provide maximum oil flow.

Donaldson Endurance lube filters are designed specifically to provide longer filter life – a critical component of any extended filter maintenance program.







#### **Cross Reference**

### **Donaldson Endurance**<sup>™</sup> **Lube Filters**

These extended service filters are a direct replacements to existing OE filters and require no system modifications.

Application	Standard Donaldson	
Cat Engines	. P554004	.ELF7739
Cat Engines	. P554005	ELF7405
Cummins, Detroit Diesel		
Cummins Engines	. P553000	<b>ELF7300</b>
Cummins 3932217, 3908615	. P558615	<b>ELF7349</b>
Cummins 3903224, 3908616	. P558616	ELF7345
Cummins Signature & ISM	. P559000	<b>ELF7900</b>
Detroit Diesel Engines	. P550947	ELF7947
Detroit Diesel Series 60	. P552100	<b>ELF3998</b>
Mack	. P553191	<b>ELF7483</b>
Mercedes 0001802109	. P550769	<b>ELF7690</b>
Navistar 1819452C1	. P550367	ELF7367





#### **Extended Oil Drain Intervals**

#### Filter Manufacturers Council Technical Service Bulletin 98-1

Extended Oil Drain Intervals Oil service intervals are pre-determined by engine manufacturers (OEM's) and are designed to provide maximum engine protection under a wide variety of conditions. While a majority of equipment owners follow these guidelines there is a growing trend to extend oil service intervals beyond the OEM recommendations; However, Extended Oil Drain Intervals (EODI) are not for everyone. To fully understand the risks involved you must look at the key factors affecting EODI's.

Engine lubricating oil is often referred to as the life blood of the engine. This analogy is not made simply because the oil circulates through the engine but more importantly because the oil performs critical functions necessary to maintain engine performance and maximize useful service life. There are two basic types of oil available today: Mineral and Synthetic oils. While these oils are completely different in composition and beyond the scope of this service bulletin, they must still meet the American Petroleum Institutes (API) qualification criteria recommended by the engine manufacturers. There are many suppliers of oil in the market today and not all meet the stringent requirements of the API standard. Insuring your oil meets these requirements and understanding the factors affecting the engine oil is the first step before extending your oil service interval.

Equipment operating extremes of Heat, Cold, Idle Time, Airborne Contaminants, and Engine Load adversely affect engine oil. Excessive Heat will break down engine oil and create deposits in the engine adversely affecting engine life. Severe cold will limit the ability of the engine oil to lubricate at start-up and may add unwanted moisture and unburned fuel to the oil. Extended Idle Time can result in increased amounts of unburned fuel entering the oil resulting in oil dilution and inadequate lubrication. Extreme dust conditions may tax even the best air filtration system adding fine contaminants to the oil overloading the additive package that keeps them in suspension. Heavy loads on the engine can produce extra heat putting a greater demand on the cooling system and increasing the importance of cooling system maintenance during EODI's. Offroad operation will likely see more of these extremes than on-highway operation.

Engine designs today are cleaner burning with reduced emissions and make excellent candidates for extended oil drain intervals; However, most customers cannot afford to buy new equipment every year and normally fleets have a mixture of equipment varying in vintage and service life. As piston rings and valve guides wear in the engine, combustion by-products increase. These combustion by-products end up accelerating oil additive depletion and create harmful deposits on internal engine surfaces making the engine less likely to benefit from an EODI.

Oil filters remove contaminants from the oil before they generate wear on engine component surfaces. There are many filtration products offered in the industry today with some claiming to allow for extended oil drain intervals. The fact is, the filter alone will not extend the life of engine oil. The filter has one function, and that is to filter contaminants from the oil. While most filters today do an excellent job in filtering, the trend of extending oil drain intervals 2 to 3 times the normal service interval has pushed the materials used in the manufacture of filters to the limit. Adhesives, Rubber Compounds, Filter Media, and even the steel construction in spin-on filters needs to be designed to meet the extended period of time they are expected to be in service. Before considering an EODI make sure the filter manufacturer will warranty their product when used in this manner.

If after considering all the factors affecting extended oil drain intervals you feel your equipment is a candidate for EODI's you will need to develop a test program to determine what length EODI is right for your equipment. To determine the correct length EODI you must first implement an oil analysis program to develop history on each piece of equipment scheduled for extended oil service. This will allow you to determine if there is any usable life left in the oil. The primary indicators will be Silicon (dirt), Viscosity (Oil Film Strength), Soot (Combustion by-product), and Total Base Number (TBN). Most engine manufacturers have oil analysis guidelines. Typically you will want to keep your silicon within 15ppm of the initial oil sample, your Viscosity within

continued on next page...



the original oil grade specifications, Soot below 3%, and the TBN number above 3. Each piece of equipment will vary and the key is to look for trends in the analysis. If oil analysis indicates you can extend your service interval you then need to move out in steps. Oil analysis should continue at the normal service interval and in increments of 20% thereafter until the analysis shows the useful life of the oil deteriorating. Once the maximum limit on the oil is reached the change interval should be set at the mileage of the previous sampling prior to indications of oil deterioration. Example: Normal service interval = 16,000 miles (25,000 km). Oil analysis performed at 16,000 (25,000 km), 19,200 (30,000 km), 22,400 (35,000 km), 25,600 (40,000 km), and 28,800 (45,000 km). If oil analysis indicates problems at 28,800 (45,000 km) the change interval should be backed off to 25,600 miles (40,000 km). This will allow for variables in operation and environment.

Extended oil drain intervals are not without risk and short term cost savings benefits should be balanced equally with engine performance and reliability. With all of the factors affecting the engine oil it is easy to see why OEM's have traditionally been conservative in setting oil drain intervals. If you think your equipment is a candidate for EODI program, do some research. Check with your Filter, Engine, and Oil manufacturer for guidance. If you're not doing oil analysis, start a program. Review your filtration package and most of all understand the potential risks involved. If not properly implemented EODI short term savings are offset by expensive repairs and downtime further down the road. Always dispose of used engine oil and filters properly.

### **Oil Analysis**

Donaldson uses independent laboratories for oil analysis services and these labs are typically different from region to region. Each provides fast and accurate information about the status of your equipment. We only select labs and programs have have proven laboratory techniques and covers a wide range of systems and applications.

Typical oil analysis service includes evaluating the results of the tests we perform and providing detailed reports, including specific maintenance recommendations.

Vehicle owners use the data and recommendations to improve your preventive maintenance, reduce equipment downtime, and reduce your overall cost of lubricants by extending your oil drain intervals.

#### **Typical Oil Sampling Steps**

- Collect the oil sample with sampling device
- Complete a lab processing form
- Labeling the sample with vehicle id, hours, miles, etc.
- Send the sample to lab
- Lab returns results via mail or on-line.



### **Recommended Sampling Intervals**

#### **On-Road Engines**

Diesel 10,000 miles / oil change Gasoline 3,000 miles / oil change LPG 3,000 miles / oil change Non-Engines 20,000 miles / 500 hours

#### **Off-Road Engines**

Diesel 250 hours / oil change Gasoline 150 hours / oil change LPG 150 hours / oil change Non-Engines 500 hours / monthly



### Testing Kits for Fleets and Off-Road Vehicles and Equipment

Donaldson Endurance™ kit (EOA7376) is Ideal when looking to extend oil drain intervals



Use X007374 for routine oil analysis for diesel engines or hydraulic oil reports on wear metals and additives.



Details on what is analyzed and reported by the lab.

Kit	X007374	E0A7376
Metals, ppm by wt	•	•
Viscosity, cSt.	•	•
Water %	•	•
Fuel % by Infrared	•	
Fuel % by GC		•
Soot by Infrared	•	
Soot by LEM		•
Glycol (Coolant)	•	•

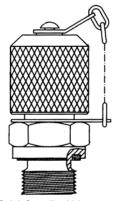
#### **Sampling Accessories**

These accessories can simplify your oil analysis during the normal maintenance routines.

- plastic tubing (P176433)
- sampling pump (P176431)



Sampling Pump & Plastic Tubing (sold separately in 100 ft. rolls)



Quick Sampling Valve.

#### Sample Processing/Reporting

Labs will request that you send your oil sample(s) as soon as possible after collecting. The oil samples do not "break down," but any long delay between sampling and analysis can be crucial if a unit is failing.

Once the oil sample reaches the lab, we will process it within 24 hours. You will be notified by phone/fax if critical conditions are present.

#### Features of the Report:

- Up to 6 sets of test results (current and 5 previous) displayed
- Spectrochemical and physical results underlined where applicable
- Full headings for all results





### **Lube Filtration Systems**

The following pages present Donaldson's catalog product offering for Lube Assemblies. Offering designed both bypass and full flow filtration.

Use the matrix below to determine the filtration system that best matches up with our fuel flow requirements and the key features for design and mounting on your engine.

#### **Filter Performance Choices**

The filter tables provide you with the separate filters that fit the same head assembly -- these differ by length and filter performance. Choices are presented by level of efficiency.



#### **Lube Filter Mix & Match Choices**

Mix and Match	Lube Filter Systems							
Families by Filter Diameter φ	Flow Range	Features						
93 mm / 3.54"	20 gpm / 76 lpm	Standard design for full flow filtration, top mount, single port head, spin-on filter						
110 mm / / CE"	1.75 gpm / 6.62 lpm @ 85 psi	Standard design for bypass filtration, side mount, single port heads, spin-on filter						
118 mm / 4.65"	45 gpm / 170 lpm	Standard design for full flow filtration, top mount, single port head, spin-on filter						

#### **Common Liquid Filtration Terms**

Spin On: Filter encased in a metal housing for easier service

Cartridge: These fit into a filter housing which is spun on into a filter head

Cellulose Media: Media from wood fibers

Synthetic Media: This media is comprised of man made fibers and typically results in a lower

pressure drop than cellulose media.

Housing: The place in which the cartridge filter fits into Micron (µm): The measurement of minute particles of dirt

Pressure Drop: The pressure difference between the upstream and downstream flow

Pressure Regulating Valve: regulates the pressure depending on the liquid force detected at

the end of the receiving piston

Sump or Oil Pan: crankcase or oil reservoir of an internal-combustion engine

Full Flow Lube Filter: filters the oil passing through the engine before it reaches the bearings Bypass Lube Filter: removes smaller particulates than would be removed by an engine's

normal filter, so that the need for additional oil or oil changes can be reduced

Baffle Plate or Thread Plate: mounted in the housing below the bearing will help retain the

grease where it is needed

## Oil Flow Rate: 1.75 gpm / 6.62 lpm @ 85 PSI

#### **Operating Pressure**

Up to 150 psi

#### **Oil Flow Rate**

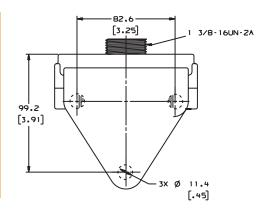
1.75 gpm / 6.62 lpm @ 85 PSI

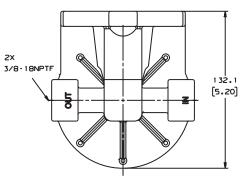
#### **Oil Compatibility**

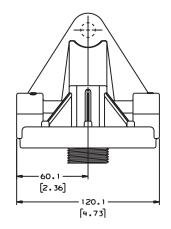
Head Part No.

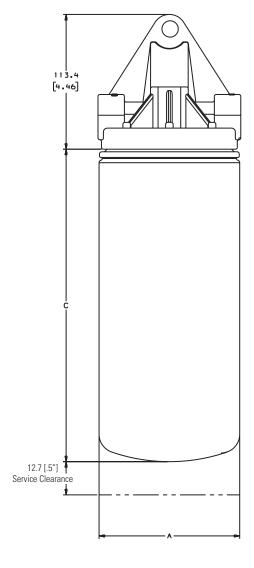
P174777

Compatible with petroleum based fluids (hydrocarbon) and up to 20% biodiesel









angle of view

Threaded stud not viewable, due to

Oute	r Dia.	Length		Part No.	Efficiency	Gasket C	uter Dia.	Gasket Inner Dia.		
IN	MM	IN MM			@ Micron	IN	MM	IN	MM	
4.65	118	10.24	260	P550777	99% @ 23	4.32	110	3.85	98	

# Lube Full Flow Filtration 93 MM (3.66") X 1"-12



## Oil Flow Rate: 20 gpm / 76 lpm

### **Operating Pressure**

Up to 150 psi

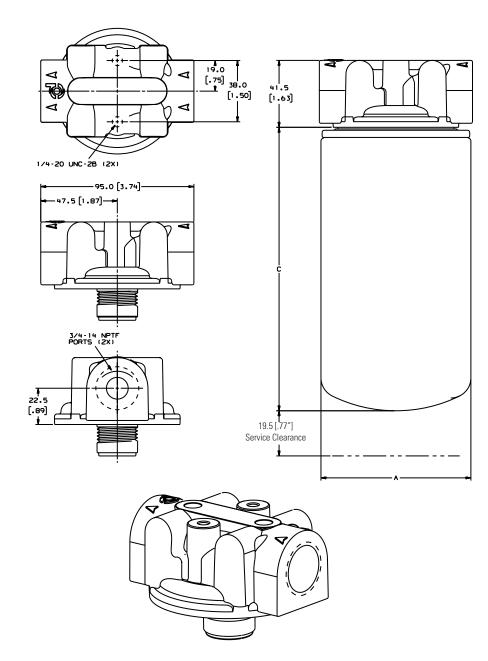
#### **Oil Flow Rate**

Up to 20 gpm / 76 lpm

### **Oil Compatibility**

Compatible with petroleum based fluids (hydrocarbon) and up to 20% biodiesel





A (Out	er Dia.)	Ler	ıgth	Part No.	Efficiency @ Micron		ter Relief ve Setting	Stand Tube	Gasket 0	uter Dia.	Gasket Inner Dia.	
IN	MM	IN	MM		@ IVIICIOII	PSI	Bar	Tube	IN	MM	IN	MM
3.66	93	5.35	136	P552819		18-23	1.30-1.60	No				
				P555680		18-23	1.30-1.60	No				
		6.85	174	P553712				No				
				P555616	99% @ 40			Yes	2.81	71	2.42	61
				P557207		7-10	0.50 -0.70	No				
		7.87	200	P553771		35	2.41	No				
3.74	95	5.47	139	P559418	1	36	2.48	No				
3.81	97	6.78	172	P558250		11-17	0.80-1.00	No				



## Oil Flow Rate: 45 gpm / 170 lpm

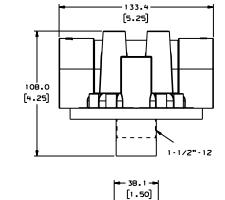
## **Operating Pressure** Up to 150 psi

#### **Oil Flow Rate**

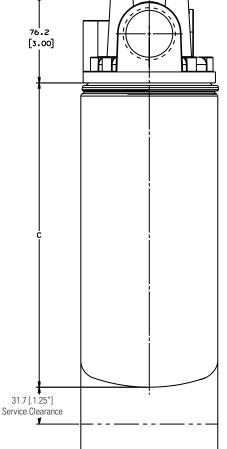
Up to 45 gpm / 170 lpm


#### **Oil Compatibility**

Compatible with petroleum based fluids (hydrocarbon) and up to 20% biodiesel

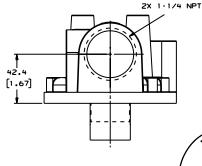


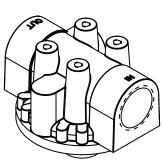
| 47.6 [1.88]











(A) Ou	ter Dia.	Len	igth	Oil Flo	w Rate	Part No.	Efficiency	Gasket C	luter Dia.	Gasket I	nner Dia.
IN	MM	IN	MM	gpm	lpm		@ Micron	IN	MM	IN	MM
4.65	118	6.22	158	25	95	P550947	99% @ 23	4.32	159	3.85	110
		6.22	158	25	95	ELF7947	99% @ 16	4.31	158	3.84	109
		7.83	199	30	114	P551381	99% @ 40	4.32	199	3.85	110
		8.94	227	35	132	P550671	99% @ 23	4.32	227	3.85	110
		10.24	260	45	170	ELF7670	99% @ 16	4.31	260	3.84	109
		10.24	360	45	170	P551670	99% @ 23	4.32	260	3.85	110

# Lube Filtration Spin-on Filters by Dimension



# **Spin-on Lube Filters**

Thread	0	D	Ler	ngth	Item No	Part	Efficiency @	Primary Application		ef Valve etting	GSKT	O.D.	GSK	T I.D.
	IN	MM	IN	MM		Description	Micron		PSI	Bar	IN	ММ	IN	ММ

							-							
						68 mm	/ 2.6	8" Dia. Family						
3/4-16	2.56	65	2.80	71	P502015	FULL FLOW	50% @ 20	TOYOTA 90915-03001, 90915-10001	11-17	0.80-1.00	2.46	62	1.94	49
	2.56	65	3.54	90	P502019	FULL FLOW	50% @ 20	TOYOTA 90915-03004			2.46	62	1.94	49
	2.56	65	3.35	85	P502070	FULL FLOW		NISSAN 1520853J00			2.46	62	2.06	52
	2.56	65	2.80	71	P550534	FULL FLOW		DATSUN, TOYOTA SUZUKI	11-17	0.80-1.00	2.46	62	1.94	49
	2.68	68	2.56	65	P502024	FULL FLOW	50% @ 20	BRIGGS & STRATON 492932, SUZUKI, DAI- HATSU, MAZDA	11-17	0.80-1.00	2.56	65	2.20	56
M20 x 1.5	2.68	68	3.34	85	P502007	FULL FLOW	50% @ 20	MITSUBISHI MD135737, 30A4000100	11-17	0.80-1.00	2.67	68	2.15	55
	2.68	68	3.35	85	P502047	FULL FLOW	50% @ 20	ISUZU 94314263			2.58	66	2.15	55
	2.68	68	3.35	85	P502057	BYPASS	50% @ 20	MAZDA FEY014302			2.56	65	3.03	77
	2.68	68	2.56	65	P502062	FULL FLOW	50% @ 20	KIA			2.58	66	2.17	55
	2.68	68	3.35	85	P502063	FULL FLOW	50% @ 20	MAZDA JEY014302	11-17	0.80-1.00	2.58	66	2.15	55
	2.68	68	2.56	65	P502067	FULL FLOW	50% @ 20	NISSAN, MAZDA, MITSUBISHI	11-17	0.80-1.00	2.56	65	2.19	56
	2.69	68	2.78	71	P551783	FULL FLOW		HONDA 15410MM90003			2.42	61	2.23	57
						76 mm	/ 3.0	0"Dia. Family						
3/4-16	2.92	74	3.40	86	P552430	FULL FLOW	50% @ 24	Harley-Davidson 63805-80A			2.73	69	2.42	61
	2.92	74	4.53	115	P551763	FULL FLOW		KOHLER 1205001, CUB CADET	8	0.55	2.73	69	2.43	62
	2.91	74	3.31	84	P502016	FULL FLOW	99% @ 50	TOYOTA 90915-03002, 90915-20001						
	3.00	76	3.46	88	P502107	FULL FLOW	50% @ 20	ECHLIN OF18			2.80	71	2.50	64
	3.00	76	3.40	86	P550335	FULL FLOW	50% @ 20	MOPAR L335, CHYRSLER, CLARK, INTERCEPTOR MARINE	7-10	0.50 -0.70	2.75	70	2.37	60
	2.99	76	4.72	120	P554770	FULL FLOW	50% @ 20	JOHN DEERE AM34770	26-30	1.80-2.10	2.75	70	2.37	60
	3.00	76	3.42	87	P551251	FULL FLOW		OPEL 2866477	8-11	.6080				
	3.00	76	4.74	120	P550400	FULL FLOW	99% @ 40	FORD E1FZ6731A, MOTORCRAFT FL400	7-10	0.50 -0.70	2.75	70	2.37	60
	3.00	76	5.53	140	P554408*	FULL FLOW	99% @ 48	PERKINS 2654408, MF	8-11	0.60-0.80	2.83	72	2.44	62
13/16-16	2.92	74	4.83	123	P550598	FULL FLOW	50% @ 25	GM 25010324			2.73	69	2.43	62
	2.96	75	4.45	113	P550505	FULL FLOW	99% @ 40	GM LIGHT TRUCK, AC PF59, PH59			2.77	70	2.36	60
	2.99	76	3.41	87	P551307	FULL FLOW	99% @ 40	GM 6439857,25010325			2.84	72	2.47	63
M18 x 1.5	3.00	76	3.40	86	P550047	FULL FLOW	99% @ 45	AMC, GMC 25010792	7-9	0.50-0.60	2.76	70	2.39	61
	3.00	76	5.09	129	P550051	FULL FLOW	99% @ 45	GMC 25010908			2.76	70	2.39	61
M20 x 1.5	2.96	75	3.40	86	P552849	FULL FLOW	99% @ 36	FORD, MAZDA	11-17	0.80-1.00	2.70	69	2.33	59
	3.00	76	2.52	64	P502010	FULL FLOW		MITSUBISHI MD322508			2.48	63	2.03	52
	3.00	76	3.26	83	P550794	FULL FLOW		GM 2007 LIGHT TRUCK						
						80 mm	/ 3.1	5″ Dia. Family						
3/4-16	3.15	80	3.15	80	P502020	FULL FLOW	50% @ 20	тоуота			2.48	63	2.20	56
	3.15	80	2.95	75	P502022	FULL FLOW	50% @ 20	ATLAS COPCO, BMW, DAIHATSU, SUZUKI	11-17	0.80-1.00	2.48	63	2.03	52
	3.15	80	2.72	69	P502069	FULL FLOW	50% @ 20	NISSAN 1520801B10			2.46	62	2.00	51
	3.23	82	3.19	81	P552454	FULL FLOW		Allis Chalmers 2100723; Massey Ferguson 3283341-M1			2.49	63	2.01	51
	3.24	82	4.40	112	P550715	FULL FLOW	99% @ 40	KUBOTA 15426-32430	16-19	1.00-1.30	2.58	66	2.26	57
	3.24	82	3.90	99	P550711	FULL FLOW	99% @ 45	NISSAN 15208-H8911			2.26	57		



# Lube Filtration Spin-on Filters by Dimension



	Don ILTRATIO	alc on so	SO	n.s				Lu Spin-on Fil		Filtr by Din			(		LUB
	OE	)	l er	ngth		Б	Efficiency			ef Valve	GSKT	0.0	GSK <sup>*</sup>	TID	H
Thread	IN	MM	IN	ММ	Item No	Part Description	@ Micron	Primary Application	Se PSI	etting Bar	IN	мм	IN	мм	LUBE FILTRATION
M20 x 1.5	3.12	79	3.87	98	P555522	FULL FLOW	99% @ 50	THERMOKING 11.5522, J.DEERE, YANMAR	11-17	0.80-1.00	2.45	62	2.15	55	A
	3.15	80	2.52	64	P502009	FULL FLOW	50% @ 20	MITSUBISHI MD136466	11-17	0.80-1.00	2.48	63	2.03	52	2
	3.15	80	3.15	80	P502049	FULL FLOW	50% @ 20	HONDA 15400-PR3-004			2.49	63	2.00	51	
	3.16	80	5.64	143	P502056	FULL FLOW	50% @ 20	MAZDA 145623802,145623802A ,RF0323802			2.50	64	2.28	58	
	3.15	80	3.94	100	P502051	FULL FLOW		HONDA 15400-PH1-014, 15400-PK1-003	11-17	0.80-1.00	2.48	63	1.81	46	
	3.15	80	3.15	80	P550776	FULL FLOW		KUBOTA 7000015241	10-15		2.48	63			
	3.15	80	3.98	101	P550405	FULL FLOW	99% @ 40	HINO 23304-78020			2.48	63	1.81	46	
	3.18	81	3.39	86	P550162	FULL FLOW	99% @ 39	ISUZU, HONDA	11-17	0.80-1.00	2.50	64	2.11	54	
M22 x 1.5	3.15	80	3.94	100	P550389	FULL FLOW	50% @ 25	ISUZU 8941145840	8-11	0.60-0.80	2.48	63	1.99	51	
	3.15	80	3.17	81	P550600	FULL FLOW		HONDA 15400PL2004, 005, 305			2.94	75	2.43	62	
						85 mm	/ 2.6	8"Dia. Family							
3/4-16	3.31	84	4.92	125	P550078	FULL FLOW	50% @ 20	TOYOTA 15601-33010			2.47	63	2.25	57	
	3.31	84	3.93	100	P550227	FULL FLOW	99% @ 45	SUBARU, PINTO, DATSUN			2.47	63	2.25	57	
2 3/4-5	3.33	85	4.84	123	P552451	BYPASS		Wisconsin RV40							
M20 x 1.5	3.28	83	2.78	71	P550726	FULL FLOW	99% @ 40	KUBOTA 15841-32430, 15841-32431	11-15	0.80-1.00	2.52	64	2.26	57	
	3.43	87	3.50	89	P502076	FULL FLOW	50% @ 20	PEUGEOT 110951			3.33	85	2.81	71	
						93 mm	/ 3.5	4" Dia. Family							
1-12	3.66	93	5.08	129	P502068	COMBINATION		NISSAN 1520840L00, 1520820N00			2.87	73	2.00	51	
	3.66	93	5.35	136	P552819	FULL FLOW	50% @ 20	DEUTZ, CLARK, HYSTER	18-23	1.30-1.60	2.81	71	2.42	61	
	3.66	93	5.35	136	P555680	FULL FLOW	50% @ 20	CAT 9N-5680	18-23	1.30-1.60	2.81	71	2.42	61	
	3.66	93	6.85	174	P553712	FULL FLOW	50% @ 20	CARRIER, ATLS COPCO, THERMOKING 11.3712			2.81	71	2.42	61	
	3.66	93	6.85	174	P557207	FULL FLOW	50% @ 20	IHC 427207C2	7-10	0.50 -0.70	2.81	71	2.42	61	
	3.66	93	6.85	174	P555616	FULL FLOW	99% @ 40	IHC 675616C91, CASE			2.81	71	2.42	61	
	3.67	93	6.88	175	P551297	FULL FLOW	99% @ 45	KOMATSU/KOMATSU DRESSER 6002115213	18-21	1.30-1.50	2.85	72	2.47	63	
	3.66	93	7.87	200	P553771	FULL FLOW	50% @ 20	DEUTZ 1174421,, CASE IH	35	2.41	2.81	71	2.42	61	
	3.67	93	8.00	203	P551262	FULL FLOW		NAVISTAR 1808896C1			2.85	72	2.47	63	
	3.70	94	3.75	95	P550710	FULL FLOW	99% @ 40	KOMATSU 600-211-6140	34-37	2.40-2.60	2.85	72	2.45	62	
	3.69	94	6.99	178	P552411	FULL FLOW		CASE 528250R1			2.73	69	2.42	61	
	3.70	94	8.30	211	P550562	FULL FLOW		LIEBHERR 5700043			2.83	72	2.48	63	
	3.73	95	4.22	107	P550719	FULL FLOW	99% @ 40	IHC 3136046R93	20-24	1.40-1.70	2.78	71	2.43	62	
	3.74	95	5.47	139	P559418	FULL FLOW	50% @ 20	DEUTZ 1174418	36	2.48	2.81	71	2.42	61	
	3.75	95	6.99	178	P550362	FULL FLOW	99% @ 40	DEUTZ 1174419	30	2.07	2.00	71	2.40	C1	
	3.74	95	8.31	211	P550317	FULL FLOW	99% @ 40	RENAULT RVI 5000670671	34-37	2.40-2.60	2.80	71	2.40	61	
1.10	3.81	97	6.78	172	P558250	FULL FLOW	99% @ 40	IHC 528250R91,	11-17	0.80-1.00	2.81	71	2.42	61	
1-16	3.66	93	5.35	136	P558616	FULL FLOW	50% @ 20	CUMMINS 3903224, 3908616			2.81	71	2.42	61	
	3.66	93	5.35	136	ELF7345	FULL FLOW	99% @ 15	CUMMINS 4B 3.9 SERIES LUBE			2.81	71	2.42	61	
	3.66	93	6.85	174	P558615	FULL FLOW	50% @ 20	CUMMINS 3932217, 3908615			2.81	71	2.42	61	
	3.67	93	6.87	174	P551265	FULL FLOW	000/ @ 15	DAEWOO 65055105009			2.83	72	2.46	62	
7/0 1/1	3.66	1	6.85	174	ELF7349	FULL FLOW	99% @ 15	CATERDILLAR OM 9755	17 10	1 20 1 20	2.81	71	2.42	-	
7/8-14	3.67	93	3.75	95	P551287	FULL FLOW	50% @ 25	CATERPILLAR 9M-8755	17-19	1.20-1.30	2.85	72	2.45	62	
3/4-16	3.67	93	2.22	56	P551784	FULL FLOW		LISTER PETTER 75110620			2.75	70	2.43	62	
	3.66	93	3.30	84	P551042	FULL FLOW	000/ @ 40	BOBCAT 6678233	10	70	2.83	72	2.44	62	
	3.66	93	3.39	86	P550939	FULL FLOW	99% @ 40	KUBOTA 1732132430	10	.70	2.83	72	2.46	62	
	3.66	93	3.57 4.21	91	P550572 P552518	FULL FLOW FULL FLOW	50% @ 21 99% @ 40	CUMMINS C6002112110  DODGE 6CYL-225,V8-318, CHYRYS, FORD & OTHERS	7-10	1.10 0.50 -0.70	2.83	72	2.46	63	
	3.67	93	5.32	135	P169071	FULL FLOW	99% @ 22	HIGH EFFICIENCY VERSION OF P550008	8-11	0.60-0.80	2.85	72	2.47	63	
	0.07	_ 55	0.02	100	00071	I OLL I LOVV	1 00 /0 @ 22	A TOTAL EL TIOLENOT VEHOLON OF 1 300000	1 2 11	0.00 0.00	2.00	L ''	L.7/	00	



# Lube Filtration Spin-on Filters by Dimension



No.		OD		Ler	ngth		Part	Efficiency			ef Valve	GSKT	O.D.	GSKT I.D.	
	Thread	IN	мм	IN	ММ	Item No			Primary Application		~	IN	ММ	IN	ММ
											1				
	3/4-16		1												$\vdash$
			-				_		<u> </u>	-					
			1				+	50% @ 20	·	18-23	1.30-1.60				
			1				1								
			-						<u> </u>						$\vdash$
Page			-												$\vdash$
															$\vdash$
			+							_					$\vdash$
			1				+			1	-				
			1				1				-				
			-									<u> </u>			$\vdash$
		3.66	97	3.58	91	P550882	FULL FLOW	99% @ 40	ATLAS COPCO 10300882, FORD, MACK		0.80-1.20	2.82	72	2.42	61
58-B4         38-B4         38-B4         43-B4         P550154         BPMASS         98% 0.45         IHC S0808R81         C         C         28-B4         C         24-B4         C         22-B4         C         22-B4         C         C         22-B4         C         C         22-B4         C         <		3.81	97	3.72	95	P550095	FULL FLOW	99% @ 36	FORD, ONAN	8-11	0.60-0.80	2.82	72	2.42	61
		3.82	97	3.98	101	P551201	FULL FLOW	50% @ 10	ZETTELMEYER 2138220	36	2.48	2.80	71	2.40	61
	5/8-18	3.73	95	4.31	109	P550154	BYPASS	99% @ 45	IHC 538836R1			2.83	72	2.46	62
		3.81	97	5.22	133	P550050	BYPASS	99% @ 45	CAT, AMC, MF, ALLIS 74512207			2.82	72	2.42	61
		3.81	97	5.68	144	P550194	FULL FLOW		WISCONSIN RV38	12-15	0.80-1.00				
11/2-16   3.70   94   5.51   140   P561352   PILL ROW   99% @ 48   JOHN DEFIR RESST\$4   C   2.00   71   2.01   51   2.01   3.01   3.00   3.01   3.0		3.81	97	7.91	201	P553404	BYPASS	99% @ 45	CARRIER TRANSICOLD 30.00304.00			2.82	72	2.42	61
1	3/4-20	3.69	94	5.43	138	P552363	BYPASS	50% @ 21	Thermo King 116228			2.83	72	2.46	63
	1 1/2-16	3.70	94	5.51	140	P551352	FULL FLOW	99% @ 48	JOHN DEERE RE59754			3.76	96	3.22	82
Same	1 1/8-16	3.66	93	6.81	173	P551348	FULL FLOW	50% @ 16	MITSUBISHI C45702411 , WP110			2.80	71	2.01	51
19   19   19   19   19   19   19   19		3.66	93	6.85	174	P550428	FULL FLOW	50% @ 20	CUMMINS "98" B SERIES			2.84	72	2.44	62
		3.81	97	5.22	133	P555570	FULL FLOW	99% @ 45	CAT 8N-9586, 9N-5570			2.81	71	2.42	61
	13/16-16	3.66	93	3.79	96	P552463	FULL FLOW		Quicksilver 14957			3.44	87	3.10	79
		3.66	93	4.34	110	P550551	BYPASS		WISCONSIN RV51			3.44	87	3.10	79
Substitution   Subs		3.66	93	4.34	110	P550599	FULL FLOW		GM 6437462			2.83	72	2.46	63
Signature		3.66	93	7.87	200	P550832	FULL FLOW	50% @ 20	GMC 6439034			3.38	86	3.04	77
		3.69	94	5.20	132	P551764	FULL FLOW		GM 6438868			3.44	87	3.10	79
Section   Sect		3.69	94	5.36	136	P550518	FULL FLOW	99% @ 20	AC PF2232 2001 SILVERADO V8 400 6.6L F.I.	11-17	0.80-1.00	3.48	88	3.10	79
Section   Sect		3.73	95	5.37	136	P166564	FULL FLOW	99% @ 22	GM CAR & TRUCK			3.45	88	3.00	76
Sali		3.77	96	3.08	78	P550507	FULL FLOW	99% @ 22	GM LIGHT TRUCK, AC PF454, PH454			3.57	91	3.16	80
Name		3.78	96	5.14	131	P550964	FULL FLOW	99% @ 35	GM LIGHT TRUCK			3.38	86	3.04	77
Simple   S		3.81	97	4.22	107	P550025	FULL FLOW	99% @ 40	GMC 6CYL. & V8 GAS			3.38	86	3.04	77
Same and color		3.81	97	5.12	130	P550035	FULL FLOW	50% @ 20	GM, ACPF35			3.38	86	3.04	77
2 3/4-4   3.54   90   4.86   123   P558717   BYPASS   50% @ 10   Oliver 100126ASA; White 1LA5507   3.05   77   2.68   68   77   2.68   68   78   78   78   78   78   78		3.81	97	5.22	133	P550024	FULL FLOW	99% @ 40	ALLIS CHALMERS, CASE, IHC			2.82	72	2.42	61
3.79   96   6.02   153   P552404   BYPASS   50%@10   Oliver 100126ASA; White 1LA5507     3.05   77   2.68   68     3.79   96   8.13   206   P552464   FULL FLOW     Oliver 250046, 100125ASA; Waukesha 119390A, K5507     3.05   77   2.68   68     M18 x 1.5   3.70   94   3.72   95   P550242   BYPASS   50%@25   MITSUBISHI MED14838   8-11   0.60-0.80   2.46   62   2.20   56     M20 x 1.5   3.52   89   3.23   82   P502092   FULL FLOW   50%@20   PROTON     2.44   62   1.98   50     3.54   90   3.93   100   P502039   FULL FLOW   50%@20   ISUZU 8944309830     3.43   87   3.01   76     3.66   93   3.95   100   P550933   FULL FLOW   50%@19   ISUZU 89421-7272-0     3.42   87   3.01   76     3.66   93   3.39   86   P55035   FULL FLOW   50%@5   MAZDA SL5014V61     3.43   87   2.08   53     3.67   93   3.16   80   P551306   FULL FLOW     HONDA, ISUZU, MAZDA   13.50   0.93   3.59   91       3.67   93   3.14   80   P552381   FULL FLOW     HONDA 15400-634-003     3.44   87   3.10   79		3.81	97	5.53	140	P550020	FULL FLOW	99% @ 40	JOHN DEERE AR58956, T19044	18-23	1.30-1.60	2.81	71	2.42	61
3.79   96   8.13   206   P552464   FULL FLOW   Solve 25   MITSUBISHI MEDI4838   8-11   0.60-0.80   2.46   62   2.20   56	2 3/4-4	3.54	90	4.86	123	P558717			Case A36136, Hyster 38714, MF 835652M91						
M18 x 1.5         3.70         94         3.72         95         P550242         BYPASS         50%@25         MITSUBISHI ME014838         8-11         0.60-0.80         2.46         62         2.20         56           M20 x 1.5         3.52         89         3.23         82         P502092         FULL FLOW         50%@20         PROTON		3.79	96	6.02	153	P552404	BYPASS	50% @ 10	Oliver 100126ASA; White 1LA5507			3.05	77	2.68	68
M20 x 1.5   3.52   89   3.23   82   P502092   FULL FLOW   50% @ 20   PROTON		3.79	96	8.13	206	P552464	FULL FLOW					3.05	77	2.68	68
3.54 90 3.93 100 P502039 FULL FLOW 50% @ 20 ISUZU 8944309830 3.43 87 3.01 76 3.66 93 3.95 100 P550933 FULL FLOW 50% @ 19 ISUZU 8-9421-7272-0 3.42 87 3.01 76 3.64 92 4.92 125 P550412 BYPASS 50% @ 5 MAZDA SL5014V61 3.43 87 2.08 53 3.66 93 3.39 86 P550935 FULL FLOW CHRYSLER 8-10 0.60-0.70 2.63 67 3.67 93 3.16 80 P551306 FULL FLOW HONDA, ISUZU, MAZDA 13.50 0.93 3.59 91 3.67 93 3.14 80 P552381 FULL FLOW HONDA 15400-634-003 3.44 87 3.10 79	M18 x 1.5	3.70	94	3.72	95	P550242	BYPASS	50% @ 25	MITSUBISHI ME014838	8-11	0.60-0.80	2.46	62	2.20	56
3.66 93 3.95 100 P550933 FULL FLOW 50% @ 19 ISUZU 8-9421-7272-0 3.42 87 3.01 76 3.64 92 4.92 125 P550412 BYPASS 50% @ 5 MAZDA SL5014V61 3.43 87 2.08 53 3.66 93 3.39 86 P550935 FULL FLOW CHRYSLER 8-10 0.60-0.70 2.63 67 3.67 93 3.16 80 P551306 FULL FLOW HONDA, ISUZU, MAZDA 13.50 0.93 3.59 91 3.67 93 3.14 80 P552381 FULL FLOW HONDA 15400-634-003 3.44 87 3.10 79	M20 x 1.5	3.52	89	3.23	82	P502092	FULL FLOW	50% @ 20	PROTON			2.44	62	1.98	50
3.64 92 4.92 125 <b>P550412</b> BYPASS 50% © 5 MAZDA SL5014V61 3.43 87 2.08 53 3.66 93 3.39 86 <b>P550935</b> FULL FLOW CHRYSLER 8-10 0.60-0.70 2.63 67 3.67 93 3.16 80 <b>P551306</b> FULL FLOW HONDA, ISUZU, MAZDA 13.50 0.93 3.59 91 3.67 93 3.14 80 <b>P552381</b> FULL FLOW HONDA 15400-634-003 3.44 87 3.10 79		3.54	90	3.93	100	P502039	FULL FLOW	50% @ 20	ISUZU 8944309830			3.43	87	3.01	76
3.66     93     3.39     86     P550935     FULL FLOW     CHRYSLER     8-10     0.60-0.70     2.63     67       3.67     93     3.16     80     P551306     FULL FLOW     HONDA, ISUZU, MAZDA     13.50     0.93     3.59     91       3.67     93     3.14     80     P552381     FULL FLOW     HONDA 15400-634-003     3.44     87     3.10     79		3.66	93	3.95	100	P550933	FULL FLOW	50% @ 19	ISUZU 8-9421-7272-0			3.42	87	3.01	76
3.67         93         3.16         80         P551306         FULL FLOW         HONDA, ISUZU, MAZDA         13.50         0.93         3.59         91           3.67         93         3.14         80         P552381         FULL FLOW         HONDA 15400-634-003         3.44         87         3.10         79		3.64	92	4.92	125	P550412	BYPASS	50% @ 5	MAZDA SL5014V61			3.43	87	2.08	53
3.67 93 3.14 80 <b>P552381</b> FULL FLOW HONDA 15400-634-003 3.44 87 3.10 79		3.66	93	3.39	86	P550935	FULL FLOW		CHRYSLER	8-10	0.60-0.70	2.63	67		
		3.67	93	3.16	80	P551306	FULL FLOW		HONDA, ISUZU, MAZDA	13.50	0.93	3.59	91		
3.66 93 5.35 136 <b>P550934</b> FULL FLOW 99% @ 40 FORD E3TZ6731C 8-11 0.60-0.80 2.82 72 2.42 61		3.67	93	3.14	80	P552381	FULL FLOW		HONDA 15400-634-003			3.44	87	3.10	79
1 1 1 1 1 1 1 1 1 1 1 1 1 1 1 1 1 1 1 1		3.66	93	5.35	136	P550934	FULL FLOW	99% @ 40	FORD E3TZ6731C	8-11	0.60-0.80	2.82	72	2.42	61



# Lube Filtration Spin-on Filters by Dimension



FI	On	alc on so	LUTIO	<b>∩</b> ₃ NS				Spin-on Filt		Filtr by Din				$\bigcirc$
Thread	OD IN	) MM	Len IN	igth MM	Item No	Part Description	Efficiency @ Micron	Primary Application		ef Valve etting Bar	GSKT IN	О.D. мм	GSK1	П.D. мм
M22 x 1.5	3.54	90	3.18	81	P502048	FULL FLOW	50% @ 20	HONDA 15400-PA6-305			2.52	64	2.27	58
	3.64	92	5.47	139	P502072	FULL FLOW	50% @ 20	MOTORCRAFT			2.75	70		
	3.67	93	3.58	91	P550965	FULL FLOW	50% @ 20	FORD LIGHT TRUCK	15	1.03	2.81	71	2.42	61
	3.67	93	5.42	138	P550166	FULL FLOW	99% @ 45	ONAN 122-0550	17-22	1.20-1.50	2.83	72	2.46	62
	3.78	96	3.78	96	P550357	FULL FLOW		FORD 844F6716AA	10-15	0.70-1.00	3.54	90	3.03	77
	3.82	97	5.51	140	P553315	FULL FLOW		FORD 785F-6714-AA3A			2.82	72	2.45	62
M24 x 1.5	3.66	93	5.35	136	P550758	FULL FLOW	99% @ 40	JOHN DEERE RE519626, RE518977	24	1.70	2.83	72	2.44	62
	3.75	95	6.88	175	P550975	FULL FLOW		VALMET 836136342	34-37	2.40-2.60				
M26 x 1.5	3.54	90	4.92	125	P502043	COMBINATION	50% @ 20	ISUZU 8943604271	0.07	2.10 2.00	3.44	87	3.00	76
1VIZO X 1.0	3.58	91	4.92	125	P502058	COMBINATION	50% @ 20	DAIHATSU, ISUZU, MAZDA			3.43	87	3.00	76
	3.66	93	6.92	176	P557382	COMBINATION	99% @ 25	THERMO KING 117382.			2.81	71	2.42	61
M27 x 2	3.85	98	6.89	175	P550520	FULL FLOW	33 /0 😅 23	DAF 1399494			2.83	72	2.42	62
M92 x 2.5-6H	3.66	93	5.94	151	P550779	FULL FLOW	99% @ 40	JOHN DEERE RE504836			2.00	1 1 2	2.74	02
						100 mn	n / 3.9	94″Dia. Family						
1-12	3.96	101	4.92	125	P502060	FULL FLOW	50% @ 20	MAZDA TFY014302	11-17	0.80-1.00	3.92	100	3.48	88
1-12	3.96	101	4.92	125	P550411	FULL FLOW	30 /0 @ 20	MAZDA 111014302	11-17	0.80-1.00	3.92	100	3.48	88
	3.98	101	5.85	149	P505956	FULL FLOW		HINO	11-17	0.00-1.00	3.32	100	3.40	00
	4.02	102	5.65	150	P550409	FULL FLOW	50% @ 16	MAZDA SL0223802			3.92	100	3.46	88
		<u> </u>	5.91		P502080								3.46	
	4.02	102		150	_	FULL FLOW	50% @ 20	MITSUBISHI 32B4000100	17	1.20	3.91	99		88
M04 1 F	4.00	102	5.92	150	P550422	FULL FLOW	F00/ @ F	HITACHI 4183853, ISUZU 8943212191	17	-	3.92	100	3.48	88
M24 x 1.5	3.93	100	3.30	84	P502017	COMBINATION	50% @ 5	TOYOTA 90915-03003, 90915-30001	11-17	0.80-1.00	3.15	80	0.47	
M26 x 1.5	4.02	102	4.92	125	P502061	COMBINATION	F00/ @ 40	MAZDA VSY114302	40.40	0.00.4.00	3.35	85	2.17	55
	4.02	102	5.31	135	P551343	BYPASS	50% @ 16	MITSUBISHI MD069782	12-16	0.80-1.00	2.87	73	1.77	45
	4.02	102	6.02	153	P550406	FULL FLOW	50% @ 16	HINO 156071480	11-17	0.80-1.00	2.87	73	2.20	56
						108 mn	n / 4.2	25"Dia. Family			1			
1-12	4.21	107	3.96	101	P502085	FULL FLOW	50% @ 20	MITSUBISHI 32A4000100	18-24	1.30-1.70	3.90	99	3.46	88
	4.25	108	5.14	131	P502032	COMBINATION	50% @ 20	ISUZU 8941432050			2.90	74	2.15	55
	4.23	107	5.79	147	P559126	FULL FLOW	99% @ 40	FORD E7HZ6731A (BRAZIALIAN CAB FORWARD)	18-23	1.30-1.60	2.82	72	2.42	61
	4.25	108	6.61	168	P553871	FULL FLOW	50% @ 20	THERMOKING 11.3871			2.82	72	2.42	61
	4.27	108	8.00	203	P550319	FULL FLOW	99% @ 25	IHC 1811953C1 FOR DT/DTA360 & 466 DIESEL ENG			2.82	72	2.42	61
	4.27	108	9.09	231	P550393	FULL FLOW	99% @ 40	MERCEDES TRUCK 0031841701			2.82	72	2.44	62
	4.25	108	9.13	232	P551604	FULL FLOW	50% @ 14	FIAT 71909137, IVECO 01901604	18-20	1.30-1.40	2.81	71	2.46	62
1-16	4.28	109	5.78	147	P550152	FULL FLOW	99% @ 40	FIAT ALLIS, A.CHALMERS 4023548-3			2.83	72	2.45	62
	4.28	109	7.33	186	P552474	FULL FLOW		Allis Chalmers 4037047			2.83	72	2.46	63
7/8-16	4.27	108	8.06	205	P550714	FULL FLOW	99% @ 40	WHITE 30-3068145	18-25	1.30-1.70	2.82	72		
	4.23	108	7.95	202	P559130	FULL FLOW	99% @ 40	CaseIH A62423			2.83	72	2.44	62
3/4-16	4.24	108	6.59	167	P551267	FULL FLOW	99% @ 30	NISSAN 15201Z9008			2.82	72	2.46	62
	4.26	108	7.25	184	P551603	FULL FLOW	99% @ 23	FIAT 71909101, IVECO 01901603, HESSTON	30	2.07	2.83	72	2.44	62
	4.28	109	3.77	96	P550580	FULL FLOW	99% @ 45	FORD, MASSEY FERGUSON, MPLS MOLINE	8-11	0.60-0.80	2.81	71	2.42	61
	4.40	112	5.70	145	P550226	FULL FLOW	50% @ 4	IVECO 1902047	20-23	1.30-1.80	2.83	72	2.44	62
3/4-20	4.28	109	7.89	200	P553746	BYPASS	99% @ 12	THERMO KING 11.3746			2.83	72	2.45	62
1 1/2-12	4.25	108	10.42	265	P502081	FULL FLOW	50% @ 16	MITSUBISHI 3754001101			4.02	102	3.42	87
1-1/2-16	4.23	107	5.79	147	P559127	FULL FLOW	99% @ 40	FORD E3TZ6731A, IHC 6.9L 1804442C1			3.89	99	3.55	90
	4.27	108	8.02	204	P550371	FULL FLOW	99% @ 25	NAVISTAR 1822731C1, 1814562C1 Ford F4TZ-6731-A			3.89	99	3.55	90





Thursday	OI	)	Len	gth	Itano No.	Part	Efficiency	Duiss am a A multipation		ef Valve etting	GSKT	O.D.	GSK <sup>*</sup>	T I.D.
Thread	IN	MM	IN	ММ	Item No	Description	@ Micron	Primary Application	PSI	Bar	IN	ММ	IN	ММ
1 1/8-16	4.23	107	10.31	262	ELF2504	FULL FLOW	99% @ 15	EXTENDED SERVICE MACK, VOLVO ENGINES			3.89	99	3.54	90
	4.26	108	6.57	167	P550086	FULL FLOW	50% @ 20	KOMATSU 6136-51-5120	11-17	0.80-1.00	3.89	99	3.55	90
	4.24	108	6.56	167	P550708	FULL FLOW	99% @ 45	KOMATSU 6134-51-5120	27	1.86	3.94	100	3.58	91
	4.24	108	6.73	171	P551266	FULL FLOW		NISSAN FL201Z9010			4.01	102	3.60	91
	4.24	108	7.02	178	P551263	FULL FLOW		VOLVO 8477416			3.94	100	3.56	90
	4.25	108	10.24	260	P550519	FULL FLOW		M&H W11102/20						<u> </u>
	4.25	108	10.31	262	P554004	FULL FLOW	50% @ 20	CATERPILLAR 1R-0658, 2P-4004			3.89	99	3.55	90
	4.24	108	10.32	262	P553191	FULL FLOW	50% @ 9	MACK 485-GB-3191, RENAULT, VOLVO & ON HWY TRUCKS			3.89	99	3.55	90
	4.25	108	10.31	262	ELF7483	FULL FLOW	99% @ 15	MACK/VOLVO ENGINES			3.88	99	3.55	90
	4.25	108	10.31	262	ELF7739	FULL FLOW	99% @ 15	CAT ENGINES			3.88	99	3.55	90
	4.25	108	10.32	262	P551807	FULL FLOW	99% @ 21	CATERPILLAR 1R1807, MACK 485GB3236			3.89	99	3.55	90
	4.23	107	5.79	147	P559128	FULL FLOW	99% @ 40	CAT 9N-6007			3.94	100	3.55	90
	4.33	110	6.38	162	P550420	FULL FLOW	50% @ 20	HITACHI 4296675			4.13	105	3.74	95
	4.33	110	6.73	171	P502088	FULL FLOW	50% @ 16	NISSAN 15201Z9000, 15201Z9002, 15201Z9003			3.90	99	3.46	88
	4.33	110	10.08	256	P551102	FULL FLOW	50% @ 20	DEUTZ 1174420	30-42	2.10-2.80	4.02	102	3.62	92
	4.33	110	10.20	260	P550490	FULL FLOW		SCANIA 1117285			4.09	104	3.66	93
	4.45	113	6.73	171	P502083	FULL FLOW	99% @ 48	MITSUBISHI 3743802400			2.93	74	2.54	65
1 3/8-16	4.29	109	10.36	263	P550425	BYPASS	99% @ 35	VOLVO 4775565			3.99	101	3.63	92
M20 x 1.5	4.13	105	3.15	80	P550383	FULL FLOW		ISUZU 8941145850			3.92	100	3.52	89
	4.20	107	4.98	126	P550067	FULL FLOW	50% @ 16	MITSUBISHI ME014833, ME004099			3.90	99	3.46	88
	4.24	108	5.62	143	P551264	FULL FLOW		KOMATSU/KOMATSU DRESSER Z14020F105	20	1.38	3.94	100	3.56	90
	4.33	110	6.38	162	P551257	FULL FLOW	99% @ 5	ISUZU X13201012			4.13	105	3.74	95
M24 x 1.5	4.13	105	4.81	122	P550597	COMBINATION		TOYOTA 9091503006, 9091530002			3.15	80	2.80	71
M26 x 1.5	4.21	107	5.90	150	P502008	COMBINATION	50% @ 20	MITSUBISHI ME013307, ME013343	11-17	0.80-1.00	2.87	73	2.19	56
M30 x 1.5	4.25	108	5.51	140	P550707	FULL FLOW	99% @ 48	TOYOTA 15601-68010	18-21	1.30-1.50	3.37	86	2.95	75
	4.23	107	6.61	168	P559129	FULL FLOW	99% @ 30	ROLLS ROYCE CV2473	18-21	1.30-1.50	4.05	103	3.42	87
M30 x 2	4.25	108	5.62	143	P502222	FULL FLOW	50% @ 16	FIAT 74741272			2.83	72	2.44	62
	4.27	108	9.00	229	P550712	FULL FLOW	99% @ 35	FIAT ALLIS 74744707	18-21	1.30-1.50	3.96	101	3.59	91
	4.29	109	9.06	230	P550342	FULL FLOW	50% @ 12	IVECO 1902102	36	2.48	4.06	103	3.62	92
	4.45	113	8.92	227	P550639	FULL FLOW	50% @ 14							
M32 x 1.5	4.25	108	8.77	223	P502093*	COMBINATION	50% @ 20	CATERPILLAR 517950	25-31	1.80-2.20	4.02	102	3.62	92
						118 mm	n / 4.6	5″ Dia. Family						
1 1/2-12	4.65	118	6.22	158	ELF7947	FULL FLOW	99% @ 15	DETROIT DIESEL ENGINES			4.31	109	3.84	98
	4.65	118	8.09	205	P550596	FULL FLOW	99% @ 25	HITACHI 4448336	20	1.40	4.33	110	3.85	98
	4.65	118	10.24	260	P551670	FULL FLOW	50% @ 14	CUMMINS 3313279, DET DIESEL ENG			4.32	110	3.85	98
	4.65	118	10.24	260	ELF7670	FULL FLOW	99% @ 15	CUMMINS AND DETROIT DIESEL ENGINES			4.31	109	3.84	98
	4.65	118	10.24	260	P167670	FULL FLOW	99% @ 15	MERCEDES 23518524			4.31	109	3.84	98
	4.67	119	6.28	159	P550947	FULL FLOW	50% @ 14	GMC 25011106, Detroit Diesel Engines			4.32	110	3.85	98
	4.67	119	7.85	199	P551381	FULL FLOW	50% @ 20	HINO 15607-1381			4.32	110	3.85	98
	4.67	119	8.94	227	P550671	FULL FLOW	50% @ 14	CUMMINS			4.32	110	3.85	98
	4.86	123	5.87	149	P550973	COMBINATION	50% @ 20	ISUZU 8970492820, FULL FLOW BYPASS COMBO			4.32	110	3.85	98
	4.88	124	4.72	120	P502042	COMBINATION	50% @ 16	ISUZU 8970967770, 2906548000, 97148270	11-17	0.80-1.00	4.59	116	3.86	98
	4.88	124	4.72	120	P502046	COMBINATION	50% @ 20	ISUZU 8970967770, 8943381811			4.59	116	3.86	98
1 1/2-16	4.65	118	7.83	199	P552050	FULL FLOW	99% @ 39	HINO 156072050			4.32	110	3.85	98
		118	11.73	298	ELF7405	FULL FLOW	99% @ 15	CAT ENGINES			4.32	110	3.85	98
	4.65													



# Lube Filtration Spin-on Filters by Dimension

11/8-16   4.50   114   8.50   270   P550073   FULL RLOW   50% 62 5   NISSAN 15206-20001	Thread	OI	) _	Len	gth	Item No	Part	Efficiency @	Primary Application		ef Valve etting	GSKT	O.D.	GSKT	ΓI.D.
Tage-16		IN	ММ	IN	MM		Description	Micron	. , , , , , , , , , , , , , , , , , , ,	PSI	Bar	IN	MM	IN	ММ
Tage-16		1	1	1	1	1		1			1				
A65   118   10.24   260   P550777   SYPASS   50% © 14   CUMMINS 30442, 331268		-	+	-								+			
15/6-12	1 3/8-16	<u> </u>	118									-	<u> </u>		
## 4.65   118   10.24   280   ELF3988   FULL FLOW   99% 915   DETROIT DISSELSERIES 80 DENINES   4.31   109   3.84   98   ## 4.65   118   10.24   280   P\$52100   FULL FLOW   99% 915   DETROIT DISSELSERIES 80 DENINES   4.31   109   3.84   98   ## 21/4-12   4.65   118   11.70   297   P\$53900   COMBINATION   99% 92   CLIMMINS SINGRIES   4.68   119   4.00   102   ## 4.65   118   11.75   298   ELF7300   COMBINATION   99% 91   DET DISSELSERIES 80 DENINES   4.68   119   4.00   102   ## 4.65   118   11.75   298   ELF7300   COMBINATION   99% 92   CLIMMINS SINGRIES   5.17   4.68   119   4.00   102   ## 4.65   118   11.75   298   ELF7300   COMBINATION   99% 92   DET DISSELSERIES 80 DENINES   5.5   1.74   4.68   119   4.00   102   ## 4.65   118   11.70   297   P\$50005   COMBINATION   99% 92   2.		4.65	118	10.24	260	P550777	BYPASS	50% @ 14	CUMMINS 330432, 3313289			4.32	110	3.85	98
A66   118   10.24   280   P552100   FULL FLOW   99% 03 0   DET. DESEL 50 & 00 SERIES ENGINES,   2516460   4.62   110   3.85   99	1 5/8-12	4.65	118	10.24	260	ELF2500	FULL FLOW	99% @ 15				4.33	110	3.87	98
2   1/4-12		4.65	118	10.24	260	ELF3998	FULL FLOW	99% @ 15	DETROIT DIESEL SERIES 60 ENGINES			4.31	109	3.84	98
A.65   118   11.70   297   P553000   COMBINATION   99% @ 22   CLIMMINS ENGINES		4.65	118	10.24	260	P552100	FULL FLOW	99% @ 30	· ·			4.32	110	3.85	98
M65 x 1	2 1/4-12	4.65	118	8.94	227	P553548	COMBINATION	99% @ 15	CASE IH J919562			4.68	119	4.00	102
M52 x 1.5		4.65	118	11.70	297	P553000	COMBINATION	99% @ 22	CUMMINS ENGINES			4.68	119	4.00	102
M90 x 2.0    4.79		4.65	118	11.75	298	ELF7300	COMBINATION	99% @ 15	CUMMINS ENGINES	75	5.17	4.68	119	4.00	102
M95 x 2	M52 x 1.5	4.66	118	11.70	297	P550595	COMBINATION	99% @ 22	JOHN DEERE VENTURI COMBO			4.68	119	4.01	102
M95 x 2.5	M90 x 2.0	4.79	122	11.85	301	P550775	FULL FLOW	50% @ 7	CUMMINS QSK ENGINES						
A 66	M95 x 2.0	4.65	118	13.67	347	P550656	COMBINATION	99% @ 30	IH DT466 2004 ON			4.68	119	4.00	102
SIGNATURE 600	M95 x 2.5	4.65	118	11.70	297	ELF7900	FULL FLOW	99% @ 15	CUMMINS SIGNATURE & ISM ENGINES			4.68	119	4.00	102
11/2-12   5.06   129   6.72   171   P558329   FULL FLOW   50% @ 25   JOHN DEERE AR98329   5.05   128   4.71   120		4.66	118	11.70	297	P559000	COMBINATION	99% @ 22				4.68	119	4.00	102
11/2-12   5.06   129   6.72   171   P558329   FULL FLOW   50% @ 25   JOHN DEERE AR98329		4.67	119	11.70	297	ELF2501	FULL FLOW	99% @ 15	· · · · · · · · · · · · · · · · · · ·			4.64	118	3.97	101
11/2-12   5.06   129   6.72   171   P558329   FULL FLOW   50% @ 25   JOHN DEERE AR98329							136 mn	n / 5.3	86" Dia. Family						
5.32   135   9.61   244   P550788   FULL FLOW   99% @ 21   CATERPILLAR C13 ENGINES   4.31   109   3.92   100	1 1/2-12	5.06	129	6.72	171	P558329	1	T							
5.33   135   12.13   308   P551402   FULL FLOW   50% @ 14   DD 2000 SERIES AND MARINE VERSION 4000   31-38   2.20-2.70   4.31   109   3.92   100	1 1/2-16	5.00	127	6.85	174	P553634	FULL FLOW	50% @ 20	MICH FP, JOHN DEERE AR43634			5.05	128	4.71	120
SERIES   S		5.32	135	9.61	244	P550788	FULL FLOW	99% @ 21	CATERPILLAR C13 ENGINES			4.31	109	3.92	99
5.32         135         12.13         308         P551808         FULL FLOW         99% @ 21         CATERPILLAR 1R1808         4.31         109         3.92         100           5.33         135         12.13         308         P554005         FULL FLOW         99% @ 39         CAT 1R-0716, 2P-4005, STGR, SULLAIR         4.31         109         3.92         100           5.35         136         9.68         246         P554206         FULL FLOW         99% @ 40         IHC 684206C1         4.29         109         3.89         99           5.55         141         12.20         310         P550341         FULL FLOW         50% @ 25         DAF 267714         32-40         2.20-2.80         4.37         111         3.94         100           1 1/8-16         5.56         141         6.00         152         P550157         FULL FLOW         FORD EDNN6714AA         4.37         111         3.97         101           13/16-16         5.44         138         5.44         138         P550188         FULL FLOW         99% @ 45         CUMMINS 170200         8-10         0.60-0.70         4.21         107         3.86         98           5.32         135         12.13         308 </td <td></td> <td>5.33</td> <td>135</td> <td>12.13</td> <td>308</td> <td>P551402</td> <td>FULL FLOW</td> <td>50% @ 14</td> <td></td> <td>31-38</td> <td>2.20-2.70</td> <td>4.31</td> <td>109</td> <td>3.92</td> <td>100</td>		5.33	135	12.13	308	P551402	FULL FLOW	50% @ 14		31-38	2.20-2.70	4.31	109	3.92	100
5.33         135         12.13         308         P554005         FULL FLOW         99% @ 39         CAT 1R-0716, 2P-4005, STGR, SULLAIR         4.31         109         3.92         100           5.35         136         9.68         246         P554206         FULL FLOW         99% @ 40         IHC 684206C1         4.29         109         3.89         99           5.55         141         12.20         310         P550341         FULL FLOW         50% @ 25         DAF 267714         32-40         2.20-2.80         4.37         111         3.94         100           1 1/8-16         5.56         141         6.00         152         P550157         FULL FLOW         FORD EDNN6714AA         4.37         111         3.97         101           13/16-16         5.44         138         5.44         138         P550188         FULL FLOW         99% @ 45         CUMMINS 170200         8-10         0.60-0.70		5.33	135	12.13	308	ELF2502	FULL FLOW	99% @ 15	EXTENDED SERVICE CATERPILLAR ENGINES			4.33	110	3.93	100
5.35         136         9.68         246         P554206         FULL FLOW         99% @ 40         IHC 684206C1         4.29         109         3.89         99           5.55         141         12.20         310         P550341         FULL FLOW         50% @ 25         DAF 267714         32-40         2.20-2.80         4.37         111         3.94         100           1 1/8-16         5.56         141         6.00         152         P550157         FULL FLOW         FORD EDNN6714AA         4.37         111         3.97         101           13/16-16         5.44         138         5.44         138         P550188         FULL FLOW         99% @ 45         CUMMINS 170200         8-10         0.60-0.70		5.32	135	12.13	308	P551808	FULL FLOW	99% @ 21	CATERPILLAR 1R1808			4.31	109	3.92	100
5.55 141 12.20 310 P550341 FULL FLOW 50% @ 25 DAF 267714 32-40 2.20-2.80 4.37 111 3.94 100  1 1/8-16 5.56 141 6.00 152 P550157 FULL FLOW FORD EDNN6714AA 4.37 111 3.97 101  13/16-16 5.44 138 5.44 138 P550188 FULL FLOW 99% @ 45 CUMMINS 170200 8-10 0.60-0.70  M36 x 1.5 5.12 130 8.66 220 P552562 COMBINATION 99% @ 45 MITSUBISHI ME074013 4.21 107 3.86 98  5.33 135 12.13 308 ELF7367 FULL FLOW 99% @ 21 DETROIT DIESEL 5241840301 31-38 2.14-2.62 4.31 109 3.92 100  5.32 136 12.10 307 P550367 FULL FLOW 50% @ 14 NAVISTAR 1819452C1 26-30 1.80-2.10 4.35 110 3.95 100  M42 x 2 5.51 140 11.89 302 P550452 FULL FLOW DAF 1310901, FLEETGUARD LF3737 & LF3773 36 2.48 4.37 111 3.97 101  M45 x 1.5 5.33 135 12.13 308 P551400 FULL FLOW 50% @ 14 DETROIT DIESEL 4000 SERIES ENGINE 4.31 109 3.92 100		5.33	135	12.13	308	P554005	FULL FLOW	99% @ 39	CAT 1R-0716, 2P-4005, STGR, SULLAIR			4.31	109	3.92	100
1 1/8-16         5.56         141         6.00         152         P550157         FULL FLOW         FORD EDNN6714AA         4.37         111         3.97         101           13/16-16         5.44         138         5.44         138         P550188         FULL FLOW         99% @ 45         CUMMINS 170200         8-10         0.60-0.70		5.35	136	9.68	246	P554206	FULL FLOW	99% @ 40	IHC 684206C1			4.29	109	3.89	99
13/16-16         5.44         138         5.44         138         P550188         FULL FLOW         99% @ 45         CUMMINS 170200         8-10         0.60-0.70         4.21         107         3.86         98           M36 x 1.5         5.12         130         8.66         220         P552562         COMBINATION         99% @ 45         MITSUBISHI ME074013         4.21         107         3.86         98           5.33         135         12.13         308         ELF7367         FULL FLOW         NAVISTAR 1819452C1         4.29         109         3.89         99           5.33         135         12.10         308         P550512         FULL FLOW         99% @ 21         DETROIT DIESEL 5241840301         31-38         2.14-2.62         4.31         109         3.92         100           5.32         136         12.10         307         P550367         FULL FLOW         50% @ 14         NAVISTAR 1819452C1         26-30         1.80-2.10         4.35         110         3.95         100           M42 x 2         5.51         140         11.89         302         P550452         FULL FLOW         DAF 1310901, FLEETGUARD LF3737 & LF3773         36         2.48         4.31         109         3.92		5.55	141	12.20	310	P550341	FULL FLOW	50% @ 25	DAF 267714	32-40	2.20-2.80	4.37	111	3.94	100
M36 x 1.5	1 1/8-16	5.56	141	6.00	152	P550157	FULL FLOW		FORD EDNN6714AA			4.37	111	3.97	101
M36 x 1.5	13/16-16	5.44	138	5.44	138	P550188	FULL FLOW	99% @ 45	CUMMINS 170200	8-10	0.60-0.70				
5.33       135       12.13       308       ELF7367       FULL FLOW       NAVISTAR 1819452C1       4.29       109       3.89       99         5.33       135       12.10       308       P550512       FULL FLOW       99% @ 21       DETROIT DIESEL 5241840301       31-38       2.14-2.62       4.31       109       3.92       100         5.32       136       12.10       307       P550367       FULL FLOW       50% @ 14       NAVISTAR 1819452C1       26-30       1.80-2.10       4.35       110       3.95       100         M42 x 2       5.51       140       11.89       302       P550452       FULL FLOW       DAF 1310901, FLEETGUARD LF3737 & LF3773       36       2.48       4.37       111       3.97       101         M45 x 1.5       5.33       135       12.13       308       P551400       FULL FLOW       50% @ 14       DETROIT DIESEL 4000 SERIES ENGINE       4.31       109       3.92       100		5.12	130	8.66	220			99% @ 45				4.21	107	3.86	98
5.33       135       12.10       308       P550512       FULL FLOW       99% @ 21       DETROIT DIESEL 5241840301       31-38       2.14-2.62       4.31       109       3.92       100         5.32       136       12.10       307       P550367       FULL FLOW       50% @ 14       NAVISTAR 1819452C1       26-30       1.80-2.10       4.35       110       3.95       100         M42 x 2       5.51       140       11.89       302       P550452       FULL FLOW       DAF 1310901, FLEETGUARD LF3737 & LF3773       36       2.48       4.37       111       3.97       101         M45 x 1.5       5.33       135       12.13       308       P551400       FULL FLOW       50% @ 14       DETROIT DIESEL 4000 SERIES ENGINE       4.31       109       3.92       100		5.33	135	12.13	308		FULL FLOW		NAVISTAR 1819452C1			4.29	109	3.89	99
5.32       136       12.10       307       P550367       FULL FLOW       50% @ 14       NAVISTAR 1819452C1       26-30       1.80-2.10       4.35       110       3.95       100         M42 x 2       5.51       140       11.89       302       P550452       FULL FLOW       DAF 1310901, FLEETGUARD LF3737 & LF3773       36       2.48       4.37       111       3.97       101         M45 x 1.5       5.33       135       12.13       308       P551400       FULL FLOW       50% @ 14       DETROIT DIESEL 4000 SERIES ENGINE       4.31       109       3.92       100			+					99% @ 21		31-38	2.14-2.62		109	3.92	100
M42 x 2       5.51       140       11.89       302       P550452       FULL FLOW       DAF 1310901, FLEETGUARD LF3737 & LF3773       36       2.48       4.37       111       3.97       101         M45 x 1.5       5.33       135       12.13       308       P551400       FULL FLOW       50% @ 14       DETROIT DIESEL 4000 SERIES ENGINE       4.31       109       3.92       100			+	-				_				+	-		-
M45 x 1.5 5.33 135 12.13 308 <b>P551400</b> FULL FLOW 50% @ 14 DETROIT DIESEL 4000 SERIES ENGINE 4.31 109 3.92 100	M42 x 2		+	-			-		DAF 1310901, FLEETGUARD LF3737 & LF3773			1			101
	M45 x 1.5	1	135	12.13	308	P551400	FULL FLOW	50% @ 14	DETROIT DIESEL 4000 SERIES ENGINE			4.31	109	3.92	100
	M60 x 3	5.48	139	6.62	168	P550356	COMBINATION		FORD 826F6714	10-15	0.70-1.00				





## **Cartridge Lube Filters**

	Dia.	Inner		Len	~	Item No	Part Description	Efficiency @	Primary Application
IN	MM	IN	MM	IN	MM				
.97	50	0.46	12	1.48	38	P552421	CARTRIDGE FULL FLOW		Honda 15410-KF0-315, 15412-KF0-000
2.00	51	0.81	21	2.12	54	P555400	CARTRIDGE FULL FLOW		LISTER, PETTER
2.09	53	0.77	20	3.86	98	P552361	CARTRIDGE FULL FLOW		GMC 25177917
2.30	58	0.44	11	4.63	118	P551294	CARTRIDGE FULL FLOW		CASE IH 376373R91
2.36	60	0.63	16	3.94	100	P550744	CARTRIDGE		Mercedes-Benz A0002690321
2.35	60	0.70	18	3.90	99	P550396	CARTRIDGE FULL FLOW	50% @ 25	Mercedes 001844901, 00184425
.44	62	0.86	21	6.20	157	P550521	CARTRIDGE FULL FLOW		MERCEDES 1041800109
.48	63	1.08	27	3.53	90	P552419	CARTRIDGE FULL FLOW		Ford D0HZ-3C602-B; International 507809-C91
.50	64	1.22	31	4.53	115	P550564	CARTRIDGE FULL FLOW		MERCEDES 6111800009
.50	64	1.22	31	5.91	150	P550633	CARTRIDGE		Volvo 1521527 / M&H HU721
59	66	1.22	31	4.52	115	P550798	CARTRIDGE	99% @ 39	MERCEDES 0001802609
.97	68	1.38	35	3.50	89	P552441	CARTRIDGE FULL FLOW		GMC 24460713; Saturn 22685727
75	70	1.31	33	3.33	85	P551291	CARTRIDGE FULL FLOW		LEYLAND 134311
.75	70	1.31	33	6.00	152	P550183	CARTRIDGE FULL FLOW	99% @ 36	FORD E1ADKN18662A
79	71	1.22	31	3.74	95	P550797	CARTRIDGE	99% @ 38	MERCEDES 6421800009
83	72	0.83	21	4.47	114	P550184	CARTRIDGE FULL FLOW	50% @ 20	FORD A730X6731TA
.85	72	1.30	33	5.39	137	P502193	CARTRIDGE FULL FLOW	50% @ 20	ISUZU
.85	72	1.30	33	5.39	137	P550052	CARTRIDGE FULL FLOW		MASSEY FERGUSON 101811M91, 1881840M1, 894976M9
87	73	0.93	24	4.02	102	P505978	CARTRIDGE		NISSAN 15208-2W200
90	74	1.12	28	5.53	140	P552382	CARTRIDGE FULL FLOW		INTERNATIONAL 406669-R1 406705-R91
97	75	1.07	27	5.64	143	P551296	CARTRIDGE FULL FLOW	99% @ 30	CASE IH A40902
98	76	0.78	20	4.07	103	P551279	CARTRIDGE FULL FLOW		CHRYSLER 1634447
.03	77	1.02	26	8.19	208	P550429	CARTRIDGE FULL FLOW	99% @ 45	CATERPILLAR 9T-9054
.11	79	0.75	19	9.37	238	P550311	CARTRIDGE FULL FLOW	50% @ 10	LEYLAND 602426
.09	79	1.03	26	1.56	40	P552402	CARTRIDGE FULL FLOW		Case A22279; International 133205-R91
.11	79	1.38	35	9.04	230	P550165	CARTRIDGE FULL FLOW		CAT, LINK BELT 9F6742, LEROI
11	79	1.56	40	5.35	136	P502203	CARTRIDGE FULL FLOW	50% @ 20	NISSAN 1520876225
12	79	1.83	46	9.00	229	P550816	CARTRIDGE FULL FLOW	50% @ 20	CAT 4J-0816
22	82	1.50	38	7.89	200	P550451	CARTRIDGE		M.A.N. 51055040096
26	83	0.48	12	7.58	193	P550181	CARTRIDGE	99% @ 20	IHC 376375R91
27	83	0.83	21	5.16	131	P550767	CARTRIDGE FULL FLOW		MERCEDES OM SERIES ENGINES
27	83	0.83	21	7.60	193	P550764	CARTRIDGE FULL FLOW		MERCEDES, M.A.N., CLAAS
.27	83	0.94	24	5.12	130	P550354	CARTRIDGE FULL FLOW		MERCEDES 3661840225
.24	83	1.41	36	6.65	169	P550563	CARTRIDGE FULL FLOW		MERCEDES 6061840125
.27	83	1.49	38	6.36	161	P552422	CARTRIDGE FULL FLOW		BMW 11421745390 11421745391
.27	83	1.59	40	5.80	147	P550768	CARTRIDGE FULL FLOW	99% @ 40	MERCEDES 0001801609
.27	83	2.00	51	8.24	209	P550761	CARTRIDGE FULL FLOW	50% @ 15	MERCEDES 0001801709
.26	83	2.20	56	7.59	193	P550763	CARTRIDGE FULL FLOW		METAL FREE LUBE
27	83			5.39	137	P550766	CARTRIDGE FULL FLOW		MERCEDES, DEMAG, LIEBHERR, O&K, RVI, CLAAS
25	83			7.13	181	P550528	CARTRIDGE FULL FLOW	99% @ 25	FORD 3C3Z6731AA F SERIES PICKUP
.31	84	0.65	17	5.63	143	P550015	CARTRIDGE FULL FLOW	50% @ 16	ISUZU 9885111940
.31	84	0.75	19	4.21	107	P550220	CARTRIDGE FULL FLOW		SCANIA 1329876, 1381235
.30	84	0.93	24	7.50	190	P550315	CARTRIDGE FULL FLOW		MERCEDES 3661800009
.35	85	1.57	40	5.63	143	P502194	CARTRIDGE FULL FLOW	50% @ 16	ISUZU 13240085,
34	85	1.62	41	6.50	165	P555088	CARTRIDGE FULL FLOW	99% @ 38	JOHN DEERE AT15088T, PURO R14



# Lube Filtration Cartridge Filters by Dimension



Outer	Dia.	Innei	Dia.	Len	gth				
IN	ММ	IN	ММ	IN	ММ	Item No	Part Description	Efficiency @	Primary Application
3.37	86	1.13	29	4.25	108	P552465	CARTRIDGE		JOHN DEERE AH1081R
3.47	88	0.43	11	7.61	193	P552471	CARTRIDGE FULL FLOW		Mercedes-Benz 6171840025, 6171840125
3.52	89	0.69	18	4.16	106	P550179	CARTRIDGE	50% @ 10	CASE 08152AB
3.47	89	0.94	24	5.53	141	P550186	CARTRIDGE	99% @ 20	IHC 355009R91
3.50	89	1.34	34	3.78	96	P551285	CARTRIDGE FULL FLOW		PERKINS 101606
3.56	90	1.28	33	5.69	145	P550141	CARTRIDGE FULL FLOW	50% @ 20	JOY, GMC 5576054, 5574540
3.56	90	1.28	33	8.44	214	P550190	CARTRIDGE FULL FLOW	99% @ 36	GMC 6437562, AC PF166
3.54	90	1.92	49	4.09	104	P502202	CARTRIDGE FULL FLOW	50% @ 20	ISUZU 1878103720
3.58	91	0.47	12	6.42	163	P550361	CARTRIDGE COMBINATION		MERCEDES 6011800009
3.59	91	1.28	33	6.37	162	P552415	CARTRIDGE FULL FLOW		GMC 5573976
3.62	92	0.51	13	5.83	148	P550359	CARTRIDGE FULL FLOW		ROLLS ROYCE 0E12448
3.62	92	0.69	18	4.33	110	P502179	CARTRIDGE FULL FLOW	50% @ 20	MITSUBISHI 3134012030
3.62	92	0.69	18	6.30	160	P502180	CARTRIDGE FULL FLOW	50% @ 20	MITSUBISHI 3144012030
3.63	92	1.31	33	7.88	200	P552375	CARTRIDGE SOCK		Oliver 156149AS; Waukesha 493009; White 872946
3.75	95	1.04	26	5.94	151	P550092	CARTRIDGE FULL FLOW	99% @ 25	AC, CASE, CAT, CLARK, FTGD LF503
3.74	95	1.09	28	5.06	129	P552433	CARTRIDGE FULL FLOW		Massey Ferguson 535040-M1
3.74	95	1.91	49	7.05	179	P502225	CARTRIDGE FULL FLOW	50% @ 16	LEYLAND 11K243
3.78	96	1.10	28	5.96	151	P552458	CARTRIDGE FULL FLOW		Case D45378, G33058, A60524, A61234
3.78	96	1.10	28	6.09	155	P552455	CARTRIDGE FULL FLOW		Case D45378, G33058, A60524, A61234
3.82	97	1.35	34	4.41	112	P550185	CARTRIDGE FULL FLOW	50% @ 20	MASSEY FERGUSON 1852331M1
3.82	97	1.73	44	5.74	146	P550076	CARTRIDGE	0070 0 20	NISSAN 15274-99428
3.87	98	0.49	13	4.58	116	P550287	CARTRIDGE		MACK 57GC2187
3.87	98	0.64	16	4.58	116	P550286	CARTRIDGE FULL FLOW		MACK 57GC2134
3.84	98	7.00	178	4.50	110	P552206	CARTRIDGE		MACK ASET
3.91	99	0.57	15	4.37	111	P550203	CARTRIDGE FULL FLOW	99% @ 20	FIAT ALLIS, CASE, CLARK, MF, HYSTER,GALION
3.89	99	0.66	17	5.67	144	P550074	CARTRIDGE	0070 @ 20	NISSAN 15274-Z9029
3.93	100	0.87	22	4.81	122	P551475	CARTRIDGE FULL FLOW	99% @ 40	CASE A21475, ALLIS CHALMERS
3.94	100	1.56	40	7.19	183	P502206	CARTRIDGE FULL FLOW	50% @ 16	NISSAN 1527499128
3.94	100	1.73	44	7.13	184	P550077	CARTRIDGE FULL FLOW	50% @ 16	NISSAN 15274-90225
3.98	101	0.65	17	7.68	195	P550070	CARTRIDGE FULL FLOW	50% @ 25	MITSUBISHI ME034481
3.98	101	1.10	28	9.25	235	P550068	CARTRIDGE FULL FLOW	50% @ 25	MITSUBISHI ME021254
3.97	101	1.20	30	9.21	234	P502183	CARTRIDGE FULL FLOW	30 /0 @ 23	MITSUBISHI ME021073
3.98	101	1.22	31	7.64	194	P550069	CARTRIDGE FULL FLOW		MITSUBISHI ME034161
3.98	101	1.27	32	2.78	71	P551761	CARTRIDGE FULL FLOW		CASE 902125
3.98	101	1.41	36	9.25	235	P552362	CARTRIDGE FULL FLOW		Allis Chalmers 4348260, 4348261
3.98		1.63	41	9.29	236	P550484	CARTRIDGE FULL FLOW	50% @ 20	CAT 1R-0659, 4W-4840, KOMATSU 6610-53-5120
4.00	101	0.56	14	5.00	127	P550484 P550170	CARTRIDGE FULL FLOW  CARTRIDGE	50% @ 20	FRAM F4
4.00	102	0.56	14	5.00	127	P550170	CARTRIDGE		FRAM F21
	-							000/ @ 20	
4.02	102	0.55	14	8.00 4.67	203	P550117	CARTRIDGE CARTRIDGE	99% @ 20	CLARK EUCLID GMC 5572425 (MILITARY SEN.)  DELUXE WD30
	102		17	-	119	P551277			
4.02	102	1.76	45	9.92	252	P550629	CARTRIDGE	000/ @ 40	Scania 164 serie, scania marine engines DI series
4.06	103	1.62	41	5.50	140	P553335	CARTRIDGE FULL FLOW	99% @ 40	IHC, GALION, HOUGH, TOWMOTOR
4.06	103	5.80	146	F 07	1.4.4	P550793	CARTRIDGE	E00/ @ 40	MERCEDES A9061810086
4.09	104	0.59	15	5.67	144	P550062	CARTRIDGE FULL FLOW	50% @ 16	HITACHI 4507886
4.10	104	0.59	15	9.13	232	P550059	CARTRIDGE FULL FLOW	50% @ 16	HITACHI 4505384
4.09	104	1.26	32	6.69	170	P550080	CARTRIDGE FULL FLOW	50% @ 16	HINO 6071-2104-40
4.09	104	1.26	32	7.09	180	P550379	CARTRIDGE FULL FLOW	50% @ 25	HINO 156071560
4.09	104	1.92	49	6.30	160	P550010	CARTRIDGE FULL FLOW	50% @ 20	HINO 15607-1090



# Lube Filtration Cartridge Filters by Dimension



Outer	Dia.	Inner	Dia.	Len	gth				
IN	ММ	IN	ММ	IN	ММ	Item No	Part Description	Efficiency @	Primary Application
4.17	106	0.59	15	4.17	106	P550017	CARTRIDGE FULL FLOW	50% @ 25	ISUZU 9885132630
4.17	106	0.59	15	7.30	185	P550018	CARTRIDGE FULL FLOW	50% @ 16	ISUZU 9885132641
4.25	108	0.55	14	4.19	106	P550546	CARTRIDGE		KOHLER A270192, MF 830910M91
4.25	108	1.25	32	16.38	416	P552427	CARTRIDGE SOCK		Winslow W1645T
4.30	109	1.45	37	8.90	226	P550132	CARTRIDGE FULL FLOW	99% @ 30	DET. DIESEL ENG W/CARTRIDGE LUBE
4.29	109	7.44	189			P552231	CARTRIDGE		MACK E7
4.33	110	0.75	19	7.56	192	P550378	CARTRIDGE FULL FLOW	50% @ 25	MITSUBISHI ME034605
4.33	110	2.04	52	8.11	206	P502205	CARTRIDGE FULL FLOW	50% @ 16	NISSAN 1527499025
4.38	111	1.44	37	5.75	146	P550147	CARTRIDGE SOCK	99% @ 40	GMC 5574978
4.38	111	1.59	40	31.00	787	P550614	CARTRIDGE	95% @ 15	WAUKESHA 168660
4.37	111	3.62	92	9.56	243	P552469	CARTRIDGE FULL FLOW		John Deere AT45422
4.41	112	2.22	56	5.91	150	P550630	CARTRIDGE FULL FLOW		Daf 75CF, Daf 85CF, Daf 95 XF
4.44	113	2.67	68	8.66	220	P550661	CARTRIDGE		Daf 85CF and XF95
4.50	114	1.45	37	16.00	406	P552428	CARTRIDGE SOCK		Waukesha 167602B
4.47	114	1.75	44	9.06	230	P558462	CARTRIDGE FULL FLOW		IHC 268462R91, CUMMINS 104428
4.48	114	2.84	72	10.83	275	P502184	CARTRIDGE FULL FLOW	50% @ 16	MITSUBISHI 68937310012
4.53	115	1.23	31	9.00	229	P552418	CARTRIDGE FULL FLOW		International 262146-R91
4.53	115	2.24	57	7.68	195	P554925	CARTRIDGE FULL FLOW		M.A.N. 81.05504.0025
4.57	116	2.12	54	12.68	322	P550071	CARTRIDGE FULL FLOW	50% @ 25	MITSUBISHI ME064289
4.59	117	0.75	19	4.87	124	P551014	CARTRIDGE FULL FLOW		FORD C5TE6744A
4.59	117	2.25	57	7.00	178	P550174	CARTRIDGE FULL FLOW	99% @ 18	IHC 213445R91
4.64	118	1.78	45	11.77	299	P550453	CARTRIDGE		MERCEDES A5411840225
4.70	119	2.16	55	7.60	193	P558425	CARTRIDGE FULL FLOW		MERCEDES 4011840025
4.76	121	1.50	38	7.44	189	P550613	CARTRIDGE FULL FLOW	99% @ 48	CUMMINS 173174
4.76	121	2.20	56	5.67	144	P550765	CARTRIDGE FULL FLOW		M.A.N. 51.05504.0098
4.76	121	2.20	56	9.60	244	P550041	CARTRIDGE FULL FLOW	50% @ 20	MERCEDES BENZ 001 1843825, M.A.N.
4.76	121	2.24	57	9.76	248	P550769	CARTRIDGE FULL FLOW	99% @ 30	MERCEDES 0001802109
4.80	122	0.67	17	8.62	219	P502190	CARTRIDGE FULL FLOW	50% @ 5	HINO 15607-1351
4.81	122	0.66	17	8.86	225	P550058	CARTRIDGE		HINO 156071010
4.80	122	0.67	17	9.80	249	P502191	CARTRIDGE FULL FLOW	50% @ 5	HINO 156071341, 15607-1340
4.84	123	0.79	20	5.43	138	P502186	CARTRIDGE FULL FLOW	50% @ 20	TOYOTA
4.84	123	2.25	57	8.86	225	P553925	CARTRIDGE FULL FLOW	99% @ 36	MERCEDES BENZ 0011843925
5.06	127	0.07	2	12.13	305	P552377	CARTRIDGE FULL FLOW		NUGENT LUBE BAG REPLACEMENT CARTRIDGE
5.00	127	0.69	18	7.88	200	P551781	CARTRIDGE		WAUKESHA 73759B
5.00	127	0.77	19	8.22	209	P552462	CARTRIDGE FULL FLOW		Ford B8C-6731-A
5.00	127	1.50	38	9.62	244	P550516	CARTRIDGE FULL FLOW	50% @ 20	CUMMINS 158139
5.04	128	0.61	15	6.30	160	P550021	CARTRIDGE FULL FLOW	50% @ 25	NISSAN 15274-99329
5.04	128	0.79	20	7.91	201	P550380	CARTRIDGE FULL FLOW	50% @ 25	ISUZU 1878103141
5.04	128	2.22	56	9.10	231	P550087	CARTRIDGE FULL FLOW		KOMATSU 6610-50-5100
5.02	128	2.26	57	5.59	142	P550066	CARTRIDGE FULL FLOW	50% @ 20	MITSUBISHI 31240-53054
5.06	129	2.94	75	4.81	122	P552425	CARTRIDGE FULL FLOW		International 541275-R1, 547412-R91
5.06	129	2.94	75	9.00	229	P552380	CARTRIDGE FULL FLOW		INTERNATIONAL 623017-C1
5.07	129	3.34	85	9.00	229	P166481	CARTRIDGE FULL FLOW	99% @ 22	CAT 5S-0485
5.08	129	3.37	86	8.94	227	P550485	CARTRIDGE FULL FLOW	50% @ 14	CAT 1R-0721, 5S-0485, HYSTER 75669
5.12	130	0.59	15	9.17	233	P550034	CARTRIDGE FULL FLOW	50% @ 5	NISSAN 15274-99227
5.12	130	0.59	15	11.79	299	P550065	CARTRIDGE KIT	99% @ 48	MITSUBISHI ME064356
5.51	140	1.34	34	7.60	193	P502200	CARTRIDGE FULL FLOW	50% @ 20	ISUZU 1132401170
6.01	153	3.50	89	14.50	368	P551336	CARTRIDGE FULL FLOW	50% @ 25	FLEETLIFE FP614-40



# Lube Filtration Cartridge Filters by Dimension



Outer	Dia.	Inner	Dia.	Len	gth	Item No	Boot Describelos	F.(f	Discours Assalisation
IN	ММ	IN	MM	IN	ММ	item ivo	Part Description	Efficiency @	Primary Application
6.30	160	0.28	7	5.20	132	P551345	CARTRIDGE	50% @ 5	HITACHI 4231195
6.30	160	0.67	17	10.51	267	P550423	CARTRIDGE		HITACHI 4225367
6.50	165	1.47	37	29.38	746	P550636	CARTRIDGE	99% @ 35	P22 RR & MARINE
6.50	165	1.69	43	7.56	192	P551344	CARTRIDGE		HITACHI 4208241
6.50	165	6.50	165	13.00	330	P550381	CARTRIDGE		ISUZU 1878100501
6.50	165	11.02	280	11.02	280	P550382	CARTRIDGE		ISUZU 1878102390
6.50	165	11.02	280	12.95	329	P550384	CARTRIDGE	50% @ 5	ISUZU 1132400560
6.50	165	3/8-24		8.75	222	P552041	CARTRIDGE		ISUZU/GMC CAB FORWARD HOUSING
6.75	171	2.47	63	17.75	451	P552414	CARTRIDGE SOCK		WHITE 673374
7.42	188	2.63	67	10.00	254	P557500	CARTRIDGE FULL FLOW	50% @ 20	CAT 7N-7500
7.42	188	3.43	87	13.38	340	P554136	CARTRIDGE FULL FLOW	50% @ 20	CAT 1W-4136
7.64	194	4.65	118	6.71	170	P502223	CARTRIDGE FULL FLOW	50% @ 20	MANN H20211
7.72	196	0.86	22	10.06	256	P550500	CARTRIDGE	50% @ 5	500 SERIES BYPASS
7.72	196	0.86	22	15.06	383	P550750	CARTRIDGE	50% @ 5	750 SERIES CARTRIDGE BYPASS
7.72	196	0.86	22	15.06	383	P550751	CARTRIDGE	50% @ 5	750 SERIES PREMIUM BYPASS
7.87	200	0.86	22	10.03	255	P550493	CARTRIDGE		CUMMINS 106621



# Upgrade from a Competitive Filter to Donaldson Endurance™

Mfg. Part	Mfg. Name	Donaldson Part
638	Crosland	ELF3998
2036	Crosland	ELF7670
2069	Crosland	ELF7349
2120	Crosland	ELF7345
6857	AC	ELF7739
9309	Crosland	ELF7739
9334	Crosland	ELF7405
9350	Crosland	ELF7670
9361	Crosland	ELF7739
24088	Wix	ELF4088
51602	Wix	ELF7345
51604	Wix	ELF7349
51607	Wix	ELF7349
51669	Wix	ELF7670
51670	Wix	ELF7670
51722	Wix	ELF7405
51748	Wix	ELF7300
51788	Wix	ELF7739
51791 51792	Wix Wix	ELF7483 ELF7405
51792	Wix	ELF7403 ELF7367
51810	Wix	ELF7947
51811	Wix	ELF7670
51812	Wix	ELF7670
51848	Wix	ELF7405
51869	Wix	ELF7670
51870	Wix	ELF7670
51970	Wix	ELF7670
51971	Wix	ELF3998
57213	Wix	ELF7690
57500	Wix	ELF7300
57620	Wix	ELF7349
57745	Wix	ELF7900
57746	Wix	ELF7900
51602MP	Wix	ELF7345
51607MP	Wix	ELF7349
51748MP	Wix	ELF7300
51748XD	Wix	ELF7300
51791MP	Wix	ELF7483
51791XE	Wix	ELF7739
51792MP	Wix	ELF7405
51792XE	Wix	ELF7405
51799MP 51971MP	Wix Wix	ELF7367 ELF3998
B105	Baldwin	ELF7947
B404	Baldwin	ELF7947
B49	Baldwin	ELF7405
B495	Baldwin	ELF3998
B495MPG	Baldwin	ELF3998
B495SS	Baldwin	ELF3998
B7117	Baldwin	ELF7345
B76	Baldwin	ELF7483
B7600	Baldwin	ELF7739
B7600SS	Baldwin	ELF7739
B76B	Baldwin	ELF7483
B76HPG	Baldwin	ELF7739
B76MPG	Baldwin	ELF7739
B76SS	Baldwin	ELF7483
B95	Baldwin	ELF7670
B95B	Baldwin	ELF7670
B95HPG	Baldwin	ELF7670
B95MPG	Baldwin	ELF7670
B95SS	Baldwin	ELF7670
B96	Baldwin	ELF7670
B96B	Baldwin	ELF7670

B96HPG

B96MPG

Baldwin

Baldwin

ELF7670

ELF7670

LF9031

LF9039

Mfg. Part	Mfg. Name	Donaldson Part
B96SS	Baldwin	ELF7670
B99	Baldwin	ELF7405
B99B	Baldwin	ELF7405
B99HPG	Baldwin	ELF7405
B99MPG B99SS	Baldwin Baldwin	ELF7405 ELF7405
BD103	Baldwin	ELF7300
BD103SS	Baldwin	ELF7300
BD7153	Baldwin	ELF7900
BD7154	Baldwin	ELF7900
BD7309	Baldwin	ELF7300
BT339	Baldwin	ELF7349
BT340	Baldwin	ELF7739
BT427 BT523	Baldwin Baldwin	ELF7345 ELF7405
BT55610	Baldwin	ELF7739
BT7339	Baldwin	ELF7349
BW5200	Baldwin	ELF4088
HPH3335	Fram	ELF7405
HPH3612	Fram	ELF7670
HPH3690	Fram	ELF7947
HPH6349	Fram	ELF7300
HPH6349A	Fram	ELF7300
J8612670 LF16046	Fleetguard Fleetguard	ELF7670 ELF7690
LF16101	Fleetguard	ELF7483
LF3000	Fleetguard	ELF7300
LF3000(ML)	Fleetguard	ELF7300
LF3000TP	Fleetguard	ELF7300
LF3321	Fleetguard	ELF7483
LF3325	Fleetguard	ELF7670
LF3333	Fleetguard	ELF7670
LF3333SC LF3345	Fleetguard Fleetguard	ELF7947 ELF7345
LF3349	Fleetguard	ELF7349
LF3363	Fleetguard	ELF7670
LF3363SC	Fleetguard	ELF7947
LF3374	Fleetguard	ELF7405
LF3379	Fleetguard	ELF7739
LF3380	Fleetguard	ELF7670
LF3453	Fleetguard	ELF7670
LF3477 LF3541	Fleetguard Fleetguard	ELF7483 ELF7947
LF3552	Fleetguard	ELF7349
LF3553	Fleetguard	ELF7345
LF3566	Fleetguard	ELF7405
LF3620	Fleetguard	ELF3998
LF3639	Fleetguard	ELF7300
LF3671	Fleetguard	ELF3998
LF3675	Fleetguard	ELF7483
LF3677 LF3805	Fleetguard Fleetguard	ELF7300 ELF7345
LF3806	Fleetguard	ELF7349
LF3885	Fleetguard	ELF7349
LF3894	Fleetguard	ELF7349
LF3935	Fleetguard	ELF7349
LF3959	Fleetguard	ELF7349
LF667	Fleetguard	ELF7483
LF670	Fleetguard	ELF7670
LF691	Fleetguard	ELF7405
LF691A LF747	Fleetguard	ELF7405 ELF7670
LF/4/ LF9000	Fleetguard Fleetguard	ELF/6/0 ELF7900
LF9001	Fleetguard	ELF7900
LF9009	Fleetguard	ELF7300
LF9031	Fleetguard	FI F7900

Mfg. Part	Mfg. Name	Donaldson Part
LF9325	Fleetguard	ELF7670
LF9333	Fleetguard	ELF7670
LF9620	Fleetguard	ELF3998
LF9667	Fleetguard	ELF7483
LF9691	Fleetguard	ELF7405
LF9691A	Fleetguard	ELF7405
LF9747	Fleetguard	ELF7670
LFP2160	Luber-finer	ELF3998
LFP2160XL	Luber-finer	ELF3998
LFP2216	Luber-finer	ELF7483
LFP2535	Luber-finer	ELF7947
LFP3000	Luber-finer	ELF7300
LFP3000XL	Luber-finer	ELF7300
LFP3191	Luber-finer	ELF7483
LFP3191XL	Luber-finer	ELF7483
LFP3900	Luber-finer	ELF7345
LFP4005	Luber-finer	ELF7405
LFP4005HE	Luber-finer	ELF7405
LFP4005XL	Luber-finer	ELF7405
LFP670	Luber-finer	ELF7670
LFP670HE	Luber-finer	ELF7670
LFP670XL	Luber-finer	ELF7670
LFP680	Luber-finer	ELF7670
LFP780	Luber-finer	ELF7349
LFP780XL	Luber-finer	ELF7349
LFP8591	Luber-finer	ELF7483
LFP9001	Luber-finer	ELF7900
LFP9007	Luber-finer	ELF7900
LFP9008	Luber-finer	ELF7900
LFP911	Luber-finer	ELF7670
LFP911HE	Luber-finer	ELF7670
LFP911XL	Luber-finer	ELF7670
LFP947	Luber-finer	ELF7947
LFW6500	Luber-finer	ELF4088
LP5048	Luber-finer	ELF7690
LP8995	Luber-finer	ELF7690
NF2088	Penray	ELF4088
P7230	Baldwin	ELF7690
P8021	Fram	ELF7405
PH4005	Luber-finer	ELF7405
WF2131	Fleetguard	ELF4088
XLF5000	Fleetguard	ELF3998
XLF7000	Fleetguard	ELF7300



90 • Engine Liquid Filtration www.donaldson.com

Fleetguard

Fleetguard

ELF7900

ELF7300